

## 3.2mmx1.6mm SMD CHIP LED LAMP

Part Number: APT3216SYCK Super Bright Yellow

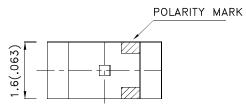
## **Features**

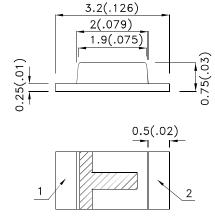
- 3.2mmx1.6mm SMT LED, 0.75mm thickness.
- Low power consumption.
- Wide viewing angle.
- Ideal for backlight and indicator.
- Various colors and lens types available.
- Package: 2000pcs / reel.
- Moisture sensitivity level : level 3.
- RoHS compliant.

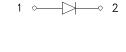
## Description

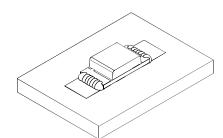
The Super Bright Yellow device is made with AlGaInP (on GaAs substrate) light emitting diode chip.

## **Package Dimensions**









- 1. All dimensions are in millimeters (inches).
- 2. Tolerance is  $\pm 0.2(0.008")$  unless otherwise noted.
- The specifications, characteristics and technical data described in the datasheet are subject to change without prior notice.
   The device has a single mounting surface. The device must be mounted according to the specifications.

SPEC NO: DSAA9311 **REV NO: V.11B DATE: DEC/18/2011** PAGE: 1 OF 5 CHECKED: Allen Liu APPROVED: WYNEC DRAWN: C.H.Han ERP: 1203001986

## **Selection Guide**

Part No.	Dice	Dice Lens Type Iv (mcd) [2] @ 20mA		,	Viewing Angle [1]
		2.	Min.	Тур.	201/2
APT3216SYCK	Super Bright Yellow (AlGaInP)	Water Clear	80	150	120°

### Notes:

- 1. 01/2 is the angle from optical centerline where the luminous intensity is 1/2 of the optical peak value.
  2. Luminous intensity/ luminous Flux: +/-15%.
- 3. Luminous intensity value is traceable to the CIE127-2007 compliant national standards.

## Electrical / Optical Characteristics at TA=25°C

Symbol	Parameter	Device	Тур.	Max.	Units	Test Conditions
λpeak	Peak Wavelength	Super Bright Yellow	590		nm	IF=20mA
λD [1]	Dominant Wavelength	Super Bright Yellow	590		nm	IF=20mA
Δλ1/2	Spectral Line Half-width	Super Bright Yellow	20		nm	IF=20mA
С	Capacitance	Super Bright Yellow	20		pF	VF=0V;f=1MHz
VF [2]	Forward Voltage	Super Bright Yellow	2	2.5	V	IF=20mA
lR	Reverse Current	Super Bright Yellow		10	uA	V <sub>R</sub> =5V

## Notes:

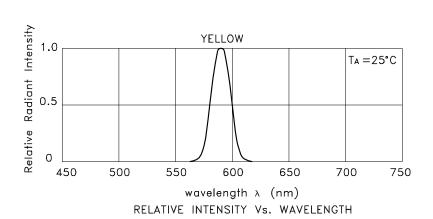
- 1.Wavelength: +/-1nm. 2. Forward Voltage: +/-0.1V.
- 3. Wavelength value is traceable to the CIE127-2007 compliant national standards.

## Absolute Maximum Ratings at TA=25°C

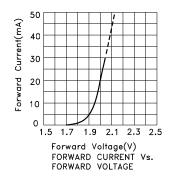
rameter Super Bright Yellow		Units	
Power dissipation	75	mW	
DC Forward Current	30	mA	
Peak Forward Current [1]	175	mA	
Reverse Voltage	5	V	
Operating Temperature	-40°C To +85°C		
Storage Temperature	-40°C To +85°C		

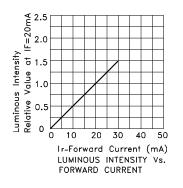
1. 1/10 Duty Cycle, 0.1ms Pulse Width.

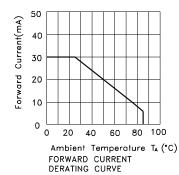
SPEC NO: DSAA9311 **REV NO: V.11B DATE: DEC/18/2011** PAGE: 2 OF 5 APPROVED: WYNEC **CHECKED: Allen Liu** DRAWN: C.H.Han ERP: 1203001986

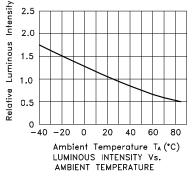


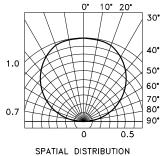
Super Bright Yellow APT3216SYCK











 SPEC NO: DSAA9311
 REV NO: V.11B
 DATE: DEC/18/2011
 PAGE: 3 OF 5

 APPROVED: WYNEC
 CHECKED: Allen Liu
 DRAWN: C.H.Han
 ERP: 1203001986

## APT3216SYCK

Reflow soldering is recommended and the soldering profile is shown below. Other soldering methods are not recommended as they might cause damage to the product.

Reflow Soldering Profile For Lead-free SMT Process.



- NOTES:

  1.We recommend the reflow temperature 245°C(+/-5°C). The maximum soldering temperature should be limited to 260°C.

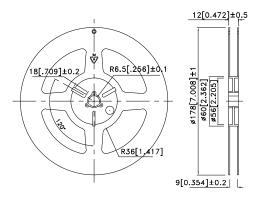
  2.Don't cause stress to the epoxy resin while it is exposed to high temperature.

  3.Number of reflow process shall be 2 times or less.

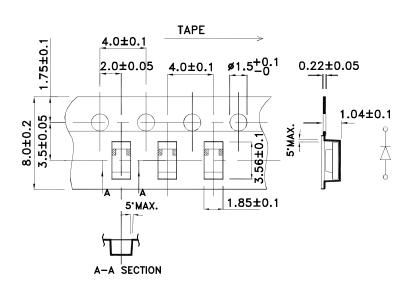
## **Recommended Soldering Pattern** (Units: mm; Tolerance: ± 0.1)

## 1.75 2.0 1.75

## **Reel Dimension**



**Tape Dimensions** (Units : mm)



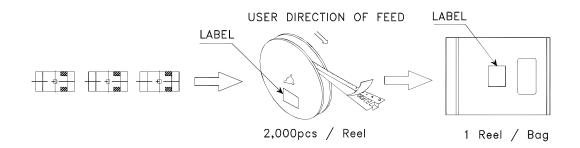
SPEC NO: DSAA9311 **APPROVED: WYNEC** 

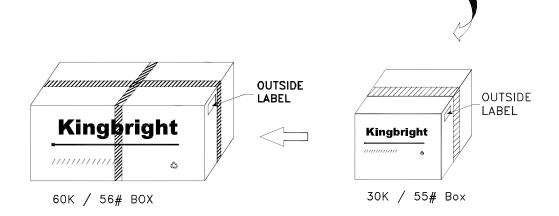
**REV NO: V.11B CHECKED: Allen Liu**  **DATE: DEC/18/2011** DRAWN: C.H.Han

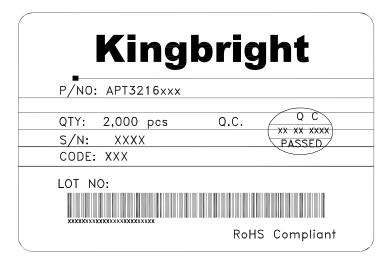
PAGE: 4 OF 5 ERP: 1203001986

## PACKING & LABEL SPECIFICATIONS

## APT3216SYCK







SPEC NO: DSAA9311 APPROVED: WYNEC REV NO: V.11B CHECKED: Allen Liu DATE: DEC/18/2011 DRAWN: C.H.Han PAGE: 5 OF 5 ERP: 1203001986