Photomicrosensor (Transmissive) EE-SX1320

Ultra-Compact Slot / SMD Type (Slot width: 2 mm)

- PCB surface mounting type.
- High resolution with a 0.3-mm-wide aperture.

Be sure to read Safety Precautions on page 3.

Ordering Information

Photomicrosensor

Appearance	Sensing method	Connecting method	Sensing distance	Aperture size (H × W) (mm)	Output type	Model
4 4 4	Transmissive (slot type)	SMT	2 mm (slot width)	Emitter 1.4 \times 1.4 Detector 1 \times 0.3	Phototransistor	EE-SX1320

Ratings, Characteristics and Exterior Specifications

	Item	Symbol	Rated value	Unit
Emit	ter			
	Forward current	lf	25 *1	mA
	Pulse forward current	IFP	100 *2	mA
	Reverse voltage	VR	5	V
Dete	ctor			
	Collector-Emitter voltage	Vceo	12	۷
	Emitter-Collector voltage	VECO	5	۷
	Collector current	lc	20	mA
	Collector dissipation	Pc	75 *1	mW
Operating temperature		Topr	-30 to +85 *1	°C
Storage temperature		Tstg	-40 to +90 *1	°C
Reflow soldering temperature		T _{sol}	255 *3	°C

Absolute Maximum Ratings (Ta = 25°C)

*1. Refer to the temperature rating chart if the ambient temperature exceeds 25°C.

*2. Duty ratio: 1%, Pulse width: 0.1 ms

***3.** Complete soldering within 10 seconds for reflow soldering.

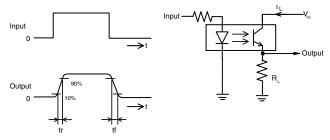
Exterior Specifications

Connecting method	Weight (g)	Material	
connecting method	weight (g)	Case	
SMT	0.1	PPS	

Electrical and Optical Characteristics (Ta = 25°C)

							` '
Item		Symbol	Value			Unit	Condition
		Symbol	MIN.	TYP.	MAX.	Unit	Condition
En	nitter						
	Forward voltage	VF		1.1	1.3	V	I⊧ = 5 mA
	Reverse current	IR			10	μA	V _R = 5 V
	Peak emission wavelength	λp		940		nm	l⊧ = 20 mA
De	tector						
	Light current	IL.	150		1500	μA	IF = 5 mA, VCE = 5 V
	Dark current	lo		10	100	nA	Vce = 10 V, 0 ℓx
	Collector-Emitter saturated voltage	V _{CE} (sat)		0.1	0.4	V	I⊧ = 20 mA, I∟ = 50 μA
	Peak spectral sensitivity wavelength	λP		900		nm	Vce = 5 V
Rising time		tr		19		μs	$\label{eq:Vcc} \begin{array}{l} Vcc = 5 \; V, \\ R_{L} = 100 \; \Omega, \\ I_{L} = 500 \; \mu A \end{array}$
Falling time		tf		26		μs	$\label{eq:Vcc} \begin{array}{l} Vcc = 5 \; V, \\ R_{L} = 100 \; \Omega, \\ I_{L} = 500 \; \mu A \end{array}$

Note: Refer to the following timing diagram for tr and tf.



Engineering Data (Reference value)

Fig 1. Forward Current vs. Collector Dissipation Temperature Rating

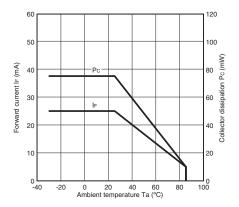


Fig 4. Light Current vs. Collector-Emitter Voltage Characteristics (Typical)

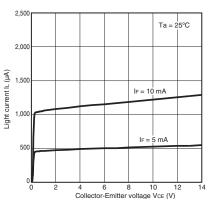


Fig 7. Response Time vs. Load Resistance Characteristics (Typical)

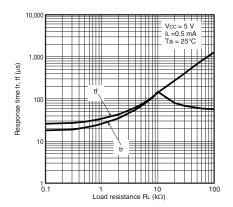


Fig 2. Forward Current vs. Forward Voltage Characteristics (Typical)

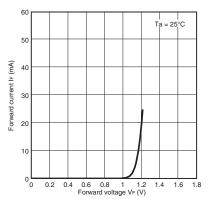


Fig 5. Relative Light Current vs. Ambient Temperature Characteristics (Typical)

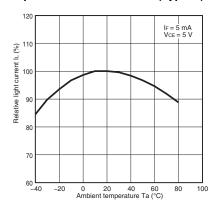


Fig 8. Sensing Position Characteristics (Typical)

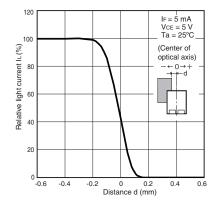


Fig 3. Light Current vs. Forward Current Characteristics (Typical)

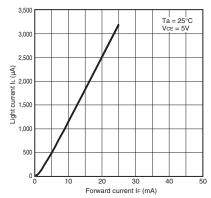


Fig 6. Dark Current vs. Ambient Temperature Characteristics (Typical)

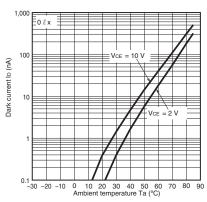
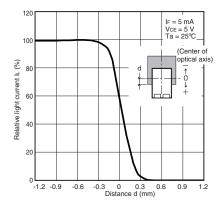


Fig 9. Sensing Position Characteristics (Typical)



2

(Unit: mm)

Safety Precautions

To ensure safe operation, be sure to read and follow the Instruction Manual provided with the Sensor.

This product is not designed or rated for ensuring safety of persons either directly or indirectly. Do not use it for such purposes.



Precautions for Safe Use

Do not use the product with a voltage or current that exceeds the rated range.

Applying a voltage or current that is higher than the rated range may result in explosion or fire.

Do not miswire such as the polarity of the power supply voltage.

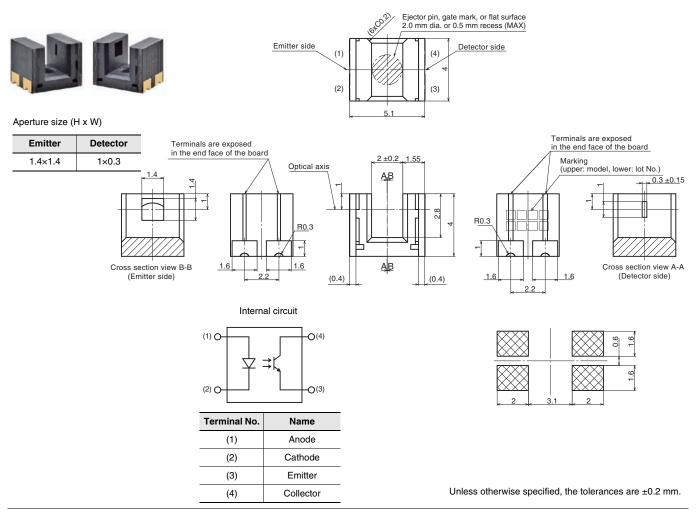
Otherwise the product may be damaged or it may burn.

This product does not resist water. Do not use the product in places where water or oil may be sprayed onto the product.

Dimensions and Internal Circuit

Photomicrosensor

EE-SX1320



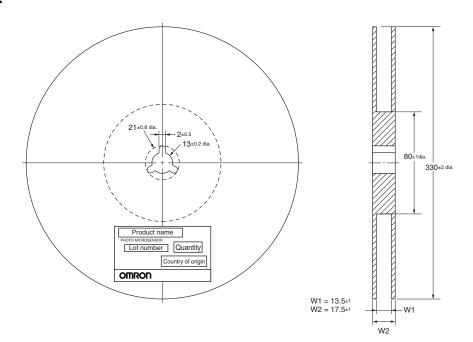
Precautions for Correct Use

Do not use the product in atmospheres or environments that exceed product ratings. This product is for surface mounting. Refer to Soldering Information, Storage and Baking for details.

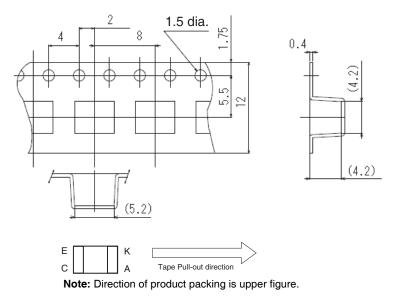
Dispose of this product as industrial waste.

Tape and Reel

Reel (Unit: mm) *



Tape (Unit: mm)



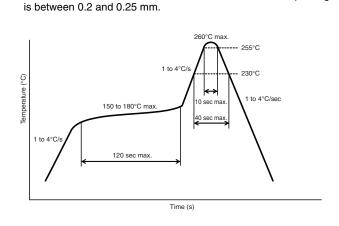
Tape quantity

2,000 pcs./reel 100 pcs./pack * * EE-SX1320-1 (100 pcs./pack) has no reel, only tape is attached.

Soldering Information

Reflow soldering: Temperature profile

- 1. The reflow soldering can be implemented in two times complying with the following diagram.
- All the temperatures in the product must be within the diagram. 2. The recommended thickness of the metal mask for screen printing



Storage

Storage conditions

To protect the product from the effects of humidity until the package is opened, dry-box storage is recommended. If this is not possible, store the product under the following conditions:

Temperature: 10 to 30 °C

Humidity: 60% RH max.

Baking

In case that it could not carry out the above treatment, it is able to mount by the following baking treatment. However baking treatment shall be limited only 1 time.

Recommended conditions:

60°C for 24 to 48 hours (reeled one) 100°C for 8 to 24 hours (loose one)

Manual soldering

The manual soldering should not be applied to the products, otherwise the housing may be deformed and/or the Au plating may be peeled off by heat.

Other notes

The use of infrared lamp causes the temperature at the resin to rise particularly too high.

All the temperatures in the product must be within the above diagram. Do not immerse the resin part into the solder. Even if within the above temperature diagram, there is a possibility that the gold wire in the products is broken in case that the deformation of PC board gives stress to the products.

Please confirm the conditions (including material and method of flux and cleaning) of the reflow soldering fully by actual solder reflow machine prior to the mass production use.

Treatment after open

- Reflow soldering must be done within 48 hours stored at the conditions of humidity 60% RH or less and temperature 10 to 30°C.
- If the product must be stored after it is unpacked, store it in a dry box or reseal it in a moisture-proof package with desiccant at a temperature of 10 to 30°C and a humidity of 60% RH or less. Even then, mount the product within one week.

Application examples provided in this document are for reference only. In actual applications, confirm equipment functions and safety before using the product.
Consult your OMRON representative before using the product under conditions which are not described in the manual or applying the product to nuclear control systems, railroad systems, aviation systems, vehicles, combustion systems, medical equipment, amusement machines, safety equipment, and other systems or equipment that may have a serious influence on lives and property if used improperly. Make sure that the ratings and performance characteristics of the product provide a margin of safety for the system or equipment, and be sure to provide the system or equipment with double safety mechanisms.

Note: Do not use this document to operate the Unit.

Mouser Electronics

Authorized Distributor

Click to View Pricing, Inventory, Delivery & Lifecycle Information:

Omron: EE-SX1320