
FOX CONNECTOR

Connectors for FPC and FFC



The FOX connector for FFC achieves high operability on the automobile assembly process.

In addition, locking structure is provided on the FFC side to improve reliability of the connector.

Features

Reliable locking structure

Locking structure is provided on the FFC side to prevent incomplete mating and improve FFC retention force greatly.

High resistance to scooping (kojiri)

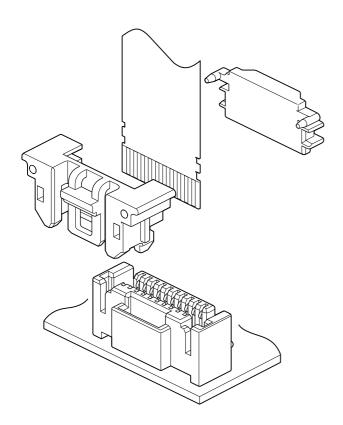
This connector has high resistance to scooping (kojiri) insertion and withdrawal as well as general connectors for automobile by mounting a plug housing and a retainer on the FFC side.

Temporary board retention feature

The connector can be temporarily held on a printed circuit board by clinching the contact solder tail. It prevents lifting of the connector.

●Two types of connections

This connector is available in top and side entry type depending on its mounting designs.



Specifications

Current rating: 1.5A AC, DC

• Voltage rating: 12V AC, DC

• Temperature range: -40°C to +90°C

(including temperature rise in applying

electrical current)

• Contact resistance: Initial value/10mΩ max.

After environmental testing/ $30m\Omega$ max.

• Insulation resistance: $100M\Omega$ min.

• Withstanding voltage: 500V AC/minute

• Applicable FFC: Lead material/Tin-plated annealed copper foil

Lead pitch/1.25mm Lead width/0.8mm

Mating part thickness/0.3±0.05mm

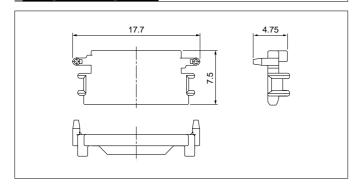
• Applicable PC board: Thickness/1.6mm

Hole size/0.8±0.1mm (Through-hole)

- * Compliant with ELV/RoHS.
- * Contact JST for details.

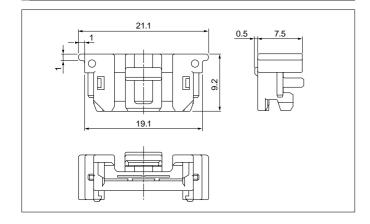
FOX CONNECTOR

Plug housing



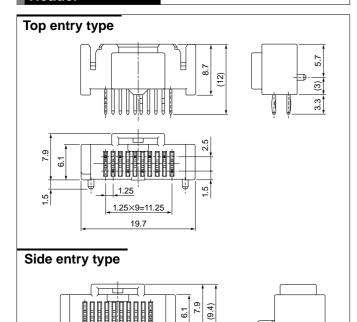
Circuits	Model No.	Q'ty/box		
10	FOXP-10K	500		
Material				
Glass-filled PPS, black				

Retainer



Circuits	Model No.	Q'ty/bag		
10	FOXS-10K	500		
Material				
Glass-filled PPS, black				

Header



19.7

1.25

(11.45)

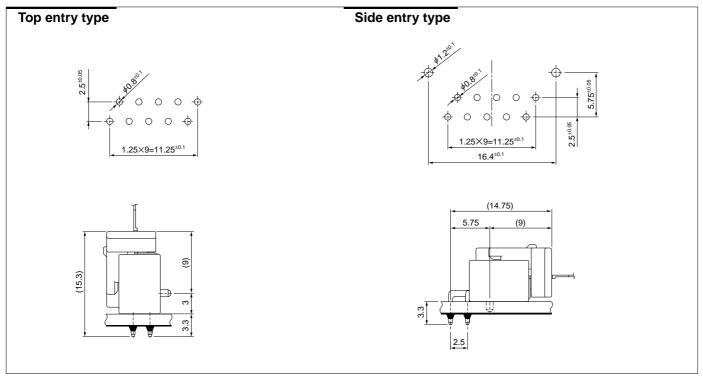
Circuits	Mode	Q'ty/box	
	Top entry type	Side entry type	Q ty/box
10	B10-FOXK-LF	S10-FOXK-LF	231

Material and Finish

Terminal: Copper alloy, copper-undercoated, tin-plated (reflow treatment) Housing: Glass-filled PPS, black

FOX CONNECTOR

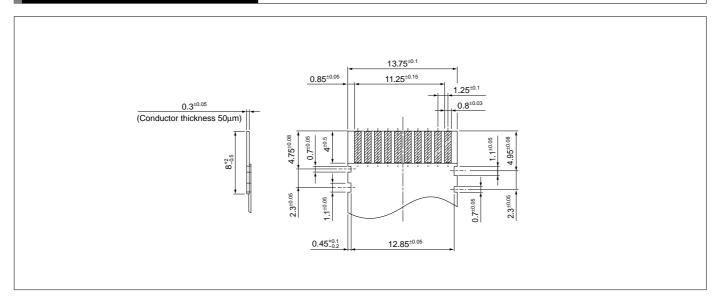
PC board layout, Assembly layout



Note: 1. Tolerances are non-cumulative: ±0.05mm for all centers.

2. Hole dimensions differ according to the type of PC board and piercing method. The dimensions above should serve as guideline. Contact JST for details.

Lead section dimensions of FPC



Mouser Electronics

Authorized Distributor

Click to View Pricing, Inventory, Delivery & Lifecycle Information:

JST:

FOXS-10K B10-FOXK-LF FOXP-10K S10-FOXK-LF