

ATTENTION OBSERVE PRECAUTIONS FOR HANDLING ELECTROSTATIC DISCHARGE SENSITIVE DEVICES

Features

- 3.2mmx3.6mm SMT LED, 1.1mm thickness.
- Low power consumption.
- One orange, one green and one blue chips in one package.
- Package : 1000pcs / reel.
- Moisture sensitivity level : level 3.
- · RoHS compliant.

3.2mmx3.6mm FULL-COLOR SURFACE MOUNT LED LAMP

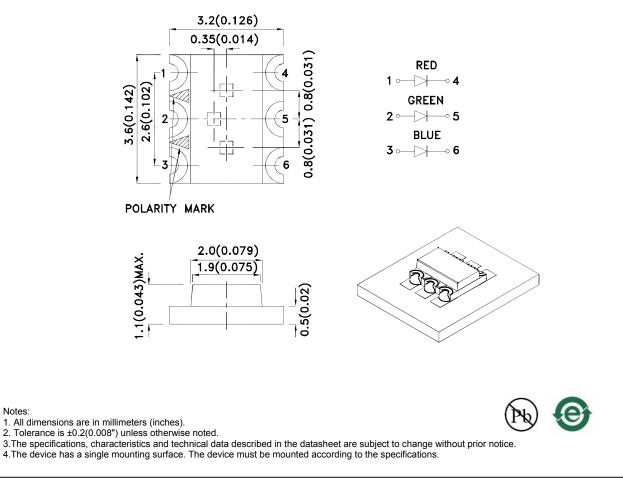
Part Number: APF3236SEKJ3ZGKQBKC

Hyper Red Green Blue

Descriptions

- The Hyper Red device is based on light emitting diode chip made from AlGaInP.
- The Green source color devices are made with InGaN on Sapphire Light Emitting Diode.
- The Blue source color devices are made with InGaN on Sapphire Light Emitting Diode.
- Electrostatic discharge and power surge could damage the LEDs.
- It is recommended to use a wrist band or antielectrostatic glove when handling the LEDs.
- All devices, equipments and machineries must be electrically grounded.

Package Dimensions



SPEC NO: DSAO2079 **APPROVED: WYNEC**

Notes:

REV NO: V.1B CHECKED: Allen Liu DATE: MAR/19/2015 **DRAWN: P.Cheng**

PAGE: 1 OF 7 ERP: 1203014885

Selection Guide

Part No.	Dice	Lens Type	lv (mcd) [2] @ 20mA		Viewing Angle [1]
			Min.	Тур.	201/2
APF3236SEKJ3ZGKQBKC	Hyper Red (AlGaInP)		200	350	120°
	Green (InGaN)	Water Clear	200	320	
	Blue (InGaN)		40	70	

Notes:

1. θ 1/2 is the angle from optical centerline where the luminous intensity is 1/2 of the optical peak value.

2. Luminous intensity/ luminous Flux: +/-15%.

3. Luminous intensity value is traceable to the CIE127-2007 compliant national standards.

Symbol	Parameter	Device	Тур.	Max.	Units	Test Conditions
λpeak	Peak Wavelength	Hyper Red Green Blue	640 515 460		nm	IF=20mA
λD [1]	Dominant Wavelength	Hyper Red Green Blue	625 525 465		nm	IF=20mA
Δλ1/2	Spectral Line Half-width	Hyper Red Green Blue	20 35 25		nm	IF=20mA
С	Capacitance	Hyper Red Green Blue	27 45 100		pF	VF=0V;f=1MHz
Vf [2]	Forward Voltage	Hyper Red Green Blue	2.2 3.3 3.3	2.8 4.1 4	V	IF=20mA
lr	Reverse Current	Hyper Red Green Blue		10 50 50	uA	Vr=5V

Electrical / Optical Characteristics at TA=25°C

Notes:

Wavelength: +/-1nm.
Forward Voltage: +/-0.1V.

4. Excess driving current and/or operating temperature higher than recommended conditions may result in severe light degradation or premature failure.

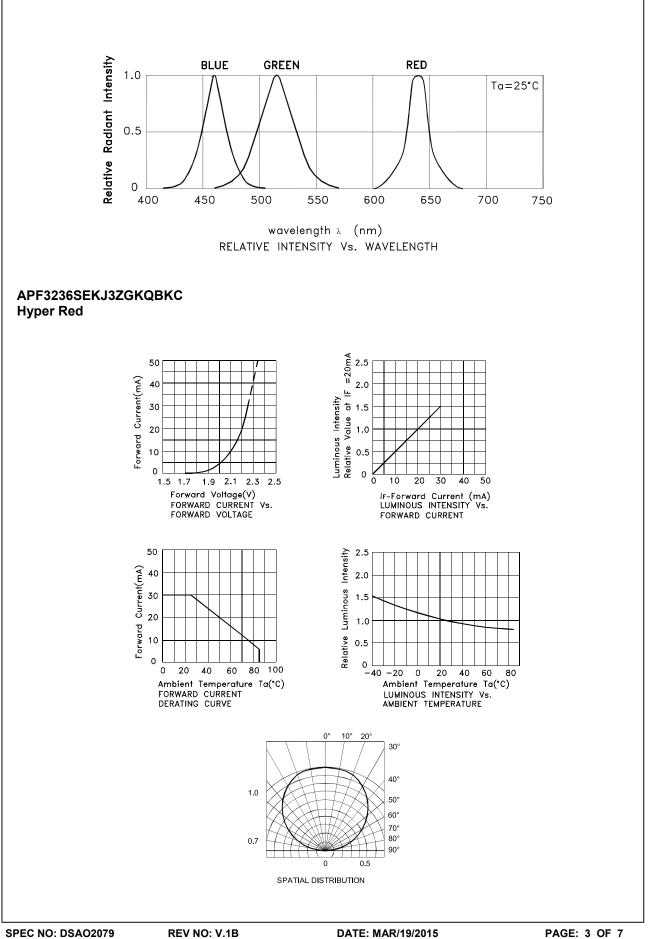
Absolute Maximum Ratings at TA=25°C

Parameter	Hyper Red	Green	Blue	Units		
Power dissipation	84	102.5	120	mW		
DC Forward Current	30	25	30	mA		
Peak Forward Current [1]	150	150	150	mA		
Reverse Voltage		5		V		
Operating Temperature	-40°C To +85°C					
Storage Temperature	-40°C To +85°C					

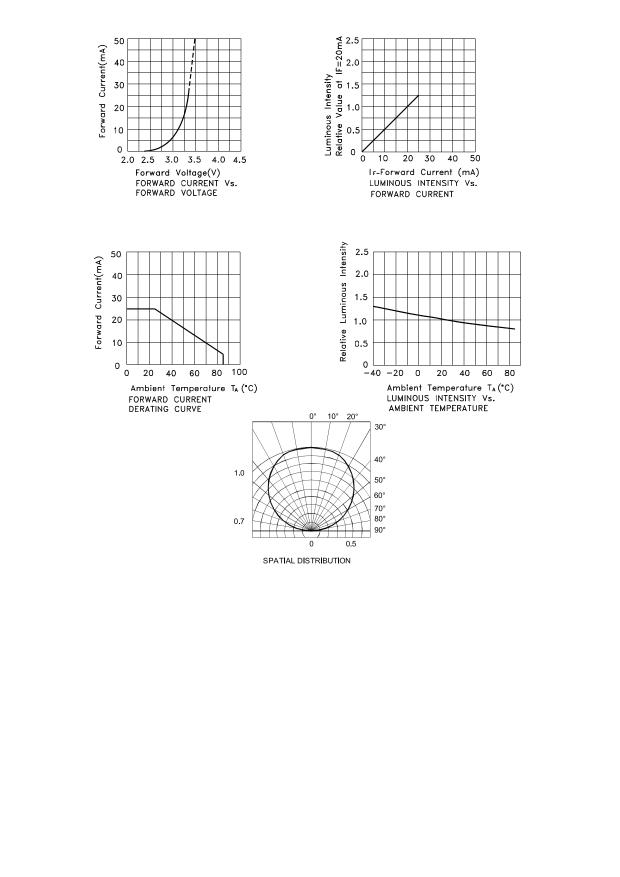
Notes:

1. 1/10 Duty Cycle, 0.1ms Pulse Width.

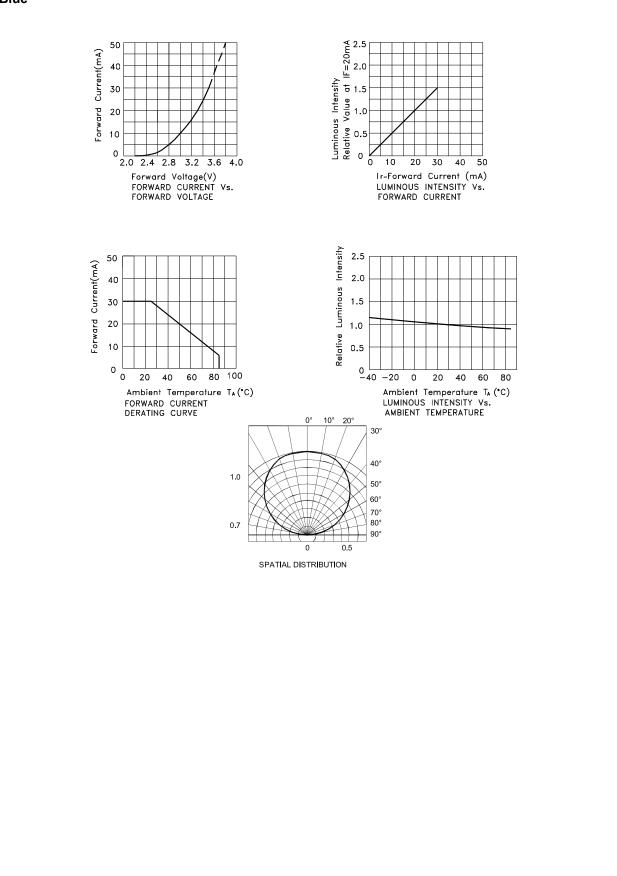
^{3.} Wavelength value is traceable to the CIE127-2007 compliant national standards.



Green

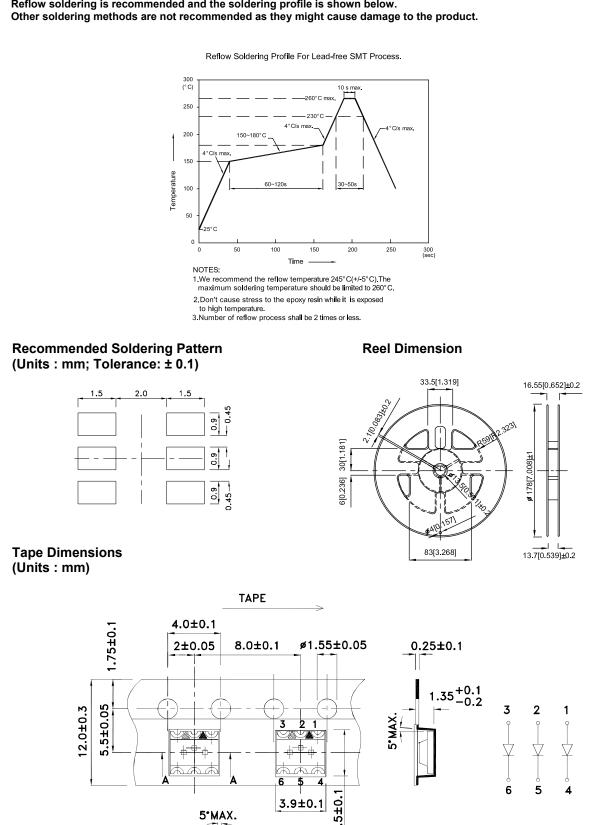


Blue



APF3236SEKJ3ZGKQBKC

Reflow soldering is recommended and the soldering profile is shown below.



3.9±0.1

ы.

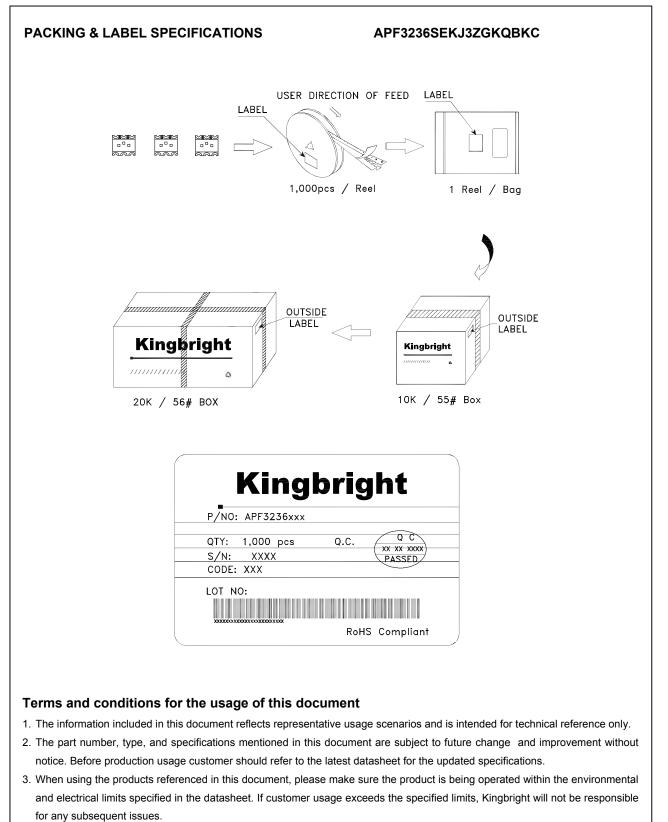
REV NO: V.1B CHECKED: Allen Liu

A-A SECTION

5°MAX.

DATE: MAR/19/2015 **DRAWN: P.Cheng**

PAGE: 6 OF 7 ERP: 1203014885



- 4. The information in this document applies to typical usage in consumer electronics applications. If customer's application has special reliability requirements or have life-threatening liabilities, such as automotive or medical usage, please consult with Kingbright representative for further assistance.
- 5. The contents and information of this document may not be reproduced or re-transmitted without permission by Kingbright.
- 6. All design applications should refer to Kingbright application notes available at http://www.KingbrightUSA.com/ApplicationNotes

DATE: MAR/19/2015 DRAWN: P.Cheng