
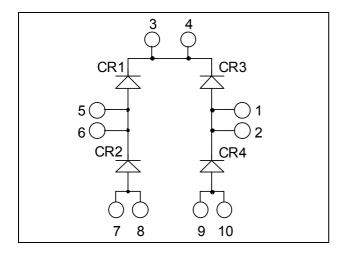
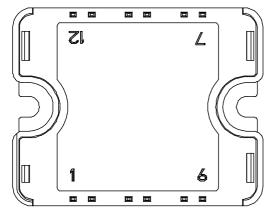


Fast Diode Full Bridge Power Module







All multiple inputs and outputs must be shorted together 3/4; 5/6; 7/8; 1/2; 9/10

Application

- Uninterruptible Power Supply (UPS)
- Induction heating
- Welding equipment
- High speed rectifiers

Features

- Ultra fast recovery times
- Soft recovery characteristics
- High blocking voltage
- High current
- Low leakage current
- Very low stray inductance
- High level of integration

Benefits

- Outstanding performance at high frequency operation
- Low losses
- Low noise switching
- Solderable terminals for easy PCB mounting
- Direct mounting to heatsink (isolated package)
- Low junction to case thermal resistance
- RoHS Compliant

Absolute maximum ratings

Symbol	Parameter			Max ratings	Unit	
V_R	Maximum DC reverse Voltage	oltage			1200	17
V_{RRM}	Maximum Peak Repetitive Revers	e Voltage			1200	V
$I_{F(AV)}$	Maximum Average Forward	D 4	500/	$T_C = 25^{\circ}C$	82	
	Current	Duty cycle = 50%		$T_C = 80$ °C	60	Α
I_{FSM}	Non-Repetitive Forward Surge Cu	irrent 8.3ms		$T_J = 45^{\circ}C$	500	

CAUTION: These Devices are sensitive to Electrostatic Discharge. Proper Handling Procedures Should Be Followed. See application note APT0502 on www.microsemi.com



All ratings @ $T_j = 25$ °C unless otherwise specified

Electrical Characteristics

Symbol	Characteristic	Test Conditions	Min	Typ	Max	Unit	
V_{F}	Diode Forward Voltage	$I_F = 60A$			2.5	3	
		$I_F = 120A$			3		V
		$I_F = 60A$	$T_{j} = 125^{\circ}C$		1.8		
I_{RM}	Maximum Reverse Leakage Current	$V_R = 1200V$ $T_i = 25^{\circ}C$ $T_j = 125^{\circ}C$	$T_i = 25^{\circ}C$			100	^
			$T_j = 125$ °C			500	μΑ
C_{T}	Junction Capacitance	$V_R = 200V$			70		pF

Dynamic Characteristics

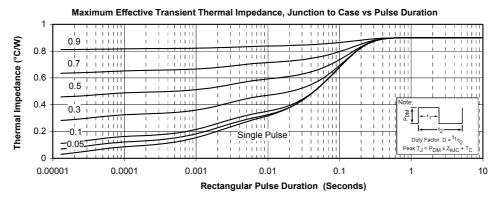
Symbol	Characteristic	Test Conditions	Min	Typ	Max	Unit	
t _{rr}	Reverse Recovery Time		$T_j = 25$ °C		265		ns
			$T_{j} = 125^{\circ}C$		350		
Qrr	Reverse Recovery Charge	$I_F = 60A$ erse Recovery Charge $V_R = 800V$	$T_j = 25^{\circ}C$		560		nC
Qrr	Reverse Recovery Charge	$di/dt = 200A/\mu s$	$T_i = 125^{\circ}C$		2890		iic
Ţ	I _{RRM} Reverse Recovery Current	·	$T_j = 25^{\circ}C$		5		Α
1KKM			$T_j = 125$ °C		13		7.1
t_{rr}	Reverse Recovery Time	$I_F = 60A$ $V_R = 800V$ $di/dt = 1000A/\mu s$			150		ns
Qrr	Reverse Recovery Charge		$T_j = 125$ °C		4700		nC
I_{RRM}	Reverse Recovery Current				40		A

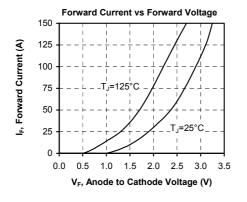
Thermal and package characteristics

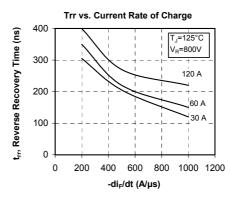
Symbol	Characteristic			Min	Typ	Max	Unit
R_{thJC}	Junction to Case Thermal Resistance					0.9	°C/W
V _{ISOL}	RMS Isolation Voltage, any terminal to case t =1 min, 50/60Hz			4000			V
T_{J}	Operating junction temperature range			-40		175	°C
T_{STG}	Storage Temperature Range			-40		125	
$T_{\rm C}$	Operating Case Temperature					100	
Torque	Mounting torque	To heatsink	M4	2		3	N.m
Wt	Package Weight					80	g

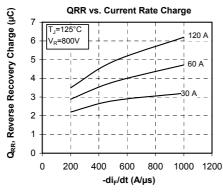


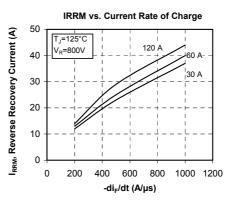
Typical Performance Curve

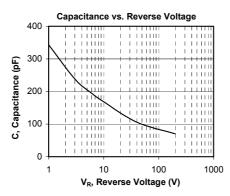


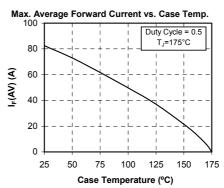






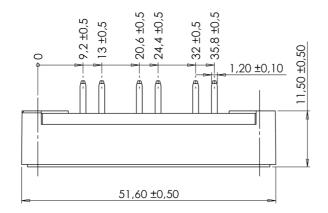


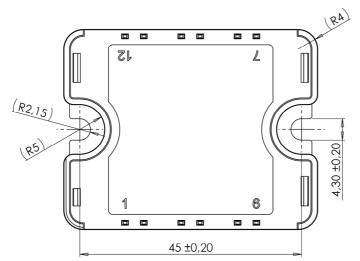


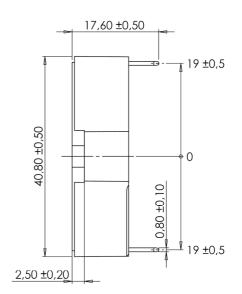




SP1 Package outline (dimensions in mm)







See application note 1904 - Mounting Instructions for SP1 Power Modules on www.microsemi.com



DISCLAIMER

The information contained in the document (unless it is publicly available on the Web without access restrictions) is PROPRIETARY AND CONFIDENTIAL information of Microsemi and cannot be copied, published, uploaded, posted, transmitted, distributed or disclosed or used without the express duly signed written consent of Microsemi. If the recipient of this document has entered into a disclosure agreement with Microsemi, then the terms of such Agreement will also apply. This document and the information contained herein may not be modified, by any person other than authorized personnel of Microsemi. No license under any patent, copyright, trade secret or other intellectual property right is granted to or conferred upon you by disclosure or delivery of the information, either expressly, by implication, inducement, estoppels or otherwise. Any license under such intellectual property rights must be approved by Microsemi in writing signed by an officer of Microsemi.

Microsemi reserves the right to change the configuration, functionality and performance of its products at anytime without any notice. This product has been subject to limited testing and should not be used in conjunction with life-support or other mission-critical equipment or applications. Microsemi assumes no liability whatsoever, and Microsemi disclaims any express or implied warranty, relating to sale and/or use of Microsemi products including liability or warranties relating to fitness for a particular purpose, merchantability, or infringement of any patent, copyright or other intellectual property right. Any performance specifications believed to be reliable but are not verified and customer or user must conduct and complete all performance and other testing of this product as well as any user or customers final application. User or customer shall not rely on any data and performance specifications or parameters provided by Microsemi. It is the customer's and user's responsibility to independently determine suitability of any Microsemi product and to test and verify the same. The information contained herein is provided "AS IS, WHERE IS" and with all faults, and the entire risk associated with such information is entirely with the User. Microsemi specifically disclaims any liability of any kind including for consequential, incidental and punitive damages as well as lost profit. The product is subject to other terms and conditions which can be located on the web at http://www.microsemi.com/legal/tnc.asp

Life Support Application

Seller's Products are not designed, intended, or authorized for use as components in systems intended for space, aviation, surgical implant into the body, in other applications intended to support or sustain life, or for any other application in which the failure of the Seller's Product could create a situation where personal injury, death or property damage or loss may occur (collectively "Life Support Applications").

Buyer agrees not to use Products in any Life Support Applications and to the extent it does it shall conduct extensive testing of the Product in such applications and further agrees to indemnify and hold Seller, and its officers, employees, subsidiaries, affiliates, agents, sales representatives and distributors harmless against all claims, costs, damages and expenses, and attorneys' fees and costs arising, directly or directly, out of any claims of personal injury, death, damage or otherwise associated with the use of the goods in Life Support Applications, even if such claim includes allegations that Seller was negligent regarding the design or manufacture of the goods.

Buyer must notify Seller in writing before using Seller's Products in Life Support Applications. Seller will study with Buyer alternative solutions to meet Buyer application specification based on Sellers sales conditions applicable for the new proposed specific part.

Mouser Electronics

Authorized Distributor

Click to View Pricing, Inventory, Delivery & Lifecycle Information:

Microchip:

APTDF60H1201G