

# DC-SE Series – General purpose DC LVDT



- Single-Ended DC operation
- Low 6mA current consumption
- Stroke ranges from 0.1 to 6 inches
- 0.25% linearity
- Stainless steel housing
- Double magnetic shielding
- EMI/ESD protected
- 1 meter long shielded cable
- Captive core option

#### DESCRIPTION

**The DC-SE Series** LVDTs operate on a single-ended DC power supply, and provide either a 0 to +5VDC or +1 to +6VDC output signal (wiring dependent) over their full range of displacement. The extremely linear and low noise output makes the DS-SE Series the perfect choice for interfacing to unipolar inputs of analog-to-digital converters, PLC's, and various data collection systems.

The DC-SE is internally regulated, thus providing immunity to line ripple and allowing operation from unregulated power sources of between 8.5 and 28VDC. The very low typical 6mA current draw is ideal for remote or battery powered applications. The highly stable oscillator provides excellent temperature performance throughout the operating temperature range, while synchronous demodulation insures superb noise rejection.

The built-in EMI/ESD protection and the shielded cable permit operation in noisy industrial environments, with double magnetic shielding providing the utmost protection from stray fields.

Like in most of our LVDTs, the DC-SE windings are vacuum impregnated with a specially formulated, high temperature, flexible resin, and the coil assembly is potted inside its housing with a two-component epoxy. This provides excellent protection against hostile environments such as high humidity, vibration and shock.

Available in a variety of stroke ranges from 0.1 to 6 inches, the DC-EC Series can be configured with a number of standard options including metric threaded core, guided core and small diameter/low mass core.

<u>Captive core option</u>: The DC-EC features an optional captive core design (available for most models) that greatly simplifies installation. The core rod and bearing assembly includes a Bronze bearing on the front end for self-alignment, while a PTFE sleeve allows low-friction travel through the stainless steel boreliner (spool tube). The core rod and the bearing assembly are both field serviceable.

Also see our other LVDTs with built-in signal conditioning: DC-EC (±DC voltage), HCD (Hermetically sealed, ±DC voltage), HC-485 (RS485 digital output), and the HCT-IS (Intrinsically safe, 4-20mA, 2-wire loop).

Measurement Specialties, Inc. (NASDAQ MEAS) offers many other types of sensors and signal conditioners. Data sheets can be downloaded from our web site at: <u>http://www.meas-spec.com/datasheets.aspx</u>

MEAS acquired Schaevitz Sensors and the **Schaevitz**<sup>®</sup> trademark in 2000.

#### FEATURES

- Unipolar DC operation
- Low power consumption
- Shock and vibration tolerant
- Captive core option (available on select models)
- AISI 400 Series stainless steel housing
- CE compliant
- Calibration certificate supplied with each unit

- APPLICATIONS
  - Factory floor automation
  - Position feedback
  - Data collection
  - Process control
  - Metrology
  - Portable / battery powered measurements
  - General industrial



# PERFORMANCE SPECIFICATIONS

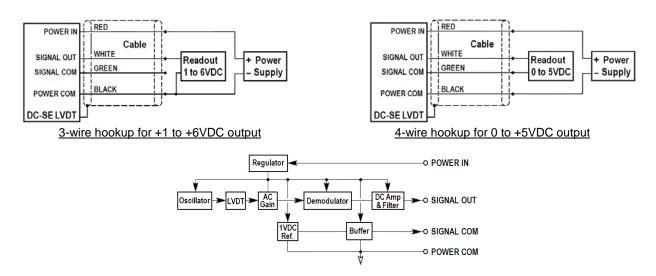
ELECTRICAL SPECIFICATIONS							
Parameter	DC-SE 100	DC-SE 250	DC-SE 500	DC-SE 1000	DC-SE 2000	DC-SE 4000	DC-SE 6000
Stroke range	0.10 [2.54]	0.25 [6.35]	0.50 [12.7]	1.0 [25.4]	2.0 [50.8]	4.0 [101.6]	5.0 [152.4]
Sensitivity, VDC/inch	50	20	10	5	2.5	1.25	0.833
Sensitivity, VDC/mm	1.97	0.787	0.394	0.197	0.098	0.0492	0.0328
Input voltage	+8.5 to +28V	DC					
Line regulation	1mV/VDC, m	aximum; 0.2n	nV/VDC, typic	al			
Input current	10mA maxim	um; 6mA typi	cal				
Output voltage	0 to +5VDC (	4 wire), +1 to	+6VDC (3 wir	e) - Increases w	hen the core is o	displaced towards	s the cable
Output current	5mA maximu	m					
Non-linearity	±0.25% of FF	±0.25% of FR, maximum					
Output ripple & noise	10 mVRMS, maximum						
Stability	0.125% of FS	0.125% of FSO					
Temp. coefficient of sensitivity	0.028%/ºF [0.05%/C], maximum						
Frequency response	200 Hertz @ -3dB						
	ENVIR	ONMENTA		ATIONS & M	ATERIALS		
Temperature range	-13°F to +185°F [-25°C to 85°C] Operating; -65°F to +257°F [-55°C to 125°C] Survival						
Shock survival	250 g (11ms half-sine)						
Vibration tolerance	10 g up to 2kHz						
Housing material	AISI 400 Series stainless steel						
Electrical connection	Cable with 4 conductor, 28AWG, stranded copper, braided shield and polyurethane jacket, 39 inches [1 meter] long						

#### Notes:

All values are nominal unless otherwise noted; Dimensions are in inch [mm] unless otherwise noted FR: Full Range is the stroke range, end to end; FR=S for 0 to S stroke range

FSO (Full Scale Output): Largest absolute value of the outputs measured at the ends of the range

#### WIRING SCHEMATIC & BLOCK DIAGRAM

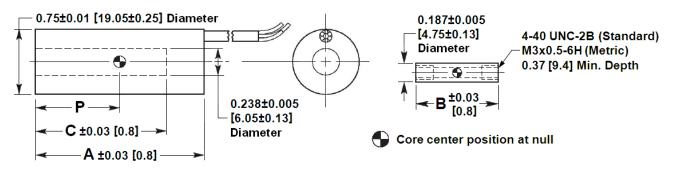


Important: NEVER connect SIG COM and PWR COM together; NEVER connect SIG COM to other DC-SE's



### MECHANICAL SPECIFICATIONS – NON-CAPTIVE CORE (STANDARD)

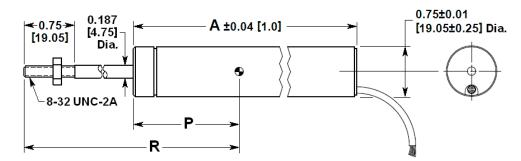
Parameter	DC-SE 100	DC-SE 250	DC-SE 500	DC-SE 1000	DC-SE 2000	DC-SE 4000	DC-SE 6000
Main body length	3.51	4.36	5.20	6.89	8.87	12.25	17.3
"A"	[89.2]	[110.7]	[132.1]	[175.0]	[225.3]	[311.2]	[439.4]
Core length	0.585	1.10	1.80	3.00	3.80	5.30	6.20
"B"	[14.9]	[27.9]	[45.7]	[76.2]	[96.5]	[134.6]	[157.5]
Length of bore	1.21	2.06	2.91	4.59	6.57	9.95	15.06
"C"	[30.7]	[52.2]	[73.8]	[116.7]	[166.8]	[252.8]	[382.5]
Center of core	0.51	0.93	1.35	2.20	3.19	4.88	7.56
position at null "P"	[13.0]	[23.6]	[34.3]	[55.9]	[81.0]	[124.0]	[192.0]
Body weight oz	2.54	3.21	3.39	4.38	6.25	8.33	10.48
[gram]	[72]	[91]	[96]	[124]	[177]	[236]	[297]
Core weight oz	0.035	0.11	0.18	0.28	0.35	0.53	0.64
[gram]	[1]	[3]	[5]	[8]	[10]	[15]	[18]



Dimensions are in inch [mm]

# **MECHANICAL SPECIFICATIONS – CAPTIVE CORE OPTION**

Parameter	DC-SE 100	DC-SE 250	DC-SE 500	DC-SE 1000	DC-SE 2000	DC-SE 4000	DC-SE 6000
Main body length	3.85	4.70	5.54	7.23	9.21	12.59	17.64
"A"	[97.8]	[119.4]	[140.7]	[183.6]	[233.9]	[319.8]	[448.1]
Core rod position at null "R"	3.69 [93.7]	4.28 [108.7]	4.75 [120.6]	6.04 [153.4]	7.90 [200.7]	10.52 [267.2]	15.27 [387.9]
Center of core	0.85	1.27	1.69	2.54	3.53	5.22	7.90
position at null "P"	[21.6]	[32.2]	[42.9]	[64.5]	[89.7]	[132.6]	[200.7]
Weight, oz [gram]	1.52 [43]	4.09 [116]	4.34 [123]	5.51 [156]	7.62 [216]	10.13 [287]	12.92 [366]



Dimensions are in inch [mm]



#### **ORDERING INFORMATION**

Description	Model	Part Number
).10 inch LVDT	DC-SE 100	02560990-000
25 inch LVDT	DC-SE 250	02560991-000
i0 inch LVDT	DC-SE 500	02560992-000
inch LVDT	DC-SE 1000	02560993-000

OPTIONS	
Metric threaded core (M3 x 0.5-6H)	XXXXXXXX-006
Guided core	XXXXXXXX-010
Small-diameter/low-mass core (consult factory for mass & dimensions)	XXXXXXXX-020
Captive core	xxxxxxx-200

<u>Note</u>: Add multiple option dash numbers together to determine proper ordering suffix Example: DC-SE 1000, 1 inch stroke, with metric threaded and guided core, P/N 02560993-016

ACCESSORIES					
DC power supply (15VDC)	Model PSD 40-15	02291339-000			
Core connecting rod, 6 inches long, 4-40 threads	Core connecting rod, 6 inches long, 4-40 threads				
Core connecting rod, 12 inches long, 4-40 threads		05282946-012			
Core connecting rod, 24 inches long, 4-40 threads	05282946-024				
Core connecting rod, 36 inches long, 4-40 threads	05282946-036				
Core connecting rod, 6 inches long, M3x0.5 metric threads	05282977-006				
Core connecting rod, 12 inches long, M3x0.5 metric threads	05282977-012				
Mounting block		04560950-000			

Refer to our "Accessories for LVDTs" data sheet for our LVDT signal conditioning instrumentation and other accessories.

#### TECHNICAL CONTACT INFORMATION

NORTH AMERICA	EUROPE	ASIA		
Measurement Specialties, Inc. 1000 Lucas Way Hampton, VA 23666 United States Phone: +1-800-745-8008 Fax: +1-757-766-4297 Email: <u>sales@meas-spec.com</u> Web: <u>www.meas-spec.com</u>	MEAS Deutschland GmbH Hauert 13 D-44227 Dortmund Germany Phone: +49-(0)231-9740-0 Fax: +49-(0)231-9740-20 Email: <u>info.de@meas-spec.com</u> Web: <u>www.meas-spec.com</u>	Measurement Specialties China Ltd. No. 26, Langshan Road High-tech Park (North) Nanshan District, Shenzhen 518057 China Phone: +86-755-33305088 Fax: +86-755-33305099 Email: info.cn@meas-spec.com Web: www.meas-spec.com		

The information in this sheet has been carefully reviewed and is believed to be accurate; however, no responsibility is assumed for inaccuracies. Furthermore, this information does not convey to the purchaser of such devices any license under the patent rights to the manufacturer. Measurement Specialties, Inc. reserves the right to make changes without further notice to any product herein. Measurement Specialties, Inc. makes no warranty, representation or guarantee regarding the suitability of its product for any particular purpose, nor does Measurement Specialties, Inc. assume any liability arising out of the application or use of any product or circuit and specifically disclaims any and all liability, including without limitation consequential or incidental damages. Typical parameters can and do vary in different applications. All operating parameters must be validated for each customer application by customer's technical experts. Measurement Specialties, Inc. does not convey any license under its patent rights nor the rights of others.