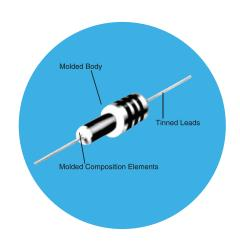
Resistors



Carbon Composition Resistor

IBT Series

- Meets performance standards of EIA RS-172
- Hot molded process for product uniformity
- Ideal for pulse-loaded handling
- Non-inductive design





All parts are Pb-free and comply with EU Directive 2011/65/EU amended by (EU) 2015/863 (RoHS3)

Electrical Data

Tested Per MIL-STD-202				
	IBT 1/4	IBT 1/2		
Equivalent Allen Bradley reference	RC07	RC20		
Power Rating Determined by load life test 100% load @ 70°C ambient	1/4W	1/2W		
Rated Continuous Working Voltage (RCWV)	P x R or 250 volts whichever is less	P x R or 350 volts whichever is less		
Maximum Ambient Temperature Resistors derated to zero load at this temperature	+130°C			
Nominal Resistance Range	1 Ω - 5.6 meg Ω	1 Ω - 20 meg Ω		
Standard Resistance Tolerances	<100K: 5%, 10%	, ≥100K: 10%		
Dielectric Withstand Voltage Atmospheric Pressure Barometric pressure 3.4" Hg 115 millibars	500V 325V	700V 450V		
Insulation Resistance (min.)	10,000 meg	10,000 meg		
Voltage Coefficient of Resistance % resistance change/volt at 10% and (min.) 100% RCWV for values 1K to 20 meg (max.)	005% 032%	005% 032%		
Short-Time Overload Maximum Voltage Apply 2.5 times RCWV at maximum Typical resistance change Indicated for 5 seconds Maximum resistance change	700V ±0.5% ±2%	700V ±0.5% ±2%		

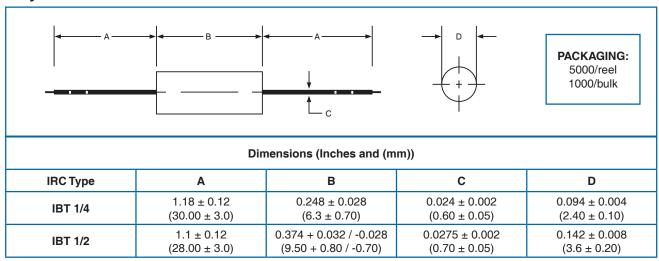


IBT Series

Resistance Temperature Characteristics

	Resistance Range	-55°C	+105°C
Maximum percent resistance change from room temperature (+25°C) value	under 1K 1K to 9.1 K 10K to 91K 100K to 910K 1 meg to 10 meg	+2.0 to +5.0 +5.0 to +9.0 +8.0 to +11.0 +10.0 to +14.0 13.0 to +20.0	-4.0 to -2.0 -5.0 to -3.0 -7.0 to -5.0 -9.0 to -7.0 -14.0 to -9.0

Physical Data



Application notes - Lead forming within 2mm of the body and soldering within 4mm of the body are not recommended. Owing to the hydroscopic nature of carbon composition technology, aqueous washing is not recommended.

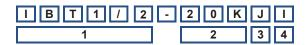


IBT Series

Ordering Procedure

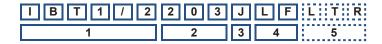
This product has two valid part numbers:

European (Welwyn) Part Number: IBT1/2-20KJI (IBT1/2, 20 kilohms ±5%, Pb-free)



1	2	3		4	
Type	Value	Tolerance	Packing &	Termination Finish	
IBT1/4	3/4 characters	$J = \pm 5\%$	I = Tape Pack & Pb-free		
IBT1/2	R = ohms	K = ±10%	All sizes	Taped, 5000/reel	
	K = kilohms M = megohms				

USA (IRC) Part Number: IBT1/2203JLFLTR (IBT1/2, 20 kilohms ±5%, Pb-free)



1	2	3	4	5	
Туре	Value	Tolerance	Termination Finish	Packing	
IBT1/4	2 digits + multiplier	J = ±5%	LF = Pb-free	LTR = Lead Tape	
IBT1/2	R = ohms for values	K = ±10%		Omit for Bulk Pack	
	<10 ohms			All sizes	5000/reel
,		•			1000/bulk