
Subminiature Fuses TE5® > Time-Lag > 369 Series

RoHS **6** 369 Series, TE5®, Time-Lag Fuse





Description

TE5®, Time-lag type, 300V rated and designed in accordance to IEC60127-3.

Features

- Lead-free
- Reduced PCB space requirements
- Direct solderable or plugin versions
- Internationally approved
- Low internal resistance
- Shocksafe casing
- Vibration resistant
- Halogen free

Agency Approvals

	Agency	Agency File Number	Ampere Range
c FL *us		E67006	1A - 6.3A
	PS E JET	JET 1896-31007-2002	1A - 5A

Applications

• Electronic Ballast

Electrical Characteristics for Series

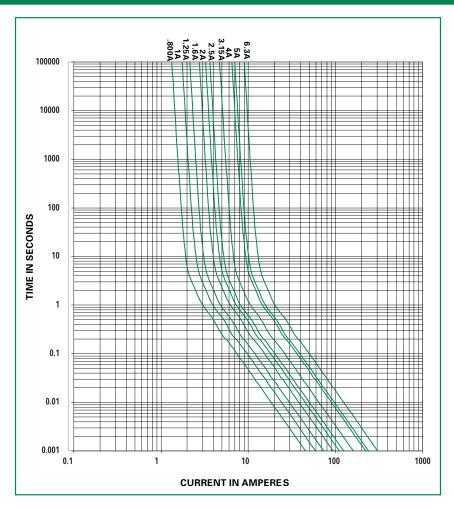
% of Ampere Rating	Opening Time	
150%	1 Hour, Minimum	
210%	120 sec., Maximum	
275%	400 ms., Min.; 10 sec., Max.	
400%	150 ms., Min.;, 3 sec., Max.	
1000%	20 ms., Min.; 150 ms., Max.	

Electrical Characteristics Specifications by Item

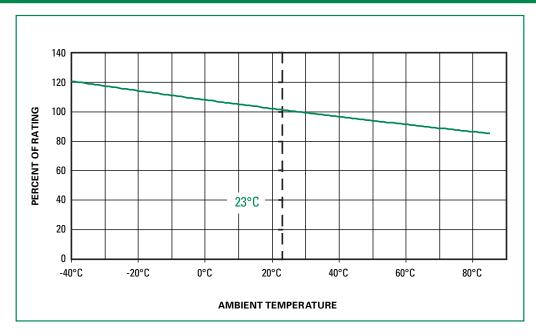
Amp Code	Amp Rating	Max Voltage Rating	Breaking Capacity 50-60Hz/cosφ =1	Voltage Drop 1.0 x 1 _N	Power Dissipation 1.5 x 1 _N	Melting Integral 10 x 1 _N min. (A ² s)	Agency Approvals	
	(A)	(V)	·	max. (mV) ma	max. (mW)		c 71 1 us	∳ Jet
1100	1.00	300	50A@300VAC	115	400	5.80	X	X
1160	1.60	300		95	600	13.50	X	X
1200	2.00	300		90	700	21.00	X	X
1315	3.15	300		80	1100	55.00	Χ	X
1400	4.00	300		75	1200	100.00	X	X
1500	5.00	300		70	1000	90.00	X	X
1630	6.30	300		65	1200	126.00	Χ	



Average Time Current Curves



Temperature Rerating Curve



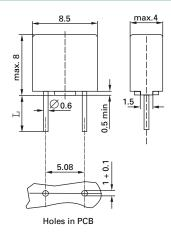
Subminiature Fuses TE5® > Time-Lag > 369 Series

Product Characteristics

Materials	Base/Cap: Brown Thermoplastic Polyamide PA6.6, UL 94 V0 Round Pins: Tin-plated Copper	
Lead Pull Strength	10 N (IEC 60068-2-21)	
Solderability	260°C, ≤ 3s (Wave) 350°C, ≤ 1s (Soldering Iron)	
Soldering Heat Resistance	260°C, 10s (IEC60068-2-20) 350°C, 3s (Soldering Iron)	

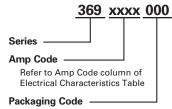
Operating Temperature	-40°C to +85°C (considerde-rating)	
Climatic Category	-40°C / +85°C / 21days (EN60068-1,-2-1,-2-2,-2-78)	
Stock Condition	+10°C to +60°C relative humidity 75% yearly average, without dew, maximum value for 30 days-95%	
Vibration Resistance	24 cycles at 15min. Each (EN60068-2-6) 10 - 60 Hz at 0.75 mm amplitude 60 - 2000 Hz at 10g acceleration	

Dimensions



Long Leads (L=18.8mm) Short Leads (L=4.3mm)

Part Numbering System



000 Tape/Ammopack (1,400pcs.) 044 Short Leads - Bulk (1,400pcs.)

Packaging

Packaging Option	Quantity	Packaging Code		
369 Series				
Tape & Ammopack	1,400	000		
Short Leads	1,400	044		