


# **FQT7N10L** N-Channel QFET<sup>®</sup> MOSFET 100 V, 1.7 A, 350 mΩ

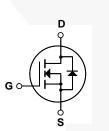
### Description

This N-Channel enhancement mode power MOSFET is produced using Fairchild Semiconductor's proprietary planar stripe and DMOS technology. This advanced MOSFET technology has been especially tailored to reduce on-state resistance, and to provide superior switching performance and high avalanche energy strength. These devices are suitable for switched mode power supplies, audio amplifier, DC motor control, and variable switching power applications.

### Features

- 1.7 A, 100 V,  $R_{DS(on)}$ =350 m $\Omega$ (Max.) @V<sub>GS</sub>=10 V, I<sub>D</sub>=0.85 A
- Low Gate Charge (Typ. 5.8 nC)
- Low Crss (Typ. 10 pF)
- 100% Avalanche Tested





# Absolute Maximum Ratings T<sub>A</sub> = 25°C unless otherwise noted

Symbol	Parameter		FQT7N10L	Unit
V <sub>DSS</sub>	Drain-Source Voltage		100	V
I <sub>D</sub>	Drain Current - Continuous (T <sub>A</sub> = 25°	1.7	A	
	- Continuous (T <sub>A</sub> = 70°	1.36	A	
I <sub>DM</sub>	Drain Current - Pulsed	(Note 1)	6.8	A
V <sub>GSS</sub>	Gate-Source Voltage		± 20	V
E <sub>AS</sub>	Single Pulsed Avalanche Energy	(Note 2)	50	mJ
I <sub>AR</sub>	Avalanche Current	(Note 1)	1.7	A
E <sub>AR</sub>	Repetitive Avalanche Energy	(Note 1)	0.2	mJ
dv/dt	Peak Diode Recovery dv/dt	(Note 3)	6.0	V/ns
PD	Power Dissipation ( $T_A = 25^{\circ}C$ )		2.0	W
	- Derate above 25°C		0.016	W/°C
T <sub>J</sub> , T <sub>STG</sub>	Operating and Storage Temperature Range		-55 to +150	°C
ΤL	Maximum lead temperature for soldering purposes, 1/8" from case for 5 seconds		300	°C

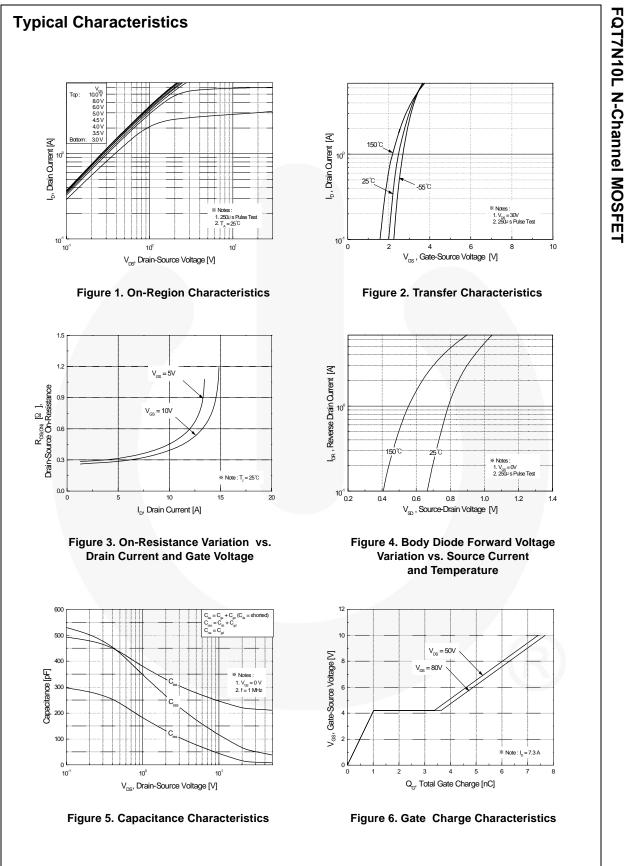
## **Thermal Characteristics**

Symbol	Parameter	Тур	Max	Unit
R <sub>0JA</sub>	Thermal Resistance, Junction-to-Ambient *		62.5	°C/W

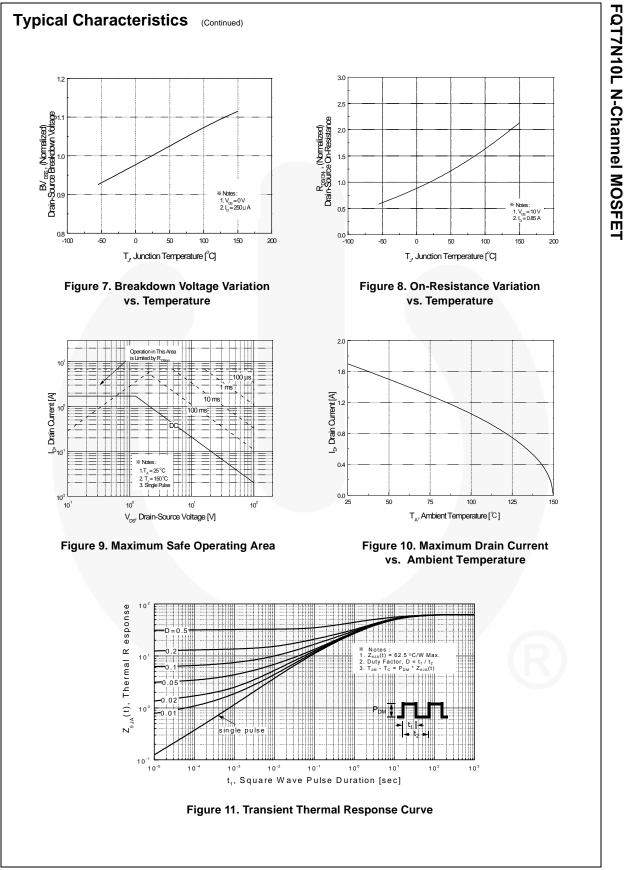
www.fairchildsemi.com

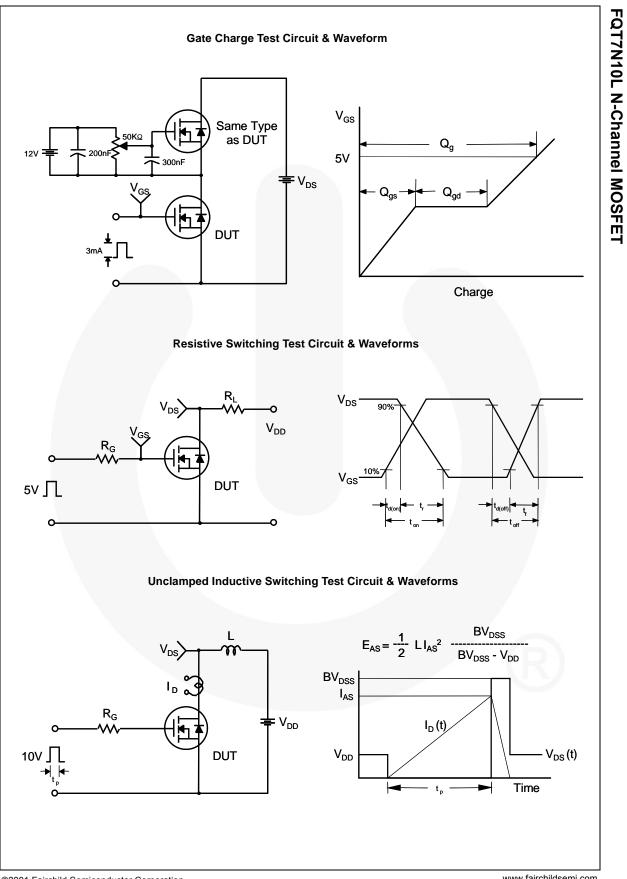
July 2015

Symbol	Parameter	Test Conditions		Min	Тур	Max	Unit
Off Cha	aracteristics						
BV <sub>DSS</sub>	Drain-Source Breakdown Voltage	V <sub>GS</sub> = 0 V, I <sub>D</sub> = 250 μA		100			V
∆BV <sub>DSS</sub>	Breakdown Voltage Temperature			100			
$/\Delta T_J$	Coefficient	$I_D = 250 \mu$ A, Referenced to	$_{0}$ = 250 µA, Referenced to 25°C		0.1		V/°C
IDSS	Zara Cata Valtaga Drain Current	$V_{DS} = 100 \text{ V}, V_{GS} = 0 \text{ V}$				1	μA
	Zero Gate Voltage Drain Current	$V_{\rm DS} = 80 \text{ V}, \text{ I}_{\rm C} = 125^{\circ} \text{C}$				10	μΑ
GSSF	Gate-Body Leakage Current, Forward	$V_{GS} = 20 \text{ V}, V_{DS} = 0 \text{ V}$				100	nA
GSSR	Gate-Body Leakage Current, Reverse	$V_{GS} = -20 \text{ V}, \text{ V}_{DS} = 0 \text{ V}$				-100	nA
On Cha	racteristics						
V <sub>GS(th)</sub>	Gate Threshold Voltage	V <sub>DS</sub> = V <sub>GS</sub> , I <sub>D</sub> = 250 μA		1.0		2.0	V
R <sub>DS(on)</sub>	Static Drain-Source	$V_{GS} = 10 \text{ V}, \text{ I}_{D} = 0.85 \text{ A}$		1.0	0.275	0.35	v
DS(on)	On-Resistance	$V_{GS} = 5 V, I_D = 0.85 A$			0.300	0.38	Ω
ĴFS	Forward Transconductance	N/ 00 N/ 1 0 05 A	(Note 4)		2.75		S
			,				
	ic Characteristics				1		
C <sub>iss</sub>	Input Capacitance	$V_{DS} = 25 \text{ V}, V_{GS} = 0 \text{ V},$			220	290	pF
C <sub>oss</sub>	Output Capacitance	f = 1.0 MHz			55	72	pF
C <sub>rss</sub>	Reverse Transfer Capacitance				12	15	pF
Switchi	ing Characteristics						
d(on)	Turn-On Delay Time				9	30	ns
r	Turn-On Rise Time	$V_{DD} = 50 \text{ V}, \text{ I}_{D} = 7.3 \text{ A},$			100	210	ns
d(off)	Turn-Off Delay Time	$R_{G} = 25 \Omega$			17	45	ns
f	Turn-Off Fall Time	1)	Note 4, 5)		50	110	ns
Qg I	Total Gate Charge	V <sub>DS</sub> = 80 V, I <sub>D</sub> = 7.3 A,			4.6	6.0	nC
ସୁ <sub>gs</sub>	Gate-Source Charge	$V_{GS} = 5 V$			1.0		nC
Q <sub>gd</sub>	Gate-Drain Charge	(Note 4, 5)		-	2.6		nC
	ource Diode Characteristics an	•				17	۸
-		ontinuous Drain-Source Diode Forward Current				1.7	A
						1.2	A V
							ns
			(Note 4)				nC
11	The fore the fore the ge	•					
$\begin{array}{l} L=26mH,I,\\ I_{SD}\leq7.3A, \end{array}$	Maximum Pulsed Drain-Source Diode F	Forward Current $V_{GS} = 0 V, I_S = 1.7 A$ $V_{GS} = 0 V, I_S = 7.3 A,$ $dI_F / dt = 100 A/\mu s$	(Note 4)		  70 140	6 1	.8 .5 



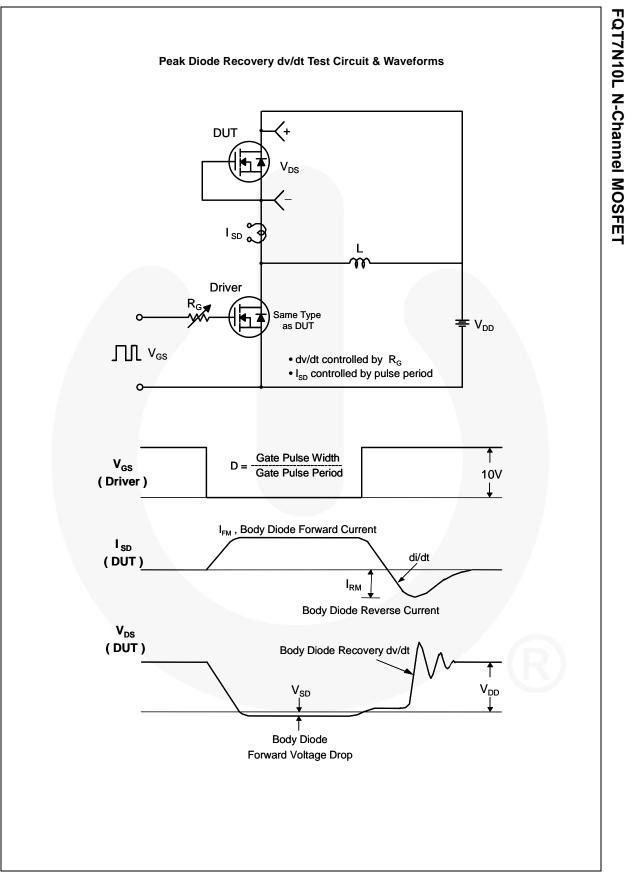
www.fairchildsemi.com



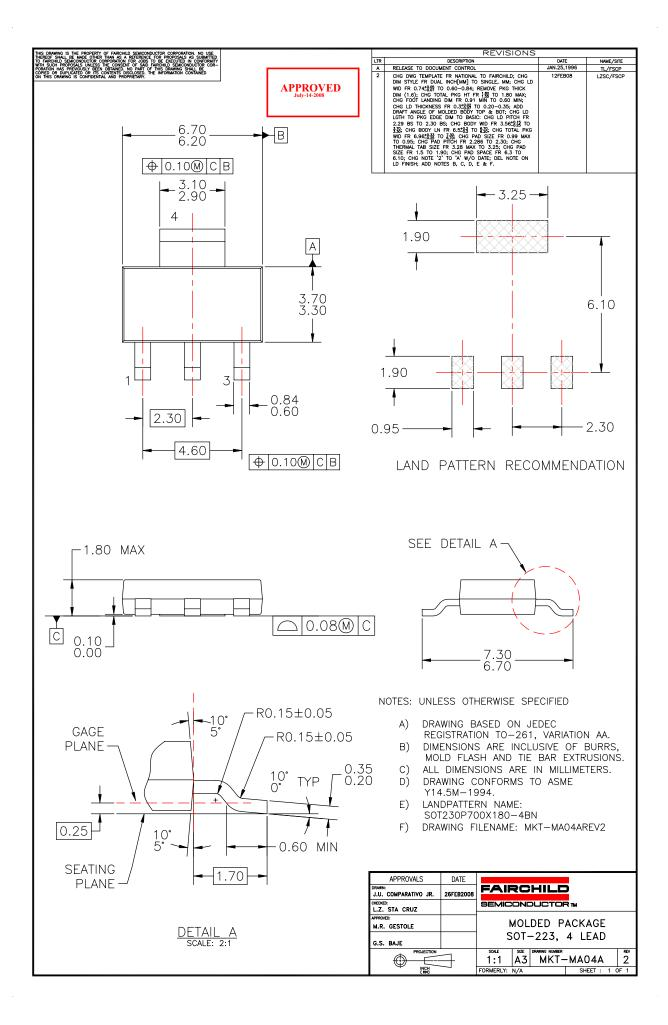


©2001 Fairchild Semiconductor Corporation FQT7N10L Rev. 1.3

www.fairchildsemi.com



www.fairchildsemi.com





\* Trademarks of System General Corporation, used under license by Fairchild Semiconductor.

### DISCLAIMER

FAIRCHILD SEMICONDUCTOR RESERVES THE RIGHT TO MAKE CHANGES WITHOUT FURTHER NOTICE TO ANY PRODUCTS HEREIN TO IMPROVE RELIABILITY, FUNCTION, OR DESIGN. TO OBTAIN THE LATEST, MOST UP-TO-DATE DATASHEET AND PRODUCT INFORMATION, VISIT OUR WEBSITE AT <u>HTTP://WWW.FAIRCHILDSEMI.COM</u>, FAIRCHILD DOES NOT ASSUME ANY LIABILITY ARISING OUT OF THE APPLICATION OR USE OF ANY PRODUCT OR CIRCUIT DESCRIBED HEREIN; NEITHER DOES IT CONVEY ANY LICENSE UNDER ITS PATENT RIGHTS, NOR THE RIGHTS OF OTHERS. THESE SPECIFICATIONS DO NOT EXPAND THE TERMS OF FAIRCHILD'S WORLDWIDE TERMS AND CONDITIONS, SPECIFICALLY THE WARRANTY THEREIN, WHICH COVERS THESE PRODUCTS.

#### AUTHORIZED USE

Unless otherwise specified in this data sheet, this product is a standard commercial product and is not intended for use in applications that require extraordinary levels of quality and reliability. This product may not be used in the following applications, unless specifically approved in writing by a Fairchild officer: (1) automotive or other transportation, (2) military/aerospace, (3) any safety critical application – including life critical medical equipment – where the failure of the Fairchild product reasonably would be expected to result in personal injury, death or property damage. Customer's use of this product is subject to agreement of this Authorized Use policy. In the event of an unauthorized use of Fairchild's product, Fairchild accepts no liability in the event of product failure. In other respects, this product shall be subject to Fairchild's Worldwide Terms and Conditions of Sale, unless a separate agreement has been signed by both Parties.

### ANTI-COUNTERFEITING POLICY

Fairchild Semiconductor Corporation's Anti-Counterfeiting Policy. Fairchild's Anti-Counterfeiting Policy is also stated on our external website, www.fairchildsemi.com, under Terms of Use

Counterfeiting of semiconductor parts is a growing problem in the industry. All manufacturers of semiconductor products are experiencing counterfeiting of their parts. Customers who inadvertently purchase counterfeit parts experience many problems such as loss of brand reputation, substandard performance, failed applications, and increased cost of production and manufacturing delays. Fairchild is taking strong measures to protect ourselves and our customers from the proliferation of counterfeit parts. Fairchild strongly encourages customers to purchase Fairchild parts either directly from Fairchild or from Authorized Fairchild Distributors who are listed by country on our web page cited above. Products customers buy either from Fairchild directly or from Authorized Fairchild Distributors are genuine parts, have full traceability, meet Fairchild's quality standards for handling and storage and provide access to Fairchild's full range of up-to-date technical and product information. Fairchild and our Authorized Distributors will stand behind all warranties and will appropriately address any warranty issues that may arise. Fairchild will not provide any warranty coverage or other assistance for parts bought from Unauthorized Sources. Fairchild is committed to combat this global problem and encourage our customers to do their part in stopping this practice by buying direct or from authorized distributors.

### PRODUCT STATUS DEFINITIONS

Definition of Terms				
Datasheet Identification	Product Status	Definition		
Advance Information	Formative / In Design	Datasheet contains the design specifications for product development. Specifications may change in any manner without notice.		
Preliminary	First Production	Datasheet contains preliminary data; supplementary data will be published at a later date. Fairchild Semiconductor reserves the right to make changes at any time without notice to improve design.		
No Identification Needed	Full Production	Datasheet contains final specifications. Fairchild Semiconductor reserves the right to make changes at any time without notice to improve the design.		
Obsolete	Not In Production	Datasheet contains specifications on a product that is discontinued by Fairchild Semiconductor. The datasheet is for reference information only.		

Rev. 177