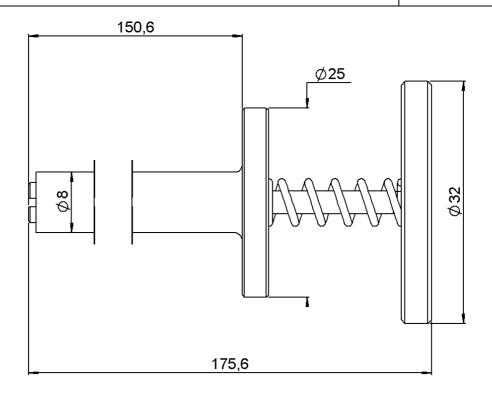
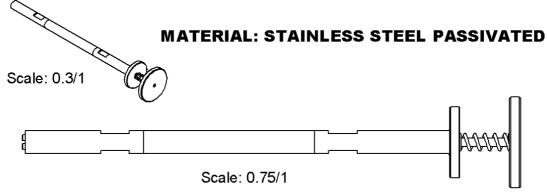
SMP DISENGAGEMENT TOOL

R282.918.120

FOR R222705

Series : **OUT**





Issue: 0327 A
In the effort to improve our products, we reserve the right to make changes judged to be necessary.



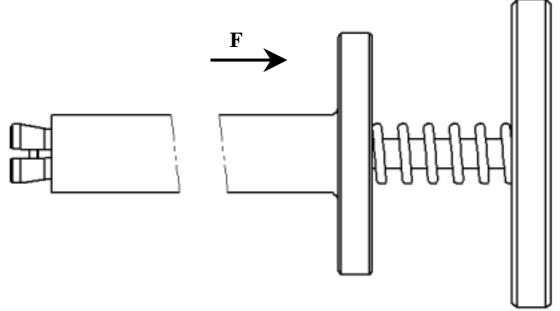
SMP DISENGAGEMENT TOOL

FOR R222705

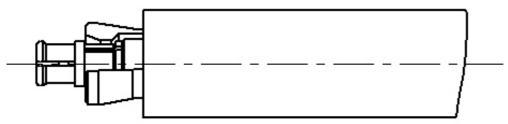
R282.918.120

Series : **OUT**

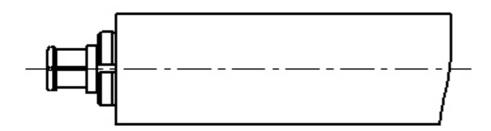
-1- Push in F direction to open the tool.



-2- Place the adaptor into the tool until it bottoms against.



-3- Push on the adaptor, and release the smallest tool diameter. (the force to fixe the adaptor is applied by a spring).



-Push on the biggest tool diameter to place the adaptor.

-To remove the adaptator, pull off on the biggest tool diameter.

Issue: 0327 A

In the effort to improve our products, we reserve the right to make changes judged to be necessary.

