

Vishay High Power Products

Standard Recovery Diodes (Stud Version), 150 A



DO-205AA (DO-8)

FEATURES

- · Alloy diode
- · High current carrying capability
- High surge current capabilities
- Stud cathode and stud anode version
- · RoHS compliant
- Designed and qualified for industrial level

TYPICAL APPLICATIONS

- · Battery chargers
- Welders
- · Machine tool controls
- · High power drives
- Medium traction applications
- · Freewheeling diodes

PRODUCT SUMMARY				
I _{F(AV)}	150 A			

MAJOR RATINGS AND CHARACTERISTICS				
PARAMETER	TEST CONDITIONS	VALUES	UNITS	
		150	А	
I _{F(AV)}	T _C	150	°C	
I _{F(RMS)}		235	А	
I _{FSM}	50 Hz	3570	Δ	
	60 Hz	3740	A	
l ² t	50 Hz	64	kA ² s	
1-1	60 Hz	58	KA-S	
V _{RRM}	Range	100 to 600	V	
T_J		- 40 to 200	°C	

ELECTRICAL SPECIFICATIONS

VOLTAGE RATINGS					
TYPE NUMBER	VOLTAGE CODE	V _{RRM} , MAXIMUM REPETITIVE PEAK REVERSE VOLTAGE V	V _{RSM} , MAXIMUM NON-REPETITIVE PEAK REVERSE VOLTAGE V	I _{RRM} MAXIMUM AT T _J = 175 °C mA	
	10	100	200		
45L(R)	20	200	300		
150K(R) 150KS(R)	30	300	400	35	
	40	400	500		
	60	600	720		

Document Number: 93489 Revision: 21-May-08

Vishay High Power Products Standard Recovery Diodes (Stud Version), 150 A



FORWARD CONDUCTION						
PARAMETER	SYMBOL	TEST CONDITIONS		VALUES	UNITS	
Maximum average forward current	I _{F(AV)}	180° conduction, half sine wave		150	A	
at case temperature	, ,				150	°C
Maximum RMS forward current	I _{F(RMS)}	DC at 142 °C case temperature		235		
		t = 10 ms	No voltage	Sinusoidal half wave, initial $T_J = T_J$ maximum	3570	A kA ² s
Maximum peak, one cycle forward,		t = 8.3 ms	reapplied		3740	
non-repetitive surge current	I _{FSM}	t = 10 ms	100 % V _{BBM}		3000	
		t = 8.3 ms	reapplied		3140	
Maximum I ² t for fusing		t = 10 ms	No voltage		64	
	l ² t	t = 8.3 ms	reapplied		58	
		t = 10 ms	100 % V _{RRM}		45	
		t = 8.3 ms	reapplied		41	
Maximum I ² √t for fusing	I ² √t	t = 0.1 to 10 ms, no voltage reapplied		640	kA²√s	
Low level value of threshold voltage	V _{F(TO)1}	(16.7 % x π x I _{F(AV)} < I < π x I _{F(AV)}), T _J = T _J maximum		0.67	V	
High level value of threshold voltage	V _{F(TO)2}	$(I > \pi \times I_{F(AV)}), T_J = T_J \text{ maximum}$		0.83	V	
Low level value of forward slope resistance	r _{f1}	(16.7 % x π x I _{F(AV)} < I < π x I _{F(AV)}), T _J = T _J maximum		1.42	 0	
High level value of forward slope resistance	r _{f2}	$(I > \pi \times I_{F(AV)}), T_J = T_J \text{ maximum}$		0.91	mΩ	
Maximum forward voltage drop	V_{FM}	$I_{pk} = 471 \text{ A}, T_J = 25 \text{ °C}, t_p = 10 \text{ ms sinusoidal wave}$ 1.33		1.33	V	

PARAMETER		SYMBOL	TEST CONDITIONS	VALUES	UNITS
Maximum junction operating and storage temperature range		T _J , T _{Stg}		- 40 to 200	°C
Maximum thermal resistance, junction to case		R _{thJC}	DC operation	0.25	K/W
Maximum thermal resistance, case to heatsink		R _{thCS}	Mounting surface, smooth, flat and greased	0.10	
	minimum		Not lubricated threads	14.1 (125)	N ⋅ m (lbf ⋅ in)
Mounting torque45L	maximum		Not lubricated tirreads	17.0 (150)	
	minimum		Lubricated threads	12.2 (108)	
	maximum		Lubricated tirreads	15.0 (132)	
minimur			Not lubricated threads	11.3 (100)	
Mounting torque	maximum		Not lubricated tirreads	14.1 (125)	N ⋅ m (lbf ⋅ in)
150K — 150KS <u> </u>	minimum		Lubricated threads	9.5 (85)	
	maximum		Lubricated timeads	12.5 (110)	
Approximate weight				100	g
				3.5	OZ.
				DO-205AC	(DO-30)
Case style	150K-A		See dimensions - link at the end of datasheet	DO-205AA	A (DO-8)
	150KS			B-42	

Standard Recovery Diodes Vishay High Power Products (Stud Version), 150 A

△R _{thJC} CONDUCTION					
CONDUCTION ANGLE	SINUSOIDAL CONDUCTION	RECTANGULAR CONDUCTION	TEST CONDITIONS	UNITS	
180°	0.031	0.023			
120°	0.038	0.040			
90°	0.048	0.053	$T_J = T_J$ maximum	K/W	
60°	0.071	0.075			
30°	0.120	0.121			

Note

[•] The table above shows the increment of thermal resistance RthJC when devices operate at different conduction angles than DC

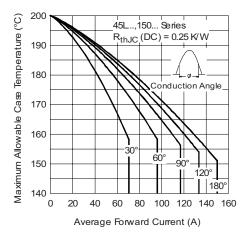


Fig. 1 - Current Ratings Characteristics

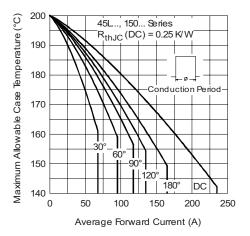


Fig. 2 - Current Ratings Characteristics

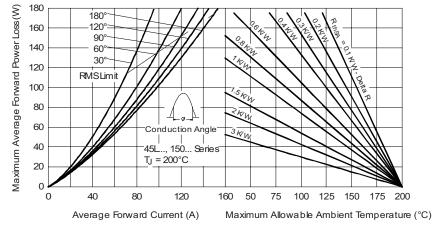


Fig. 3 - Forward Power Loss Characteristics

Document Number: 93489 Revision: 21-May-08

Vishay High Power Products Standard Recovery Diodes (Stud Version), 150 A



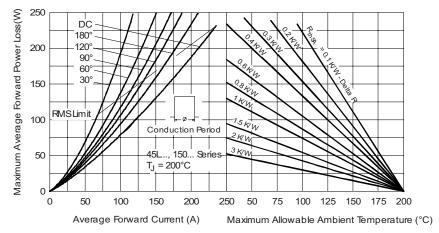


Fig. 4 - Forward Power Loss Characteristics

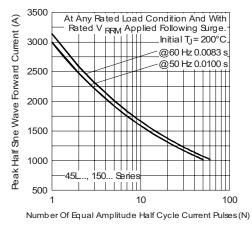


Fig. 5 - Maximum Non-Repetitive Surge Current

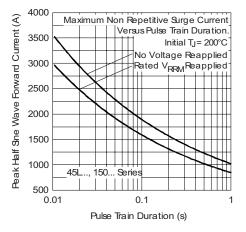


Fig. 6 - Maximum Non-Repetitive Surge Current

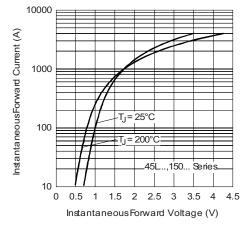


Fig. 7 - Forward Voltage Drop Characteristics

Standard Recovery Diodes (Stud Version), 150 A Vishay High Power Products

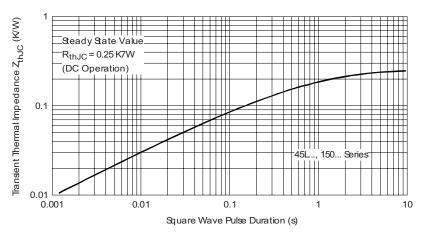
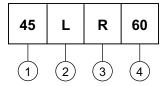


Fig. 8 - Thermal Impedance Z_{thJC} Characteristics

ORDERING INFORMATION TABLES

Device code



1 - 45 = Standard version

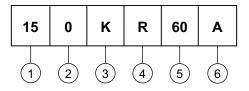
2 - L = Essential part number

R = Stud reverse polarity (anode to stud)

None = Stud normal polarity (cathode to stud)

- Voltage code x 10 = V_{RRM} (see Voltage Ratings table)

Device code



1 - 15 = Essential part number

2 - 0 = Standard device

3 - Case style:

K = DO-205AA (DO-8)

KS = B-42

- R = Stud reverse polarity (anode to stud)

None = Stud normal polarity (cathode to stud)

Voltage code x 10 = V_{RRM} (see Voltage Ratings table)

6 - A = Essential part number for 150K (omitted for 150KS)

Note: For metric device M12 x 1.75 contact factory

LINKS TO RELATED DOCUMENTS		
Dimensions http://www.vishay.com/doc?95314		

Document Number: 93489 Revision: 21-May-08





Vishay

Disclaimer

ALL PRODUCT, PRODUCT SPECIFICATIONS AND DATA ARE SUBJECT TO CHANGE WITHOUT NOTICE TO IMPROVE RELIABILITY, FUNCTION OR DESIGN OR OTHERWISE.

Vishay Intertechnology, Inc., its affiliates, agents, and employees, and all persons acting on its or their behalf (collectively, "Vishay"), disclaim any and all liability for any errors, inaccuracies or incompleteness contained in any datasheet or in any other disclosure relating to any product.

Vishay makes no warranty, representation or guarantee regarding the suitability of the products for any particular purpose or the continuing production of any product. To the maximum extent permitted by applicable law, Vishay disclaims (i) any and all liability arising out of the application or use of any product, (ii) any and all liability, including without limitation special, consequential or incidental damages, and (iii) any and all implied warranties, including warranties of fitness for particular purpose, non-infringement and merchantability.

Statements regarding the suitability of products for certain types of applications are based on Vishay's knowledge of typical requirements that are often placed on Vishay products in generic applications. Such statements are not binding statements about the suitability of products for a particular application. It is the customer's responsibility to validate that a particular product with the properties described in the product specification is suitable for use in a particular application. Parameters provided in datasheets and/or specifications may vary in different applications and performance may vary over time. All operating parameters, including typical parameters, must be validated for each customer application by the customer's technical experts. Product specifications do not expand or otherwise modify Vishay's terms and conditions of purchase, including but not limited to the warranty expressed therein.

Except as expressly indicated in writing, Vishay products are not designed for use in medical, life-saving, or life-sustaining applications or for any other application in which the failure of the Vishay product could result in personal injury or death. Customers using or selling Vishay products not expressly indicated for use in such applications do so at their own risk and agree to fully indemnify and hold Vishay and its distributors harmless from and against any and all claims, liabilities, expenses and damages arising or resulting in connection with such use or sale, including attorneys fees, even if such claim alleges that Vishay or its distributor was negligent regarding the design or manufacture of the part. Please contact authorized Vishay personnel to obtain written terms and conditions regarding products designed for such applications.

No license, express or implied, by estoppel or otherwise, to any intellectual property rights is granted by this document or by any conduct of Vishay. Product names and markings noted herein may be trademarks of their respective owners.

Revision: 11-Mar-11