

Ferrite Components for the Electronics Industry Fair-Rite Products Corp. PO Box J,One Commercial Row, Wallkill, NY 12589-0288 Phone: (888) 324-7748 www.fair-rite.com

#### Fair-Rite Product's Catalog Part Data Sheet. 9677182008 Printed: 2015-02-12



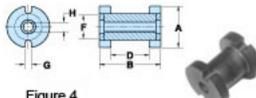


Figure 4

Part Number:	9677182008
Frequency Range:	Power Applications
Description:	77 BOBBIN 3PC. ASSEMBLY COATED
Application:	Inductive Components
Where Used:	Open Magnetic Circuit
Part Type:	Bobbins

#### **Mechanical Specifications**

Weight: 13.000 (g)

#### Part Type Information

Bobbins are an economical and well-proven core design for many applications where relatively low but stable inductance values are required.

-For higher frequency designs, use small bobbins in 43 material.

-For power applications, bobbins in 77 material are specified for AL and dc bias limits.

-Bobbins in Figures 2-5 can be supplied with a uniform coating of thermo-set plastic coating which can withstand a minimum breakdown of 500Vrms. This coating will change the dimensions a maximum of 0.5mm (.020"). The last digit of the thermo-set plastic coated part is an '8'.

-The listed dimensions are for assembled bobbins without thermo-set plastic.

-Bobbins are tested for AL value at 1kHz < 10 gauss.

-For any bobbin requirement not listed in the catalog, please contact our customer service group for availability and pricing.

-Explanation of Part Numbers: Digits 1&2 = product class, 3&4 = material grade, last digit 8 = coated bobbin.

Fair-Rite Products Corp. Your Signal Solution<sub>®</sub>

# Ferrite Components for the Electronics Industry

Fair-Rite Products Corp. PO Box J.One Commercial Row, Wallkill, NY 12589-0288 Phone: (888) 324-7748 www.fair-rite.com

#### Fair-Rite Product's Catalog Part Data Sheet, 9677182008 Printed: 2015-02-12



### **Mechanical Specifications**

Dim	mm	mm	nominal	inch
		tol	inch	misc.
А	18.95	Max	0.746	Max
В	21.20	Max	0.834	Max
С	-	-	-	-
D	11.70	Min	0.461	Min
Е	-	-	-	-
F	11.80	Max	0.464	Max
G	1.70	Min	0.067	Min
Н	2.60	Min	0.103	Min
J	-	-	-	-
К	-	-	-	-

### **Electrical Specifications**

Typical Impedance (Ω)		
Electrical Properties		
A <sub>L</sub> (nH)	66 ±10%	
A <sub>L</sub> min. @ NI (At)	56 - 400	
N/AWG	50/20	
A <sub>w</sub> (cm²)	0.36 Min	

## Land Patterns

$\vee$	W	Х	Υ	Z
	ref			
-	-	-	-	-
-	-	-	-	-

#### Winding Information

Turns	Wire	1st Wire	2nd Wire
Tested	Size	Length	Length
-	-	-	-

#### **Reel Information**

Tape Width	Pitch	Parts 7 "	Parts 13 "	Parts 14 "
mm	mm	Reel	Reel	Reel
-	-	-	-	-

#### Package Size

Pk	g Size
-	
(-)	

#### **Connector Plate**

# Holes	# Rows
-	-

Legend

+ Test frequency

Preferred parts, the suggested choice for new designs, have shorter lead times and are more readily available.

The column H(Oe) gives for each bead the calculated dc bias field in oersted for 1 turn and 1 ampere direct current. The actual dc H field in the application is this value of H times the actual NI (ampere-turn) product. For the effect of the dc bias on the impedance of the bead material, see figures 18-23 in the application note How to choose Ferrite Components for EMI Suppression.

A ½ turn is defined as a single pass through a hole.

LI/A - Core Constant

A<sub>e</sub>: Effective Cross-Sectional Area

 $A_{I}$  - Inductance Factor  $\left(\frac{L}{N^{2}}\right)$ 

N/AWG - Number of Turns/Wire Size for Test Coil

I e: Effective Path Length

V<sub>e</sub>: Effective Core Volume

NI - Value of dc Ampere-turns




Fair-Rite Product's Catalog Part Data Sheet, 9677182008 Printed: 2015-02-12



# **Ferrite Material Constants**

Specific Heat	0.25 cal/g/ºC
Thermal Conductivity	3.5 - 4.5 mW/cm - °C
Coefficient of Linear Expansion	8 - 10x10 <sup>-6</sup> /ºC
Tensile Strength	4.9 kgf/mm <sup>2</sup>
Compressive Strength	42 kgf/mm <sup>2</sup>
Young's Modulus	15x10 <sup>3</sup> kgf/mm <sup>2</sup>
Hardness (Knoop)	650
Specific Gravity	$\approx$ 4.7 g/cm <sup>3</sup>
The above quoted properties are typical for Fair-Rit	e MnZn and NiZn ferrites.

See next page for further material specifications.



Fair-Rite Products Corp. PO Box J,One Commercial Row, Wallkill, NY 12589-0288 Phone: (888) 324-7748 www.fair-rite.com

A MnZn ferrite for use in a wide range of high and low flux density inductive designs for frequencies up to 100 kHz.

Pot cores, E&I cores, U cores, rods, toroids, and bobbins are all available in 77 material.

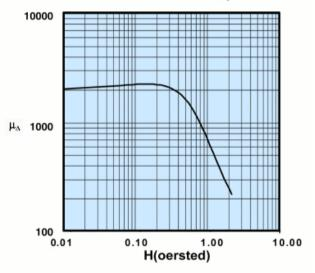
# Fair-Rite Product's Catalog Part Data Sheet, 9677182008 Printed: 2015-02-12



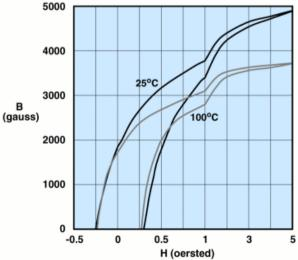
#### 77 Material Characteristics:

Property	Unit	Symbol	Value
Initial Permeability @ B < 10 gauss		μ	2000
Flux Density	gauss	в	4900
@ Field Strength	oersted	н	5
Residual Flux Density	gauss	B,	1800
Coercive Force	oersted	Hc	0.30
Loss Factor	10-6	tan δ/μ,	15
@ Frequency	MHz		0.1
Temperature Coefficient of Initial Permeability (20 -70°C)	%/°C		0.7
Curie Temperature	°C	To	>200
Resistivity	Ωcm	ρ	1x10 <sup>2</sup>

#### Incremental Permeability vs. H



Hysteresis Loop

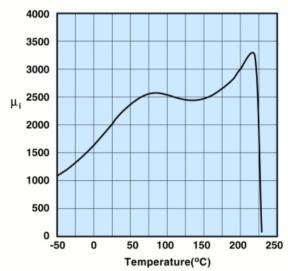


# ¯μ's 1000

μ's, μ"s μ", 100 10 104 105 106 107 Frequency (Hz)

> Measured on an 18/10/6mm toroid using the HP 4284A and the HP 4291A.

#### Initial Permeability vs. Temperature



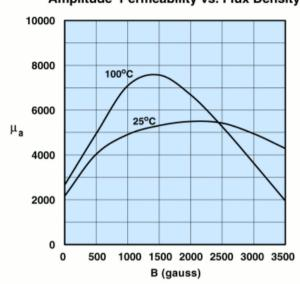
Measured on an 18/10/6mm toroid at 100kHz.

Measured on an 18/10/6mm toroid at 10kHz.

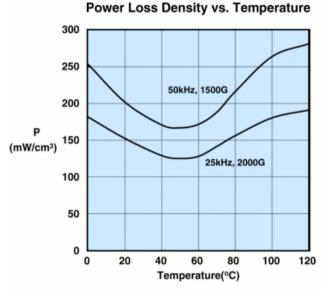
#### **Complex Permeability vs. Frequency**

10000

# Fair-Rite Products Corp. Your Signal Solution Ferrite Components for the Electronics Industry Fair-Rite Products Corp. PO Box J.One Commercial Row, Wallkill, NY 12589-0288 Phone: (888) 324-7748 www.fair-rite.com

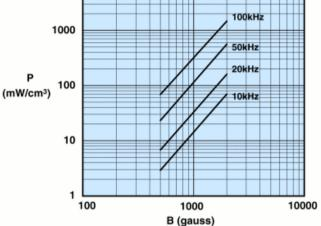


Measured on an 18/10/6mm toroid at 10kHz.



Measured on an 18/10/6mm toroid using the Clarke Hess 258 VAW.

#### Fair-Rite Product's Catalog Part Data Sheet, 9677182008 Printed: 2015-02-12 Printed:



Measured on an 18/10/6mm toroid using the Clarke Hess 258 VAW at 100°C

6000 5000 4000 в (gauss) 3000 2000 1000 n -25 0 25 50 75 100 125 Temperature (°C)

Measured on an 18/10/6mm toroid at 10kHz and H=5 oersted.

Flux Density vs. Temperature