Product datasheet Characteristics

XUSL4E30H181N





Main

Wall				
Range of product	Preventa Safety detection			
Product or component type	Safety light curtain type 4			
Device short name	XUSL4E			
Output type	2 safety outputs OSSD solid-state PNP (integrated arc suppression)			
Product specific application	For hand protection			
Minimum object diameter for detection	1.18 in (30 mm)			
[Sn] nominal sensing distance	012 m by cabling 04 m by cabling			
Height protected	71.26 in (1810 mm)			
Number of beams	91			
Type of start	Automatic Manual			
Control type	Selected by wiring			

Complementary

Detection system	Transmitter-receiver system			
Response time	22 ms			
Kit composition	Adjustable mounting bracket(s) 1 receiver(s) 1 transmitter(s) 1 user guide with certificate of conformity on CD-ROM			
[EAA] effective aperture angle	+/- 2.5 ° at 3 m			
Emission	IR LED (λ = 950 nm)			
[Us] rated supply voltage	24 V DC (+/- 20 %)			
Supply	Power supply must meet requirements of IEC 61496-1 Power supply must meet requirements of IEC 60204-1			
[le] rated operational current	2 A			
Current consumption	42 mA no-load (transmitter) 83 mA no-load (receiver) 42 mA (transmitter) 900 mA with maximum load (receiver)			
Output current limits	0.4 Afor safety outputs OSSD			
Output voltage	24 V			
Output circuit type	DC			
Voltage drop	<= 0.5 V			
Local signalling	1 multi-colour LED (transmitter) 2 dual colour LEDs (receiver)			
Electrical connection	1 male connector M12 5 pins (transmitter) 1 male connector M12 8 pins (receiver)			
Function available	Test Muting through external safety module XPSLCMUT1160 LED display of operating modes and faults			
Marking	CE			
Material	Casing : aluminium Front panel: polycarbonate End caps: polypropylene			
Housing colour	RAL 3000: red			
Fixing mode	By fixing brackets			
Product weight	7.28 lb(US) (3.3 kg)			



Environment

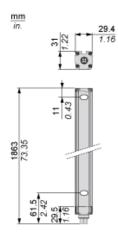
directives	89/336/EEC - electromagnetic compatibility 2002/96/EC - WEEE directive 2002/95/EC - RoHS directive 98/37/EEC - machinery 89/655/EEC - work equipment			
product certifications	CE CULus TÜV SIL 3 conforming to IEC 61508 Type 4 conforming to IEC 61496-1 SILCL 3 conforming to IEC 62061 Category 4 conforming to EN/ISO 13849-1 PL = e conforming to EN/ISO 13849-1			
safety level				
environmental characteristic	Resistance to light disturbance conforming to EN/IEC 61496-2			
service life	20 yr			
safety reliability data	PFHd = 2.02E-8 1/h conforming to IEC 61508			
ambient air temperature for operation	-22131 °F (-3055 °C) 14131 °F			
ambient air temperature for storage	-31158 °F (-3570 °C) -13158 °F			
relative humidity	095 % without condensation			
IP degree of protection	IP65 IP67			
shock resistance	10 gn 16 ms conforming to IEC 61496-1			
vibration resistance	0.35 +/- 0.05 mm (f = 1055 Hz) conforming to IEC 61496-1			

Offer Sustainability

Green Premium product	Green Premium product		
Compliant - since 1425 - Schneider Electric declaration of conformity	Compliant - since 1425 - Schneider Electric declaration of conformity		
Reference not containing SVHC above the threshold	Reference not containing SVHC above the threshold		
Available	Available		
Available	Available		
WARNING: This product can expose you to chemicals including:	WARNING: This product can expose you to chemicals including:		
Diisononyl phthalate (DINP), which is known to the State of California to cause cancer, and	Diisononyl phthalate (DINP), which is known to the State of California to cause cancer, and		
Di-isodecyl phthalate (DIDP), which is known to the Stat of California to cause birth defects or other reproductive harm.	eDi-isodecyl phthalate (DIDP), which is known to the State of California to cause birth defects or other reproductive harm.		

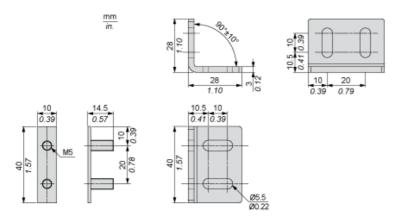
For more information go to www.p65warnings.ca.gov For more information go to www.p65warnings.ca.gov

Dimensions

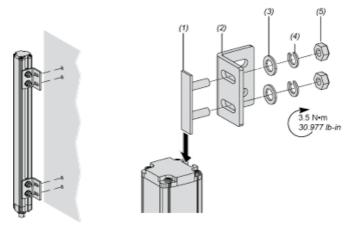




Brackets Dimensions



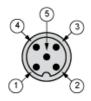
Mounting and Clearance



- (1) Insert
- (2) Bracket
- (3) Washer
- (4) Spring washer
- (5) Nut

Wiring Diagrams

Transmitter Connections



- (1) +24 Vdc
- (2) Configuration_0
- (3) 0 Vdc
- (4) Configuration_1

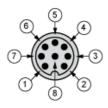
(5) FE

Transmitter configurations and operating modes

	High range option	Low range option	Transmitter in Test state	Forbidden wiring
Pin 4 : Configuration_1	24 V	0 V	0 V	24 V
Pin 2 : Configuration_0	0 V	24 V	0 V	24 V



Receiver Connections

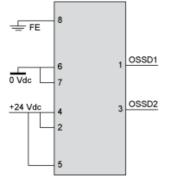


- (1) OSSD1
- (2) + 24 ∨(3) OSSD2
- (4) Configuration_A
- (5) K1_K2 Feeback/Restart
- (6) Configuration_B
- (7) 0 Vdc
- (8) FE

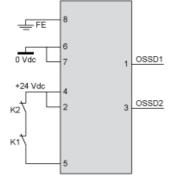
Receiver Configurations and Operating Modes

Automatic Start/Restart

Without External Device Monitoring (EDM) feedback loop

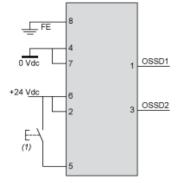


With External Device Monitoring (EDM) feedback loop



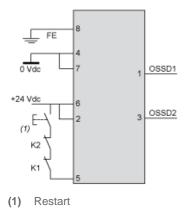
Manual Start/Restart

Without External Device Monitoring (EDM) feedback loop



(1) Restart With External Device Monitoring (EDM) feedback loop





Connecting to a Safety Interface



1: Click on Download & Documents

2: Click on Application solutions

To have all connection schematics concerning our safety module, select "download and document" and download the file "Safety light curtains association with safety interfaces"

