



- PC Board Mountable Pressure Sensor
- 0-60 mV Output
- Gage and Absolute
- Low Cost



DESCRIPTION

The MS1471 is a piezoresistive silicon pressure sensor packaged in a surface mount configuration. It is intended for high volume applications where small size, light weight, low cost, and compatibility with automated assembly equipment are required. Offset and span are calibrated at room temperature for OEMs requiring higher accuracies.

The pressure sensor is available with a gage or absolute pressure sensing chip that is attached to a surface mountable ceramic substrate. A plastic cap is attached to the ceramic substrate, protecting the chip and providing the pressure port.

The devices are shipped in plastic anti-static shipping tubes for use with automated production equipment. The drawing shows a standard tube version. Ports are also available with a narrow hole or a large hole to interface with the pressure media.

FEATURES

- Surface Mount Package
- ±0.25% Pressure Non Linearity
- 3 Pressure Port Options
- Solid State Reliability
- Low Power

APPLICATIONS

- Altitude Measurement
- Barometric Pressure
- Medical Instrumentation
- Consumer Appliances
- Tire Pressure

STANDARD RANGES

Range	psia	psig
0 to 5		W, N, T
0 to 15	W, N, T	W, N, T
0 to 30	W, N, T	W, N, T
0 to 50	W, N, T	W, N, T
0 to 100	W, N, T	W, N, T
0 to 250	W, N	
0 to 500	W, N	

Port Options:

W = Wide Hole (Gel Fill option available), N = Narrow Hole, T = Tube



PERFORMANCE SPECIFICATIONS

Supply Voltage: 5 Vdc

Ambient Temperature: 25°C (unless otherwise specified)

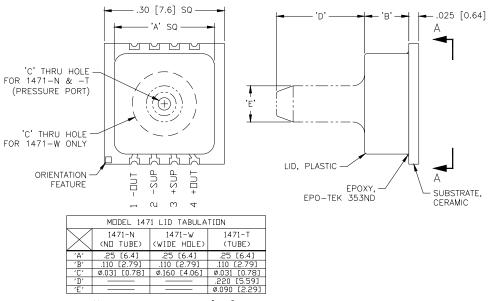
PARAMETERS	MIN	TYP	MAX	UNITS	NOTES	
Sensitivity	10	13	16	mV/V	1	
Zero Pressure Output	-0.5		0.5	mV/V	2	
Pressure Non Linearity	-0.25		0.25	%Span	3	
Pressure Hysteresis	-0.1		0.1	%Span		
Input Resistance	3500		25k	Ω		
Output Resistance	3500	5000	6000	Ω		
Thermal Hysteresis – Zero	-0.2		0.2	%Span	4	
Supply Voltage		5.0	12.0	Vdc		
Response Time (10% to 90%)		1.0		mS	5	
Output Noise (10Hz to 1kHz)		1.0		μV p-p		
Long Term Stability (Offset & Span)		0.5		%Span	6	
Pressure Overload			3X	Rated	7	
Operating Temperature	-40		+125	°C		
Storage Temperature	-50		+150	°C		
Weight			0.3	grams		
Soldering Temperature	250°C Max 5 S	ec.			8	
Media		Non-Corrosive Dry Gases Compatible with Silicon, Pyrex, RTV, Gold, LCP (Liquid Crystal Polymer), and Aluminum				

Notes

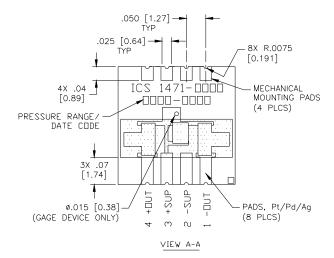
- 1. Ratiometric to supply voltage.
- 2. For absolute pressure devices, offset limit will be ±5mV/V.
- 3. Best fit straight line.
- 4. Over the temperature range 0-50°C with respect to 25°C.
- 5. For a zero-to-full scale pressure step change.
- 6. Long term stability over a one year period with constant voltage and temperature.
- 7. For sensors above 100 psi, the entire sensor is required to be inside the pressure chamber.
- 8. For mounting instructions, please refer to the application note "Mounting Instructions for SMT Pressure Sensors."



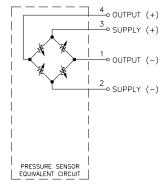
DIMENSIONS



ALL DIMENSIONS ARE IN INCHES [mm]

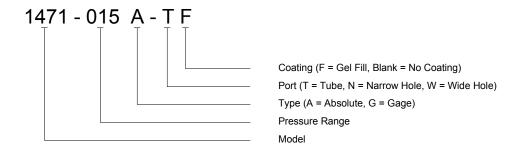


CONNECTIONS





ORDERING INFORMATION



NORTH AMERICA

Measurement Specialties 45738 Northport Loop West Fremont, CA 94538 Tel: 1-800-767-1888

Fax: 1-510-498-1578

Sales: pfg.cs.amer@meas-spec.com

EUROPE

Measurement Specialties (Europe), Ltd. 26 Rue des Dames 78340 Les Clayes-sous-Bois, France

Tel: +33 (0) 130 79 33 00 Fax: +33 (0) 134 81 03 59

Sales: pfq.cs.emea@meas-spec.com

ASIA

Measurement Specialties (China), Ltd. No. 26 Langshan Road Shenzhen High-Tech Park (North) Nanshan District, Shenzhen 518057 China

Tel: +86 755 3330 5088 Fax: +86 755 3330 5099

Sales: pfg.cs.asia@meas-spec.com

The information in this sheet has been carefully reviewed and is believed to be accurate; however, no responsibility is assumed for inaccuracies. Furthermore, this information does not convey to the purchaser of such devices any license under the patent rights to the manufacturer. Measurement Specialties, Inc. reserves the right to make changes without further notice to any product herein. Measurement Specialties, Inc. makes no warranty, representation or guarantee regarding the suitability of its product for any particular purpose, nor does Measurement Specialties, Inc. assume any liability arising out of the application or use of any product or circuit and specifically disclaims any and all liability, including without limitation consequential or incidental damages. Typical parameters can and do vary in different applications. All operating parameters must be validated for each customer application by customer's technical experts. Measurement Specialties, Inc. does not convey any license under its patent rights nor the rights of others.