

### SURFACE MOUNT DISPLAY

Part Number: ACSA56-51SURKWA Hyper Red

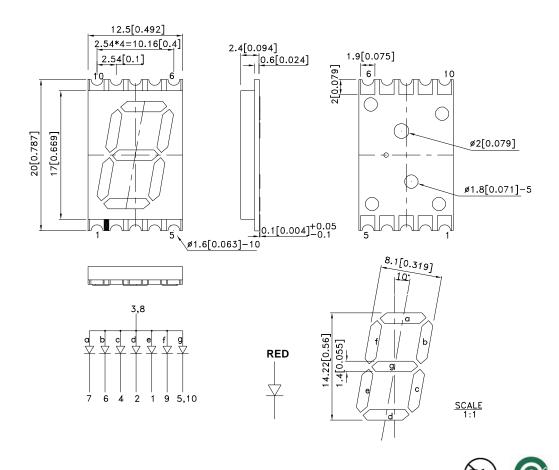
### **Features**

- 0.56 inch digit height.
- Low current operation.
- Excellent character appearance.
- Mechanically rugged.
- Gray face, white segment.
- Package: 400pcs/ reel.
- Moisture sensitivity level : level 2a.
- RoHS compliant.

### Description

The Hyper Red source color devices are made with Al-GaInP on GaAs substrate Light Emitting Diode.

### Package Dimensions& Internal Circuit Diagram



- 1. All dimensions are in millimeters (inches), Tolerance is ±0.25(0.01")unless otherwise noted.
- The specifications, characteristics and technical data described in the datasheet are subject to change without prior notice.
   The gap between the reflector and PCB shall not exceed 0.25mm.

REV NO: V.1A SPEC NO: DSAM7137 DATE: NOV/01/2012 PAGE: 1 OF 5 APPROVED: WYNEC **CHECKED:** Joe Lee DRAWN: F.Cui ERP: 1351000713

### **Selection Guide**

Part No.	Dice	Lens Type	lv (ucd) [1] @ 10mA		Description
		,	Min.	Тур.	·
ACSA56-51SURKWA	Hyper Red (AlGalnP)	White Diffused	14000	36000	Common Anode
			*3600	*8300	

### Electrical / Optical Characteristics at TA=25°C

Symbol	Parameter	Device	Тур.		Max.	Units	Test Conditions
λpeak	Peak Wavelength	Hyper Red	650	*645		nm	IF=20mA
λD [1]	Dominant Wavelength	Hyper Red	630	*630		nm	IF=20mA
Δλ1/2	Spectral Line Half-width	Hyper Red	28			nm	IF=20mA
С	Capacitance	Hyper Red	35			pF	VF=0V;f=1MHz
VF [2]	Forward Voltage	Hyper Red	1.95		2.5	V	IF=20mA
lr	Reverse Current	Hyper Red			10	uA	VR=5V

### Absolute Maximum Ratings at TA=25°C

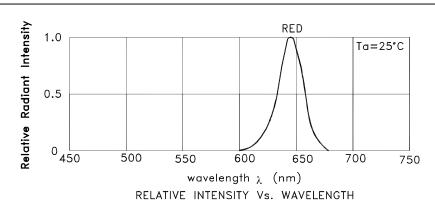
Parameter	Hyper Red	Units	
Power dissipation	75	mW	
DC Forward Current	30	mA	
Peak Forward Current [1]	185	mA	
Reverse Voltage	5	V	
Operating / Storage Temperature	-40°C To +85°C		

1. 1/10 Duty Cycle, 0.1ms Pulse Width.

SPEC NO: DSAM7137 **REV NO: V.1A** DATE: NOV/01/2012 PAGE: 2 OF 5 APPROVED: WYNEC **CHECKED:** Joe Lee DRAWN: F.Cui ERP: 1351000713

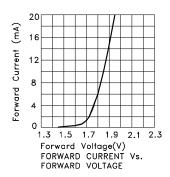
<sup>1.</sup> Luminous intensity/ luminous Flux: +/-15%.
\*Luminous intensity value is traceable to the CIE127-2007 compliant national standards.

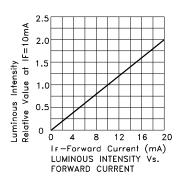
Navelength: +/-1nm.
 Forward Voltage: +/-0.1V.
 \*Wavelength value is traceable to the CIE127-2007 compliant national standards.

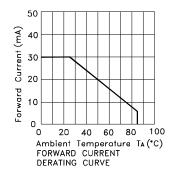


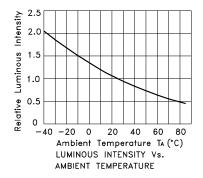
### **Hyper Red**

### ACSA56-51SURKWA



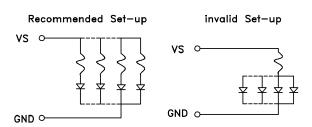






### CIRCUIT DESIGN NOTES

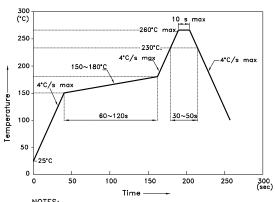
- 1.Protective current—limiting resistors may be necessary to operate the Displays.
- 2.LEDs mounted in parallel should each be placed in series with its own current—limiting resistor.



SPEC NO: DSAM7137 APPROVED: WYNEC REV NO: V.1A CHECKED: Joe Lee DATE: NOV/01/2012 DRAWN: F.Cui PAGE: 3 OF 5 ERP: 1351000713

### ACSA56-51SURKWA

Reflow Soldering Profile For Lead-free SMT Process.



NOTES:

1.We recommend the reflow temperature 245°C(+/-5°C). The maximum soldering temperature should be limited to 260°C.

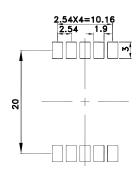
2.Don't cause stress to the epoxy resin while it is exposed to high temperature.

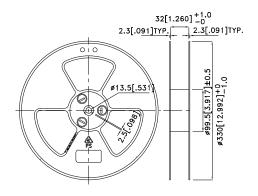
3. Number of reflow process shall be 2 times or less.

## **Recommended Soldering Pattern**

(Units: mm; Tolerance: ± 0.15)

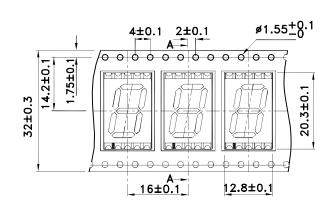
### **Reel Dimension**

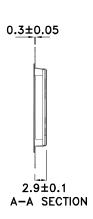




### **Tape Specifications** (Units: mm)

TAPE

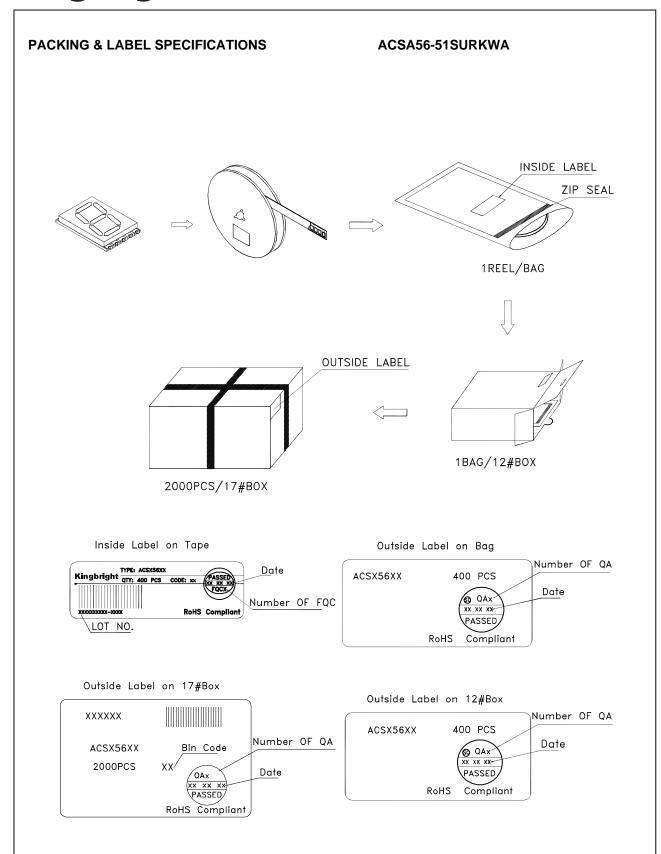




SPEC NO: DSAM7137 **APPROVED: WYNEC** 

**REV NO: V.1A CHECKED:** Joe Lee DATE: NOV/01/2012 DRAWN: F.Cui

PAGE: 4 OF 5 ERP: 1351000713



All design applications should refer to Kingbright application notes available at  $\underline{\text{http://www.KingbrightUSA.com/ApplicationNotes}}$ 

 SPEC NO: DSAM7137
 REV NO: V.1A
 DATE: NOV/01/2012
 PAGE: 5 OF 5

 APPROVED: WYNEC
 CHECKED: Joe Lee
 DRAWN: F.Cui
 ERP: 1351000713