

SURFACE MOUNT DISPLAY

Part Number: ACSA56-51CGKWA Green

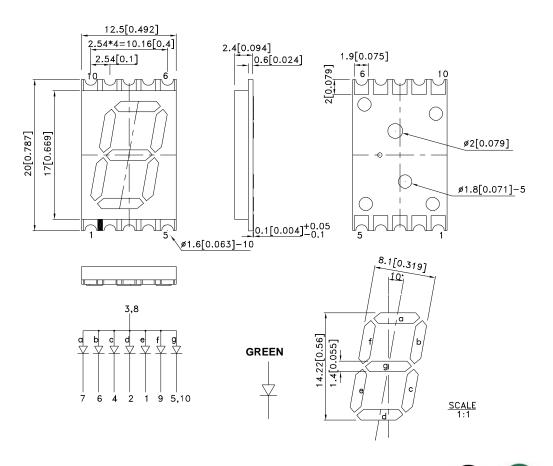
Features

- 0.56 inch digit height.
- Low current operation.
- Excellent character appearance.
- Mechanically rugged.
- Gray face, white segment.
- Package: 400pcs/ reel.
- Moisture sensitivity level : level 2a.
- RoHS compliant.

Description

The Green source color devices are made with AlGaInP on GaAs substrate Light Emitting Diode.

Package Dimensions& Internal Circuit Diagram



- 1. All dimensions are in millimeters (inches), Tolerance is ±0.25(0.01")unless otherwise noted.
- The specifications, characteristics and technical data described in the datasheet are subject to change without prior notice.
 The gap between the reflector and PCB shall not exceed 0.25mm.

REV NO: V.1A SPEC NO: DSAM7134 DATE: NOV/01/2012 PAGE: 1 OF 5 APPROVED: WYNEC **CHECKED:** Joe Lee DRAWN: F.Cui ERP: 1351000710

Selection Guide

Part No.	Dice	Lens Type	lv (ucd) [1] @ 10mA		Description
			Min.	Тур.	•
ACSA56-51CGKWA	Green (AlGalnP)	White Diffused	14000	26000	Common Anode
			*5600	*11000	

Electrical / Optical Characteristics at TA=25°C

Symbol	Parameter	Device	Тур.	Max.	Units	Test Conditions
λpeak	Peak Wavelength	Green	574		nm	IF=20mA
λD [1]	Dominant Wavelength	Green	570		nm	IF=20mA
Δλ1/2	Spectral Line Half-width	Green	20		nm	IF=20mA
С	Capacitance	Green	15		pF	VF=0V;f=1MHz
VF [2]	Forward Voltage	Green	2.1	2.5	V	IF=20mA
IR	Reverse Current	Green		10	uA	V _R =5V

- 1.Wavelength: +/-1nm. 2. Forward Voltage: +/-0.1V.
- 3. Wavelength value is traceable to the CIE127-2007 compliant national standards.

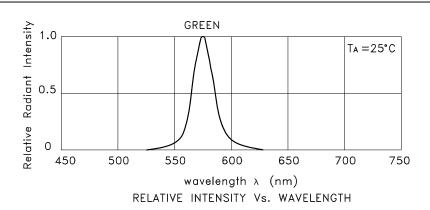
Absolute Maximum Ratings at TA=25°C

Parameter	Green	Units	
Power dissipation	75	mW	
DC Forward Current	30	mA	
Peak Forward Current [1]	150	mA	
Reverse Voltage	5	V	
Operating / Storage Temperature	-40°C To +85°C		

1. 1/10 Duty Cycle, 0.1ms Pulse Width.

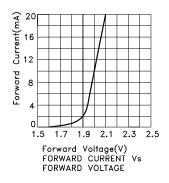
SPEC NO: DSAM7134 **REV NO: V.1A** DATE: NOV/01/2012 PAGE: 2 OF 5 APPROVED: WYNEC **CHECKED:** Joe Lee DRAWN: F.Cui ERP: 1351000710

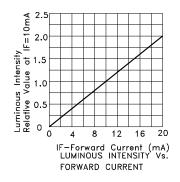
^{1.} Luminous intensity/ luminous Flux: +/-15%.
*Luminous intensity value is traceable to the CIE127-2007 compliant national standards.

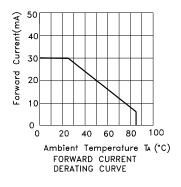


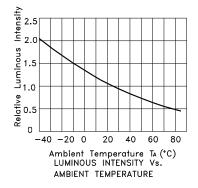
Green

ACSA56-51CGKWA



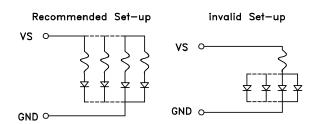






CIRCUIT DESIGN NOTES

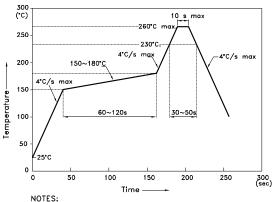
- 1.Protective current—limiting resistors may be necessary to operate the Displays.
- 2.LEDs mounted in parallel should each be placed in series with its own current—limiting resistor.



SPEC NO: DSAM7134 APPROVED: WYNEC REV NO: V.1A CHECKED: Joe Lee DATE: NOV/01/2012 DRAWN: F.Cui PAGE: 3 OF 5 ERP: 1351000710

ACSA56-51CGKWA

Reflow Soldering Profile For Lead-free SMT Process.

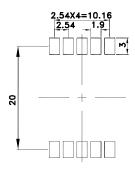


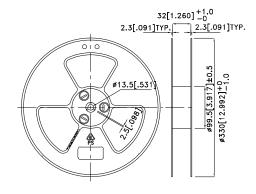
- NOTES:

 1.We recommend the reflow temperature 245°C(+/-5°C).The maximum soldering temperature should be limited to 260°C. 2.Don't cause stress to the epoxy resin while it is exposed to high temperature.
 - 3. Number of reflow process shall be 2 times or less.

Recommended Soldering Pattern (Units: mm; Tolerance: ± 0.15)

Reel Dimension

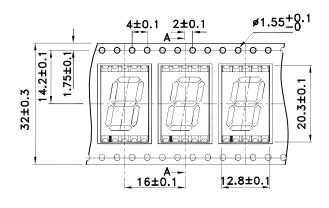


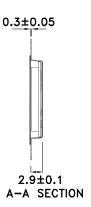


Tape Specifications

(Units: mm)

TAPE

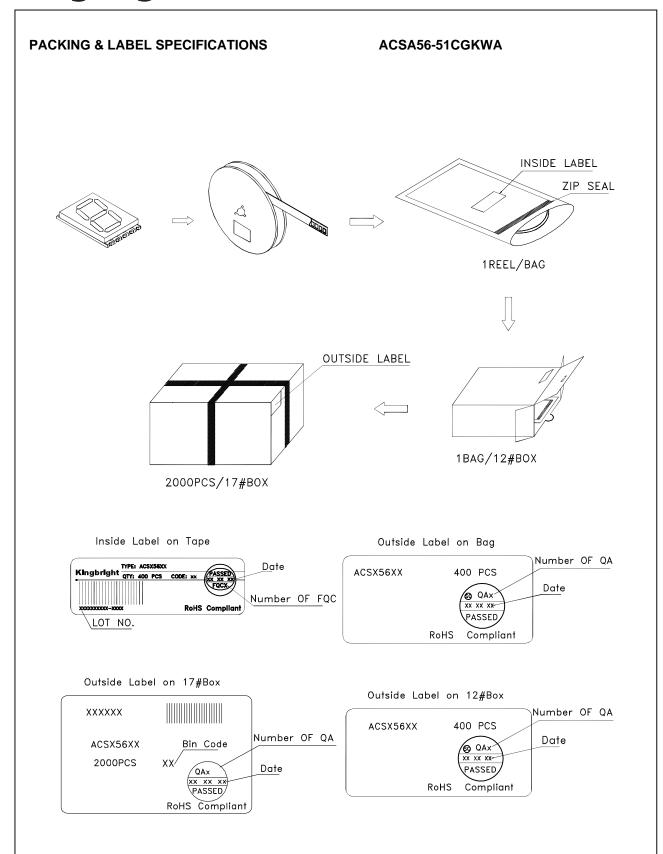




SPEC NO: DSAM7134 **APPROVED: WYNEC**

REV NO: V.1A CHECKED: Joe Lee DATE: NOV/01/2012 DRAWN: F.Cui

PAGE: 4 OF 5 ERP: 1351000710



All design applications should refer to Kingbright application notes available at http://www.KingbrightUSA.com/ApplicationNotes

 SPEC NO: DSAM7134
 REV NO: V.1A
 DATE: NOV/01/2012
 PAGE: 5 OF 5

 APPROVED: WYNEC
 CHECKED: Joe Lee
 DRAWN: F.Cui
 ERP: 1351000710