

Is Now Part of



ON Semiconductor®

To learn more about ON Semiconductor, please visit our website at <u>www.onsemi.com</u>

Please note: As part of the Fairchild Semiconductor integration, some of the Fairchild orderable part numbers will need to change in order to meet ON Semiconductor's system requirements. Since the ON Semiconductor product management systems do not have the ability to manage part nomenclature that utilizes an underscore (_), the underscore (_) in the Fairchild part numbers will be changed to a dash (-). This document may contain device numbers with an underscore (_). Please check the ON Semiconductor website to verify the updated device numbers. The most current and up-to-date ordering information can be found at www.onsemi.com. Please email any questions regarding the system integration to Fairchild_questions@onsemi.com.

ON Semiconductor and the ON Semiconductor logo are trademarks of Semiconductor Components Industries, LLC dba ON Semiconductor or its subsidiaries in the United States and/or other countries. ON Semiconductor owns the rights to a number of patents, trademarks, copyrights, trade secrets, and other intellectual property. A listing of ON Semiconductor's product/patent coverage may be accessed at www.onsemi.com/site/pdf/Patent-Marking.pdf. ON Semiconductor reserves the right to make changes without further notice to any products herein. ON Semiconductor makes no warranty, representation or guarantee regarding the suitability of its products for any particular purpose, nor does ON Semiconductor assume any liability arising out of the application or use of any product or circuit, and specifically disclaims any and all liability, including without limitation special, consequential or incidental damages. Buyer is responsible for its products and applications using ON Semiconductor data sheets and/or specifications can and do vary in different applications and actual performance may vary over time. All operating parameters, including "Typicals" must be validated for each customer application by customer's technical experts. ON Semiconductor does not convey any license under its patent rights of others. ON Semiconductor products are not designed, intended, or authorized for use as a critical component in life support systems or any FDA Class 3 medical devices or medical devices with a same or similar classification in a foreign jurisdiction or any devices intended for implantation in the human body. Should Buyer purchase or use ON Semiconductor products for any such unintended or unauthorized applications, and expenses, and reasonable attorney fees arising out of, directly or indirectly, any claim of personal injury or death associated with such unintended or unauthorized use, even if such claim alleges that ON Semiconductor was negligent regarding the design or manufacture of the part. ON Semiconductor is an equif prese

November 2013



FGA20N120FTD 1200 V, 20 A Field Stop Trench IGBT

Features

- Field Stop Trench Technology
- High Speed Switching
- Low Saturation Voltage: V_{CE(sat)} = 1.6 V @ I_C = 20 A
- High Input Impedance
- RoHS Compliant

Applications

Induction Heating, Microvewave Oven

General Description

Using advanced field stop trench technology, Fairchild's 1200V trench IGBTs offer superior conduction and switching performances for soft switching applications. The device can operate in parallel configuration with exceptional avalanche ruggedness. This device is designed for induction heating and microwave oven.



Absolute Maximum Ratings

Symbol	Description		Ratings	Unit
V _{CES}	Collector to Emitter Voltage		1200	V
V _{GES}	Gate to Emitter Voltage		± 25	V
I _C	Continuous Collector Current	@ T _C = 25 ^o C	40	A
	Continuous Collector Current	@ T _C = 100°C	20	A
I _{CM (1)}	Pulsed Collector Current		60	А
I _F	Diode Continuous Forward Current	@ T _C = 25 ^o C	20	А
	Diode Continuous Forward Current	@ T _C = 100°C	10	А
P _D	Maximum Power Dissipation	@ T _C = 25°C	298	W
	Maximum Power Dissipation	@ T _C = 100°C	119	W
Т _Ј	Operating Junction Temperature		-55 to +150	°C
T _{stg}	Storage Temperature Range		-55 to +150	°C
Τ _L	Maximum Lead Temp. for soldering Purposes, 1/8" from case for 5 seconds		300	°C

Notes:

1: Repetitive rating, Pulse width limited by max. junction temperature

Thermal Characteristics

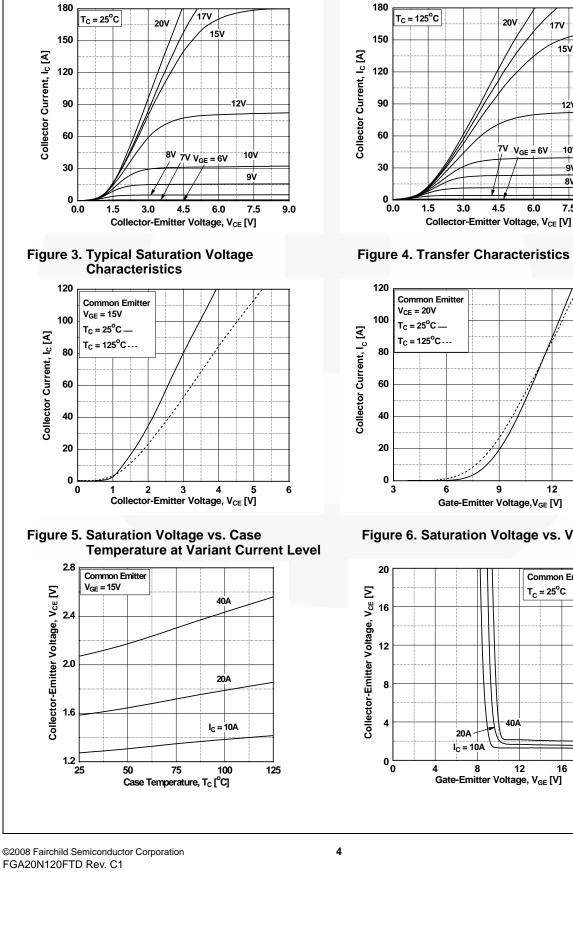
Symbol	Parameter	Тур.	Max.	Unit
$R_{\theta JC}$ (IGBT)	Thermal Resistance, Junction to Case	-	0.42	°C/W
R _{0JC} (Diode) Thermal Resistance, Junction to Case		-	2.0	°C/W
$R_{ ext{ heta}JA}$	Thermal Resistance, Junction to Ambient	-	40	°C/W

Part NumberTop MarkPackageFGA20N120FTDTUFGA20N120FTDTO-3P		Package	Packing Method	Reel Size	Tape Width		Quantity	
		Tube	N/A	N/A		30		
Electric	al Cha	racteristics	of the IG	BT T _C = 25°C unless otherw	ise noted			
Symbol		Parameter		Test Condition	s Min.	Тур.	Мах	. Unit
Off Charac	teristics							
BV _{CES}	Collector	to Emitter Breakdo	wn Voltage	V _{GE} = 0 V, I _C = 1 mA	1200	-	-	V
ICES		r Cut-Off Current		$V_{CE} = V_{CES}, V_{GE} = 0 V$	-	-	1	mA
I _{GES}	G-E Leakage Current			$V_{GE} = V_{GES}, V_{CE} = 0 V$ -		-	±250) nA
On Charac	toristics	-						
V _{GE(th)}	r	eshold Voltage		I _C = 20 mA, V _{CE} = V _{GE}	3.5	5.9	7.5	V
V _{CE(sat)}		Collector to Emitter Saturation Voltage		$I_{C} = 20 \text{ A}, V_{GE} = 15 \text{ V}$ $I_{C} = 25^{\circ}\text{C}$	-	1.59	2	V
02(00)				$I_{C} = 20 \text{ A}, V_{GE} = 15 \text{ V},$ $T_{C} = 125^{\circ}\text{C}$	-	1.85	-	v
Dynamic C	haracteri	stics	·					·
C _{ies}	r	pacitance			-	3080	-	pF
C _{oes}	Output C	Capacitance		$V_{CE} = 30 V, V_{GE} = 0 V,$	-	95	-	pF
C _{res}	Reverse Transfer Capacitance		f = 1 MHz	-	60	-	pF	
Switching	Character	ristics						
t _{d(on)}	Turn-On Delay Time Rise Time				-	30	-	ns
t _r				-	79	-	ns	
t _{d(off)}	Turn-Off	Delay Time		V _{CC} = 600 V, I _C = 20 A,	-	143	-	ns
t _f	Fall Time			$R_{G} = 10 \Omega$, $V_{GE} = 15 V$,	-	217	320	ns
E _{on}	Turn-On	Switching Loss		Resistive Load, $T_C = 25^{\circ}C$	-	0.42	-	mJ
E _{off}	Turn-Off	Switching Loss			-	0.71	1.05	mJ
E _{ts}	Total Sw	itching Loss			-	1.13	-	mJ
t _{d(on)}	Turn-On	Delay Time			-	29	-	ns
t _r	Rise Tim	e			-	93	-	ns
t _{d(off)}	Turn-Off	Delay Time		V _{CC} = 600 V, I _C = 20 A,	-	147	-	ns
t _f	Fall Time	9		R _G = 10 Ω, V _{GE} = 15 V,		259	-	ns
Eon	Turn-On	Switching Loss		Resistive Load, T _C = 125 ^c	-	0.47	-	mJ
E _{off}	Turn-Off	Switching Loss			-	0.86	-	mJ
E _{ts}	Total Sw	itching Loss			-	1.33	-	mJ
Qg	Total Gat	te Charge			-	137	-	nC
Q _{ge}	Gate to I	Emitter Charge		$V_{CE} = 600 \text{ V}, I_{C} = 20 \text{ A},$ $V_{GE} = 15 \text{ V}$	-	23	-	nC
Q _{gc}	Gate to 0	Collector Charge		- GE - 10 V	-	65	-	nC

FGA20N120F
TD — 12
1200 V, 20 /
A Field Stop
top Tren
ch IGBT

Symbol	Parameter	Test Conditions		Min.	Тур.	Max	Unit
V	FM Diode Forward Voltage	I _F = 20 A	$T_{\rm C} = 25^{\rm o}{\rm C}$	-	1.3	1.7	V
* FIM			T _C = 125°C	-	1.3	-	
t _{rr}	Diode Reverse Recovery Time	- I _F =20 A, di _F /dt = 200 A/μs	$T_{\rm C} = 25^{\rm o}{\rm C}$	-	447	-	ns
•rr			$T_{\rm C} = 125^{\rm o}{\rm C}$	-	485	-	
l	Diode Peak Reverse Recovery Current		$T_{C} = 25^{\circ}C$	-	48	-	А
'rr			$T_{\rm C} = 125^{\rm o}{\rm C}$	•	50	-	
Q _{rr} [Diode Reverse Recovery Charge		$T_{\rm C} = 25^{\rm o}{\rm C}$	-	10.8	-	μC
			$T_{\rm C} = 125^{\rm o}{\rm C}$	-	12	-	μΟ

FGA20N120FTD — 1200 V, 20 A Field Stop Trench IGBT



Typical Performance Characteristics

Figure 1. Typical Output Characteristics

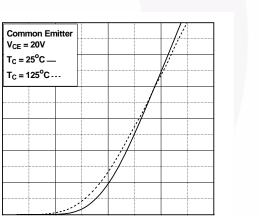


Figure 6. Saturation Voltage vs. V_{GE}

9

Gate-Emitter Voltage, V_{GE} [V]

12

15

6

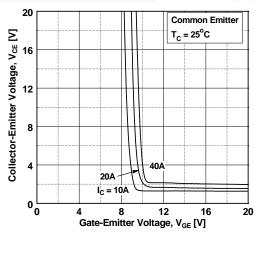


Figure 2. Typical Output Characteristics

3.0

4.5

20\

V...V_{GE} = 6V

6.0

17V

15V

12V

..10V

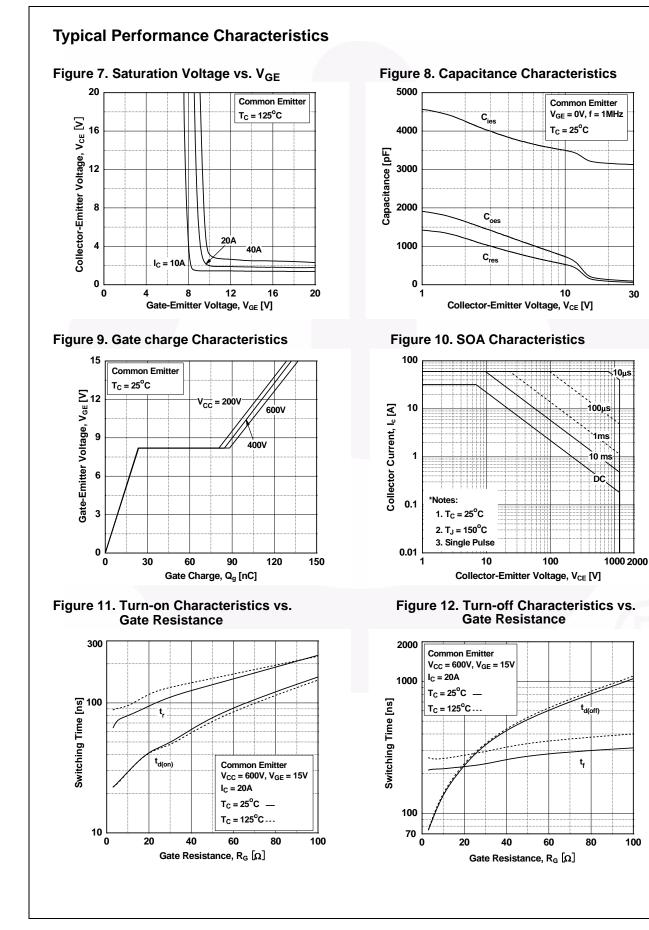
ġν

8V.

7.5

9.0

FGA20N120FTD — 1200 V, 20 A Field Stop Trench IGBT



©2008 Fairchild Semiconductor Corporation FGA20N120FTD Rev. C1

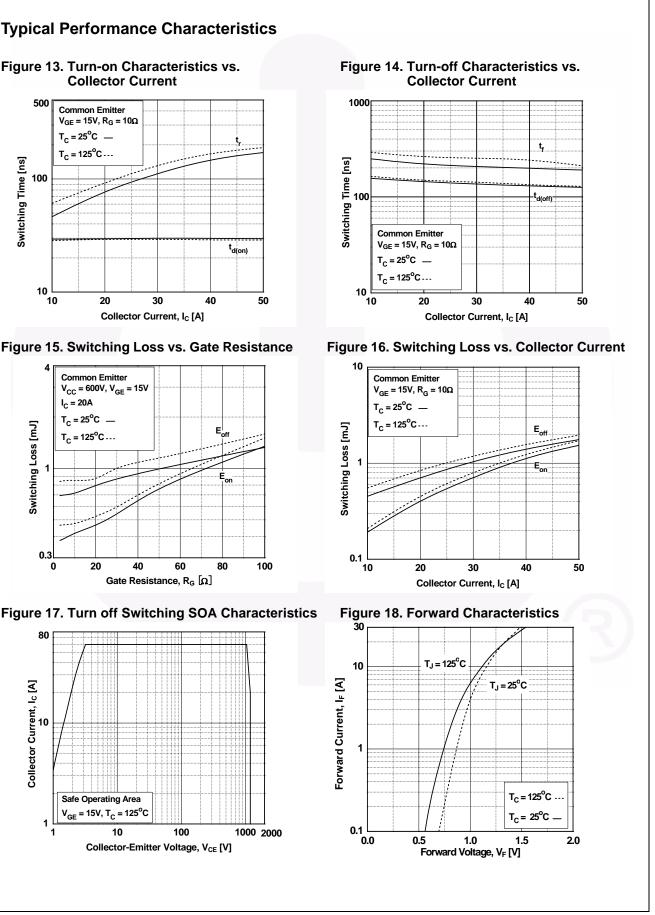


Figure 15. Switching Loss vs. Gate Resistance

30

Collector Current

Common Emitter $V_{GE} = 15V, R_G = 10\Omega$ $T_{c} = 25^{\circ}C$ —

T_C = 125^oC

20

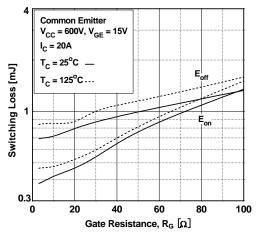
500

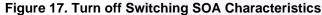
100

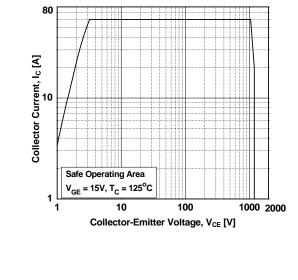
10

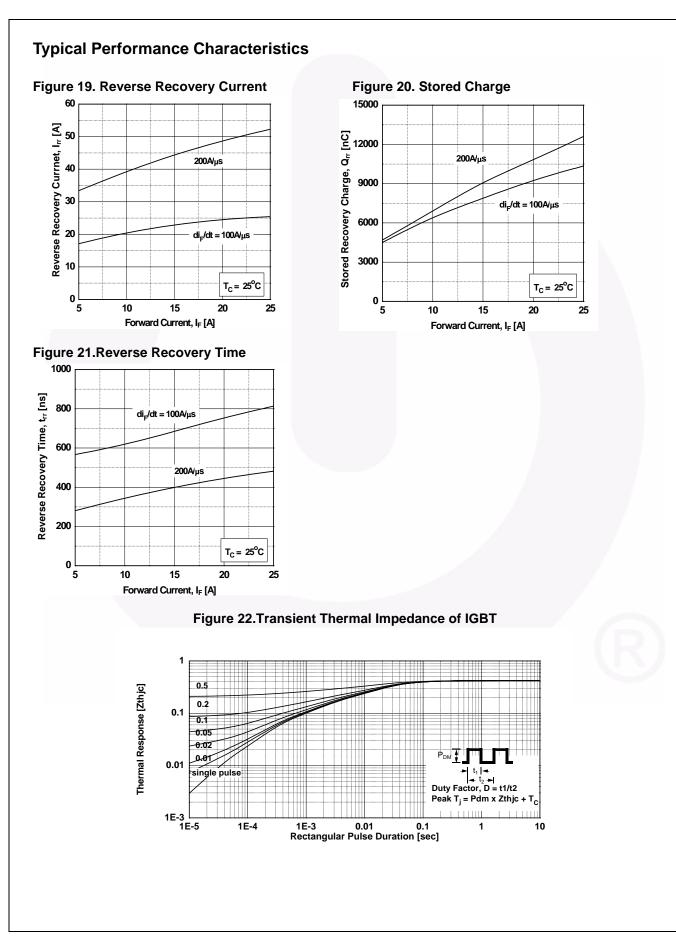
10

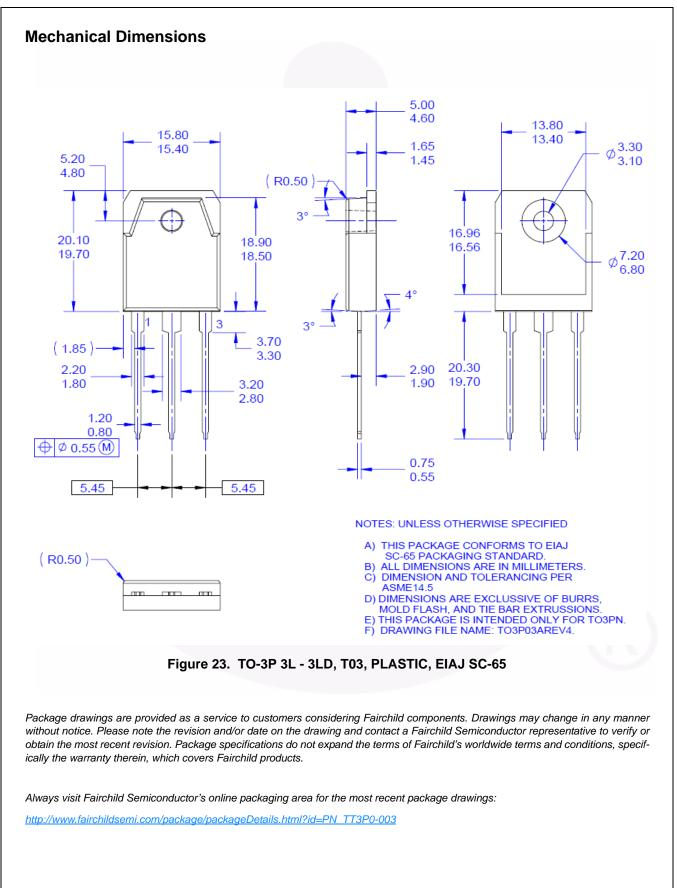
Switching Time [ns]











8

FGA20N120FTD — 1200 V, 20 A Field Stop Trench IGBT



SEMICONDUCTOR

TRADEMARKS

The following includes registered and unregistered trademarks and service marks, owned by Fairchild Semiconductor and/or its global subsidiaries, and is not intended to be an exhaustive list of all such trademarks.

®

AccuPower™ AX-CAF BitSiC™ Build it Now™ CorePLUS™ CorePOWER™ CROSSVOLT™ CTL™ Current Transfer Logic™ DEUXPEED® Dual Cool™ EcoSPARK[®] EfficentMax™ ESBC™

Fairchild® Fairchild Semiconductor® FACT Quiet Series™ FastvCore™ FETBench™

FRFET® Global Power ResourceSM GreenBridge™ Green FPS™ Green FPS™ e-Series™ G*max*™ GTO™ IntelliMAX™ ISOPLANAR™ Marking Small Speakers Sound Louder and Better™ MegaBuck™ MICROCOUPLER™ MicroFET⁺ MicroPak™ MicroPak2™ MillerDrive™ MotionMax[™] mWSaver[®] OptoHiT™ **OPTOLOGIC[®] OPTOPLANAR[®]**

F-PFS™

PowerTrench[®] PowerXS™ Programmable Active Droop™ **QFĔT**® QS™ Quiet Series™ RapidConfigure™ тм Saving our world, 1mW/W/kW at a time™ SignalWise™ SmartMax™ SMART START Solutions for Your Success™ SPM[®] STEALTH™ SuperFET[®] SuperSOT™-3 SuperSOT™-6 SuperSOT™-8 SupreMOS® SyncFET™

Sync-Lock™ **SYSTEM**®' TinyBoost TinyBuck® TinyCalc™ TinyLogic® TINYOPTO™ TinyPower™ TinyPWM™ TinyWire™ TranSiC™ TriFault Detect™ TRUECURRENT[®]* µSerDes™ $\mu_{_{
m Ser}}$ UHC®

Ultra FRFET™ UniFET™ VCX™ VisualMax™ VoltagePlus™ XS™

*Trademarks of System General Corporation, used under license by Fairchild Semiconductor.

DISCLAIMER

R

FACT®

FPS™

FAST®

FAIRCHILD SEMICONDUCTOR RESERVES THE RIGHT TO MAKE CHANGES WITHOUT FURTHER NOTICE TO ANY PRODUCTS HEREIN TO IMPROVE RELIABILITY, FUNCTION, OR DESIGN. FAIRCHILD DOES NOT ASSUME ANY LIABILITY ARISING OUT OF THE APPLICATION OR USE OF ANY PRODUCT OR CIRCUIT DESCRIBED HEREIN; NEITHER DOES IT CONVEY ANY LICENSE UNDER ITS PATENT RIGHTS, NOR THE RIGHTS OF OTHERS. THESE SPECIFICATIONS DO NOT EXPAND THE TERMS OF FAIRCHILD'S WORLDWIDE TERMS AND CONDITIONS, SPECIFICALLY THE WARRANTY THEREIN, WHICH COVERS THESE PRODUCTS.

LIFE SUPPORT POLICY FAIRCHILD'S PRODUCTS ARE NOT AUTHORIZED FOR USE AS CRITICAL COMPONENTS IN LIFE SUPPORT DEVICES OR SYSTEMS WITHOUT THE EXPRESS WRITTEN APPROVAL OF FAIRCHILD SEMICONDUCTOR CORPORATION.

As used here in:

- Life support devices or systems are devices or systems which, (a) are 1. intended for surgical implant into the body or (b) support or sustain life, and (c) whose failure to perform when properly used in accordance with instructions for use provided in the labeling, can be reasonably expected to result in a significant injury of the user.
- A critical component in any component of a life support, device, or system whose failure to perform can be reasonably expected to cause the failure of the life support device or system, or to affect its safety or effectiveness.

ANTI-COUNTERFEITING POLICY

Fairchild Semiconductor Corporation's Anti-Counterfeiting Policy. Fairchild's Anti-Counterfeiting Policy is also stated on our external website, www.Fairchildsemi.com, under Sales Support. Counterfeiting of semiconductor parts is a growing problem in the industry. All manufactures of semiconductor products are experiencing counterfeiting of their

parts. Customers who inadvertently purchase counterfeit parts experience many problems such as loss of brand reputation, substandard performance, failed application, and increased cost of production and manufacturing delays. Fairchild is taking strong measures to protect ourselves and our customers from the proliferation of counterfeit parts. Fairchild strongly encourages customers to purchase Fairchild parts either directly from Fairchild or from Authorized Fairchild Distributors who are listed by country on our web page cited above. Products customers buy either from Fairchild directly or from Authorized Fairchild Distributors are genuine parts, have full traceability, meet Fairchild's quality standards for handing and storage and provide access to Fairchild's full range of up-to-date technical and product information. Fairchild and our Authorized Distributors will stand behind all warranties and will appropriately address and warranty issues that may arise. Fairchild will not provide any warranty coverage or other assistance for parts bought from Unauthorized Sources. Fairchild is committed to combat this global problem and encourage our customers to do their part in stopping this practice by buying direct or from authorized distributors.

PRODUCT STATUS DEFINITIONS Definition of Terms

Datasheet Identification	Product Status	Definition		
Advance Information	Formative / In Design	Datasheet contains the design specifications for product development. Specifications may change in any manner without notice.		
Preliminary	First Production	Datasheet contains preliminary data; supplementary data will be published at a later date. Fairchild Semiconductor reserves the right to make changes at any time without notice to improve design.		
No Identification Needed	Full Production	Datasheet contains final specifications. Fairchild Semiconductor reserves the right to make changes at any time without notice to improve the design.		
Obsolete	Not In Production	Datasheet contains specifications on a product that is discontinued by Fairchild Semiconductor. The datasheet is for reference information only.		

ON Semiconductor and are trademarks of Semiconductor Components Industries, LLC dba ON Semiconductor or its subsidiaries in the United States and/or other countries. ON Semiconductor owns the rights to a number of patents, trademarks, copyrights, trade secrets, and other intellectual property. A listing of ON Semiconductor's product/patent coverage may be accessed at <u>www.onsemi.com/site/pdf/Patent-Marking.pdf</u>. ON Semiconductor reserves the right to make changes without further notice to any products herein. ON Semiconductor makes no warranty, representation or guarantee regarding the suitability of its products for any particular purpose, nor does ON Semiconductor assume any liability arising out of the application or use of any product or circuit, and specifically disclaims any and all liability, including without limitation special, consequential or incidental damages. Buyer is responsible for its products and applications using ON Semiconductor products, including compliance with all laws, regulations and safety requirements or standards, regardless of any support or applications information provided by ON Semiconductor. "Typical" parameters which may be provided in ON Semiconductor data sheets and/or specifications can and do vary in different applications and actual performance may vary over time. All operating parameters, including "Typicals" must be validated for each customer application by customer's technical experts. ON Semiconductor does not convey any license under its patent rights of others. ON Semiconductor products are not designed, intended, or authorized for use as a critical component in life support systems or any FDA Class 3 medical devices or medical devices with a same or similar classification in a foreign jurisdiction or any devices intended for implantation in the human body. Should Buyer purchase or use ON Semiconductor haves against all claims, costs, damages, and expenses, and reasonable attorney fees arising out of, directly ori indirectly, any claim of personal injury or death

PUBLICATION ORDERING INFORMATION

LITERATURE FULFILLMENT:

Literature Distribution Center for ON Semiconductor 19521 E. 32nd Pkwy, Aurora, Colorado 80011 USA Phone: 303-675-2175 or 800-344-3860 Toll Free USA/Canada Fax: 303-675-2176 or 800-344-3867 Toll Free USA/Canada Email: orderlit@onsemi.com N. American Technical Support: 800–282–9855 Toll Free USA/Canada Europe, Middle East and Africa Technical Support: Phone: 421 33 790 2910

Japan Customer Focus Center Phone: 81-3-5817-1050 ON Semiconductor Website: www.onsemi.com

Order Literature: http://www.onsemi.com/orderlit

For additional information, please contact your local Sales Representative

© Semiconductor Components Industries, LLC

Mouser Electronics

Authorized Distributor

Click to View Pricing, Inventory, Delivery & Lifecycle Information:

ON Semiconductor: FGA20N120FTDTU