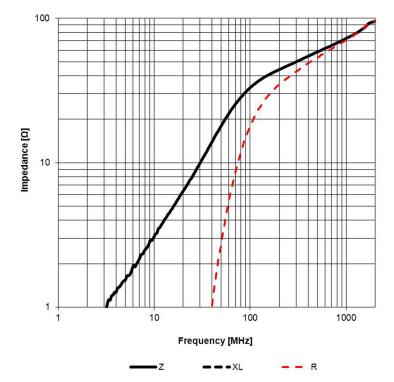


This electronic component has been designed and developed for usage in general electronic equipment only. This product is not authorized for use in equipment where a higher safety standard and reliability standard is especially required or where a failure of the product is reasonably expected to cause severe personal injury or death, unless the parties have executed an agreement specifically governing such use. Moreover Würth Elektronik eSos GmbH & Co KG products are neither designed nor intended for use in areas such as military, aerospace, avlation, nuclear control, sibn control, train control, ship safety and reliability functions or performance.

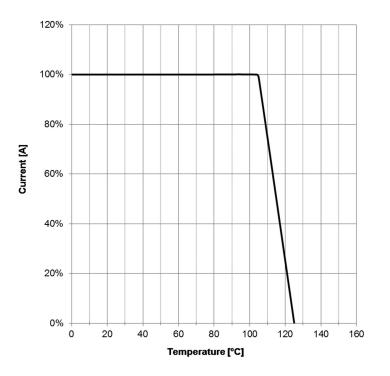


## **F** Typical Impedance Characteristics:



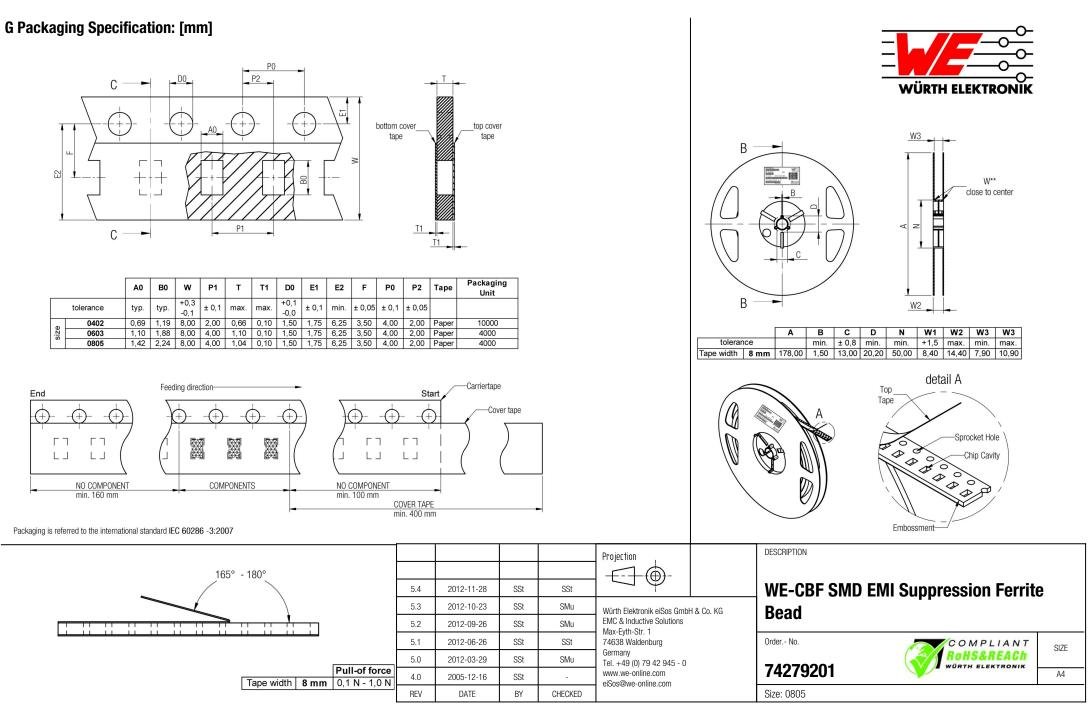
Test Equipment: E4991A or equivalent

## F Derating Curve:



|     |            |     |         | Projection                               | DESCRIPTION                                |  |  |
|-----|------------|-----|---------|--|--|--|--|
| 5.4 | 2012-11-28 | SSt | SSt     |  | WE-CBF SMD EMI Suppression Ferrite<br>Bead |  |  |
| 5.3 | 2012-10-23 | SSt | SMu     | Würth Elektronik eiSos GmbH & Co. KG     |  |  |  |
| 5.2 | 2012-09-26 | SSt | SMu     | EMC & Inductive Solutions                |  |  |  |
| 5.1 | 2012-06-26 | SSt | SSt     | Max-Eyth-Str. 1<br>74638 Waldenburg      | Order No.                                  |  |  |
| 5.0 | 2012-03-29 | SSt | SMu     | Germany<br>Tel. +49 (0) 79 42 945 - 0    | RoHS&REACh                                 |  |  |
| 4.0 | 2005-12-16 | SSt | -       | www.we-online.com<br>eiSos@we-online.com |  |  |  |
| REV | DATE       | BY  | CHECKED | - ธเอบองเชพระบาทกระบบไป                  | Size: 0805                                 |  |  |

This electronic component has been designed and developed for usage in general electronic equipment only. This product is not authorized for use in equipment where a higher safety standard and reliability standard and reliability standard is especially required or where a failure of the product is reasonably expected to cause severe personal injury or death, unless the parties have executed an agreement specifically governing such use. Moreover Würth Elektronik eiSos GmbH & Co KG products are neither designed nor intended for use in areas such as military, aerospace, aviation, nuclear control, ship control, ship control, ship control, ship control, train control, ship control, ship control, stage in ferent elektronik eiSos GmbH & Co KG must be informed about the intent of such usage before the design-in stage. In addition, sufficient reliability evaluation checks for safety must be performed on every electronic component which is used in electrical circuits that require high safety and reliability functions or performance.

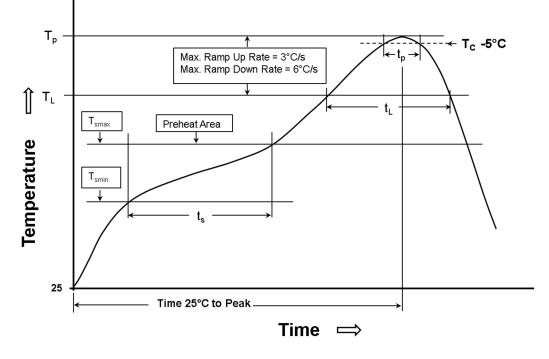


This electronic component has been designed and developed for usage in general electronic equipment only. This product is not authorized for use in equipment where a higher safety standard and reliability standard and reliability standard is especially required or where a failure of the product is reasonably expected to cause severe personal injury or death, unless the parties have executed an agreement specifically governing such use. Moreover Würth Elektronik elsos GmibH & Co KG products are neither designed nor intended for use in areas such as military, aerospace, availation, nuclear control, train control, ship control, transportation signal, disaster prevention, medical, public information network etc... Würth Elektronik elSos GmibH & Co KG must be informed about the intent of such usage before the design-in atage. In addition, sufficient reliability valuation netexcls or safety must be performed on every electrical croasen or performance.

## **H Soldering Specifications:**



## H1: Classification Reflow Profile for SMT components:



## **H2: Classification Reflow Profiles**

| Profile Feature  | Pb-Free Assembly                 |  |  |
|--|----------------------------------|--|--|
| Preheat<br>- Temperature Min (T <sub>smin</sub> )<br>- Temperature Max (T <sub>smax</sub> )<br>- Time (t <sub>s</sub> ) from (T <sub>smin</sub> to T <sub>smax</sub> ) | 150°C<br>200°C<br>60-180 seconds |  |  |
| Ramp-up rate (T <sub>L</sub> to T <sub>P</sub> )   | 3°C/ second max.                 |  |  |
| Liquidous temperature (T_) Time (t_) maintained above T_   | 217°C<br>60-150 seconds          |  |  |
| Peak package body temperature (Tp)   | See Table H3                     |  |  |
| Time within 5°C of actual peak temperature $(t_p)$   | 20-30 seconds                    |  |  |
| Ramp-down rate (T <sub>P</sub> to $T_L$ )  | 6°C/ second max.                 |  |  |
| Time 25°C to peak temperature  | 8 minutes max.                   |  |  |

refer to IPC/JEDEC J-STD-020D

## H3: Package Classification Reflow Temperature

|                  | Package Thickness | Volume mm³<br><350 | Volume mm <sup>3</sup><br>350 - 2000 | Volume mm <sup>3</sup><br>>2000 |
|------------------|-------------------|--------------------|--------------------------------------|---------------------------------|
| PB-Free Assembly | < 1.6 mm          | 260°C              | 260°C                                | 260°C                           |
| PB-Free Assembly | 1.6 - 2.5 mm      | 260°C              | 250°C                                | 245°C                           |
| PB-Free Assembly | ≥ 2.5 mm          | 250°C              | 245°C                                | 245°C                           |

refer to IPC/JEDEC J-STD-020D

|     |            |     |         | Projection   |  | DESCRIPTION                        |                       |      |
|-----|------------|-----|---------|--|--|------------------------------------|-----------------------|------|
|     |            |     |         |  |  |                                    |                       |      |
| 5.4 | 2012-11-28 | SSt | SSt     |  |  | WE-CBF SMD EMI Suppression Ferrite | ,                     |      |
| 5.3 | 2012-10-23 | SSt | SMu     | Würth Elektronik eiSos GmbH & Co. KG<br>EMC & Inductive Solutions<br>Max-Eyth-Str. 1<br>74638 Waldenburg |  | Bead                               |                       |      |
| 5.2 | 2012-09-26 | SSt | SMu     |  |  | Deau                               |                       |      |
| 5.1 | 2012-06-26 | SSt | SSt     |  |  | Order No.                          | COMPLIANT             | SIZE |
| 5.0 | 2012-03-29 | SSt | SMu     | Germany<br>Tel. +49 (0) 79 42 945 - 0  |  | - 40004                            | <b>ROHS&amp;REACH</b> | UIZE |
| 4.0 | 2005-12-16 | SSt | -       | www.we-online.com<br>eiSos@we-online.com   |  |                                    |                       | A4   |
| REV | DATE       | BY  | CHECKED | ๛๛๛๛๛๛๛๛๛๛๛๛๛๛๛๛๛๛๛๛๛๛๛๛๛๛๛๛๛๛๛๛๛๛๛๛๛๛๛  |  | Size: 0805                         |                       |      |

This electronic component has been designed and developed for usage in general electronic equipment only. This product is not autiborized for use in equipment where a failure of the product is reasonably expected to cause severe personal injury or death, unless the parties have executed an agreement specifically governing such use. Moreover Würth Elektronik eiSos GmbH & Co KG products are neither designed on use in areas such as military, aerospace, aviation, nuclear control, ship control, transportation signal, disaster prevention, medical, public information network etc.. Würth Elektronik eiSos GmbH & Co KG must be informed on every electronic component which is used in electricial ricruits or performance.

## I Cautions and Warnings:

# The following conditions apply to all goods within the product series of WE-CBF of Würth Elektronik eiSos GmbH & Co. KG:

### General:

All recommendations according to the general technical specifications of the data-sheet have to be complied with.

The disposal and operation of the product within ambient conditions which probably alloy or harm the component surface has to be avoided.

If the product is potted in customer applications, the potting material might shrink during and after hardening. Accordingly to this the product is exposed to the pressure of the potting material with the effect that the ferrite body and termination is possibly damaged by this pressure and so the electrical as well as the mechanical characteristics are endanger to be affected. After the potting material is cured, the ferrite body and termination of the product have to be checked if any reduced electrical or mechanical functions or destructions have occurred.

The responsibility for the applicability of customer specific products and use in a particular customer design is always within the authority of the customer. All technical specifications for standard products do also apply for customer specific products.

Cleaning agents that are used to clean the application might damage or change the characteristics of the component, body, pins or termination.

Direct mechanical impact to the product shall be prevented as the ferrite material of the ferrite body could flake or in the worst case it could break.

### Product specific:

Follow all instructions mentioned in the datasheet, especially:

- •The solder profile has to be complied with according to the technical reflow soldering specification, otherwise no warranty will be sustained.
- Wave soldering is only allowed after evaluation and approval.
- •All products are supposed to be used before the end of the period of 12 months based on the product date-code, if not a 100% solderability can't be warranted.
- Violation of the technical product specifications such as exceeding the nominal rated current will result in the loss of warranty.



|     |            |     |         | Projection                                   | DESCRIPTION                        |
|-----|------------|-----|---------|--|------------------------------------|
| 5.4 | 2012-11-28 | SSt | SSt     |  | WE-CBF SMD EMI Suppression Ferrite |
| 5.3 | 2012-10-23 | SSt | SMu     | Würth Elektronik eiSos GmbH & Co             |                                    |
| 5.2 | 2012-09-26 | SSt | SMu     | EMC & Inductive Solutions<br>Max-Eyth-Str. 1 | Deau                               |
| 5.1 | 2012-06-26 | SSt | SSt     | 74638 Waldenburg                             | Order No.                          |
| 5.0 | 2012-03-29 | SSt | SMu     | Germany<br>Tel. +49 (0) 79 42 945 - 0        | Rohs&Reach                         |
| 4.0 | 2005-12-16 | SSt | -       | www.we-online.com<br>eiSos@we-online.com     |                                    |
| REV | DATE       | BY  | CHECKED |  | Size: 0805                         |

This electronic component has been designed and developed for usage in general electronic equipment only. This product is not autiborized for use in equipment where a higher safety standard and reliability standard and reliability standard is especially required or where a failure of the product is reasonably expected to cause severe personal injury or death, unless the parties have executed an agreement specifically governing such use. Moreover Würth Elektronik eiSos GmbH & Co KG products are neither designed nor intended for use in areas such as military, aerospace, eviation, nuclear control, transportation (automotive control, transportation signal, disaster prevention, medical, public information network etc... Würth Elektronik eiSos GmbH & Co KG must be informed about the intent of such usage before the design-in stage. In addition, sufficient reliability venuation checks for safety must be performed on every electrical incourted, transportation cause or performance.

## **J Important Notes:**

## The following conditions apply to all goods within the product range of Würth Elektronik eiSos GmbH & Co. KG:

#### 1. General Customer Responsibility

Some goods within the product range of Würth Elektronik eiSos GmbH & Co. KG contain statements regarding general suitability for certain application areas. These statements about suitability are based on our knowledge and experience of typical requirements concerning the areas, serve as general guidance and cannot be estimated as binding statements about the suitability for a customer application. The responsibility for the applicability and use in a particular customer design is always solely within the authority of the customer. Due to this fact it is up to the customer to evaluate, where appropriate to investigate and decide whether the device with the specific product characteristics described in the product specification is valid and suitable for the respective customer application or not.

#### 2. Customer Responsibility related to Specific, in particular Safety-Relevant Applications

It has to be clearly pointed out that the possibility of a malfunction of electronic components or failure before the end of the usual lifetime cannot be completely eliminated in the current state of the art, even if the products are operated within the range of the specifications.

In certain customer applications requiring a very high level of safety and especially in customer applications in which the malfunction or failure of an electronic component could endanger human life or health it must be ensured by most advanced technological aid of suitable design of the customer application that no injury or damage is caused to third parties in the event of malfunction or failure of an electronic component.

Therefore, customer is cautioned to verify that data sheets are current before placing orders. The current data sheets can be downloaded at www.we-online.com.

#### 3. Best Care and Attention

Any product-specific notes, cautions and warnings must be strictly observed. Any disregard will result in the loss of warranty.

#### 4. Customer Support for Product Specifications

Some products within the product range may contain substances which are subject to restrictions in certain jurisdictions in order to serve specific technical requirements. Necessary information is available on request. In this case the field sales engineer or the internal sales person in charge should be contacted who will be happy to support in this matter.

#### 5. Product R&D

Due to constant product improvement product specifications may change from time to time. As a standard reporting procedure of the Product Change Notification (PCN) according to the JEDEC-Standard inform about minor and major changes. In case of further queries regarding the PCN, the field sales engineer or the internal sales person in charge should be contacted. The basic responsibility of the customer as per Section 1 and 2 remains unaffected.

## 6. Product Life Cycle

Due to technical progress and economical evaluation we also reserve the right to discontinue production and delivery of products. As a standard reporting procedure of the Product Termination Notification (PTN) according to the JEDEC-Standard we will inform at an early stage about inevitable product discontinuance. According to this we cannot guarantee that all products within our product range will always be available. Therefore it needs to be verified with the field sales engineer or the internal sales person in charge about the current product availability expectancy before or when the product for application design-in disposal is considered.

The approach named above does not apply in the case of individual agreements deviating from the foregoing for customer-specific products.

#### 7. Property Rights

All the rights for contractual products produced by Würth Elektronik eiSos GmbH & Co. KG on the basis of ideas, development contracts as well as models or templates that are subject to copyright, patent or commercial protection supplied to the customer will remain with Würth Elektronik eiSos GmbH & Co. KG.

Würth Elektronik eiSos GmbH & Co. KG does not warrant or represent that any license, either expressed or implied, is granted under any patent right, copyright, mask work right, or other intellectual property right relating to any combination, application, or process in which Würth Elektronik eiSos GmbH & Co. KG components or services are used.

#### 8. General Terms and Conditions

Unless otherwise agreed in individual contracts, all orders are subject to the current version of the "General Terms and Conditions of Würth Elektronik eiSos Group", last version available at www.we-online.com.

|     |            |     |         | Projection   |  | DESCRIPTION                                |                       |      |
|-----|------------|-----|---------|--|--|--|-----------------------|------|
| 5.4 | 2012-11-28 | SSt | SSt     |  |  |  | MI Supproceion Forrit | •    |
| 5.3 | 2012-11-20 | SSt | SMu     | Würth Elektronik eiSos GmbH & Co. KG<br>EMC & Inductive Solutions<br>Max-Eyth-Str. 1<br>74638 Waldenburg |  | WE-CBF SMD EMI Suppression Ferrite<br>Bead |                       |      |
| 5.2 | 2012-09-26 | SSt | SMu     |  |  |  |                       |      |
| 5.1 | 2012-06-26 | SSt | SSt     |  |  | Order No.                                  | COMPLIANT             | SIZE |
| 5.0 | 2012-03-29 | SSt | SMu     | Germany<br>Tel. +49 (0) 79 42 945 - 0  |  |  | ROHS&REACH            | 0122 |
| 4.0 | 2005-12-16 | SSt | -       | www.we-online.com<br>eiSos@we-online.com   |  |  |                       | A4   |
| REV | DATE       | BY  | CHECKED |  |  | Size: 0805                                 |                       |      |

This electronic component has been designed and developed for usage in general electronic equipment only. This product is neasubard and reliability standard and reliability standard and reliability standard is especially required or where a failure of the product is reasonably expected to cause severe personal injury or death, unless the parties have executed an agreement specifically governing such use. Moreover Würth Elektronik eSos GmbH & Co KG products are neither designed nor intended for use in agreement specifically governing such use. Moreover Würth Elektronik eSos GmbH & Co KG products are neither designed nor intended for use in areas such as military, aerospace, avaitant, transportation (automotive control, tran control, stancontrol, transportation signal, disaster prevention, medical, public information network etc... Würth Elektronik eiSos GmbH & Co KG must be informed about the intent of such usage before the design-in addition, sufficient reliability evaluation network etc... Würth Elektronik eiSos GmbH & Co KG must be informed on every electronic component which his tacequi ne highlity functions or performance.

