

Is Now Part of



ON Semiconductor®

To learn more about ON Semiconductor, please visit our website at <u>www.onsemi.com</u>

Please note: As part of the Fairchild Semiconductor integration, some of the Fairchild orderable part numbers will need to change in order to meet ON Semiconductor's system requirements. Since the ON Semiconductor product management systems do not have the ability to manage part nomenclature that utilizes an underscore (_), the underscore (_) in the Fairchild part numbers will be changed to a dash (-). This document may contain device numbers with an underscore (_). Please check the ON Semiconductor website to verify the updated device numbers. The most current and up-to-date ordering information can be found at www.onsemi.com. Please email any questions regarding the system integration to Fairchild_questions@onsemi.com.

ON Semiconductor and the ON Semiconductor logo are trademarks of Semiconductor Components Industries, LLC dba ON Semiconductor or its subsidiaries in the United States and/or other countries. ON Semiconductor owns the rights to a number of patents, trademarks, copyrights, trade secrets, and other intellectual property. A listing of ON Semiconductor's product/patent coverage may be accessed at www.onsemi.com/site/pdf/Patent-Marking.pdf. ON Semiconductor reserves the right to make changes without further notice to any products herein. ON Semiconductor makes no warranty, representation or guarantee regarding the suitability of its products for any particular purpose, nor does ON Semiconductor assume any liability arising out of the application or use of any product or circuit, and specifically disclaims any and all liability, including without limitation special, consequential or incidental damages. Buyer is responsible for its products and applications using ON Semiconductor data sheets and/or specifications can and do vary in different applications and actual performance may vary over time. All operating parameters, including "Typicals" must be validated for each customer application by customer's technical experts. ON Semiconductor does not convey any license under its patent rights of others. ON Semiconductor products are not designed, intended, or authorized for use as a critical component in life support systems or any FDA Class 3 medical devices or medical devices with a same or similar classification in a foreign jurisdiction or any devices intended for implantation in the human body. Should Buyer purchase or use ON Semiconductor products for any such unintended or unauthorized applications, and expenses, and reasonable attorney fees arising out of, directly or indirectly, any claim of personal injury or death associated with such unintended or unauthorized use, even if such claim alleges that ON Semiconductor was negligent regarding the design or manufacture of the part. ON Semiconductor is an equif prese



SEMICONDUCTOR®

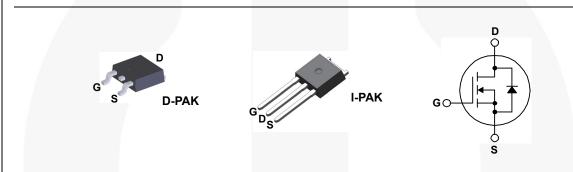
FQD13N10L / FQU13N10L N-Channel QFET[®] MOSFET 100 V, 10 A, 180 mΩ

Description

This N-Channel enhancement mode power MOSFET is produced using Fairchild Semiconductor's proprietary planar stripe and DMOS technology. This advanced MOSFET technology has been especially tailored to reduce on-state resistance, and to provide superior switching performance and high avalanche energy strength. These devices are suitable for switched mode power supplies, audio amplifier, DC motor control, and variable switching . Low Level Gate Drive Requirement Allowing power applications.

Features

- 10 A, 100 V, $R_{DS(on)}$ = 180 m Ω (Max.) @ V_{GS} = 10 V, I_D = 5.0 A
- Low Gate Charge (Typ. 8.7 nC)
- Low Crss (Typ. 20 pF)
- 100% Avalanche Tested
- **Direct Operation Form Logic Drivers**



Absolute Maximum Ratings T_c = 25°C unless otherwise noted.

Symbol	Parameter	FQD13N10LTM / FQU13N10LTU	Unit	
V _{DSS}	Drain-Source Voltage	100	V	
I _D	Drain Current - Continuous ($T_C = 25^{\circ}C$)	10	А	
	- Continuous (T _C = 100°C)	6.3	А	
I _{DM}	Drain Current - Pulsed (Note	1) 40	А	
V _{GSS}	Gate-Source Voltage	± 20	V	
E _{AS}	Single Pulsed Avalanche Energy (Note	2) 95	mJ	
I _{AR}	Avalanche Current (Note	1) 10	А	
E _{AR}	Repetitive Avalanche Energy (Note	1) 4.0	mJ	
dv/dt	Peak Diode Recovery dv/dt (Note	3) 6.0	V/ns	
P _D	Power Dissipation (T _A = 25°C) *	2.5	W	
	Power Dissipation ($T_C = 25^{\circ}C$)	40	W	
	- Derate above 25°C	0.32		
T _J , T _{STG}	Operating and Storage Temperature Range	-55 to +150	°C	
Τ _L	Maximum Lead Temperature for Soldering, 1/8" from Case for 5 Seconds	300	°C	

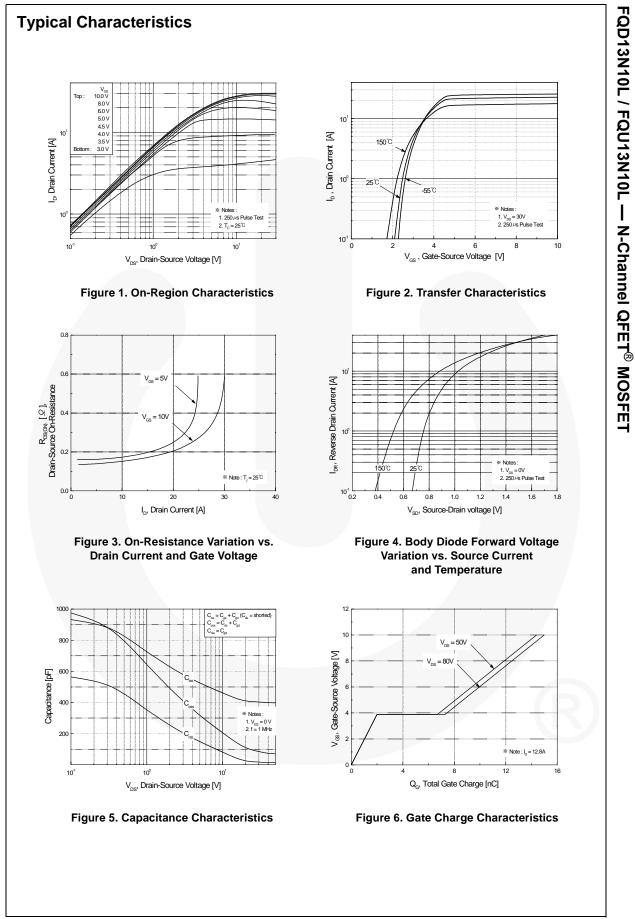
Thermal Characteristics

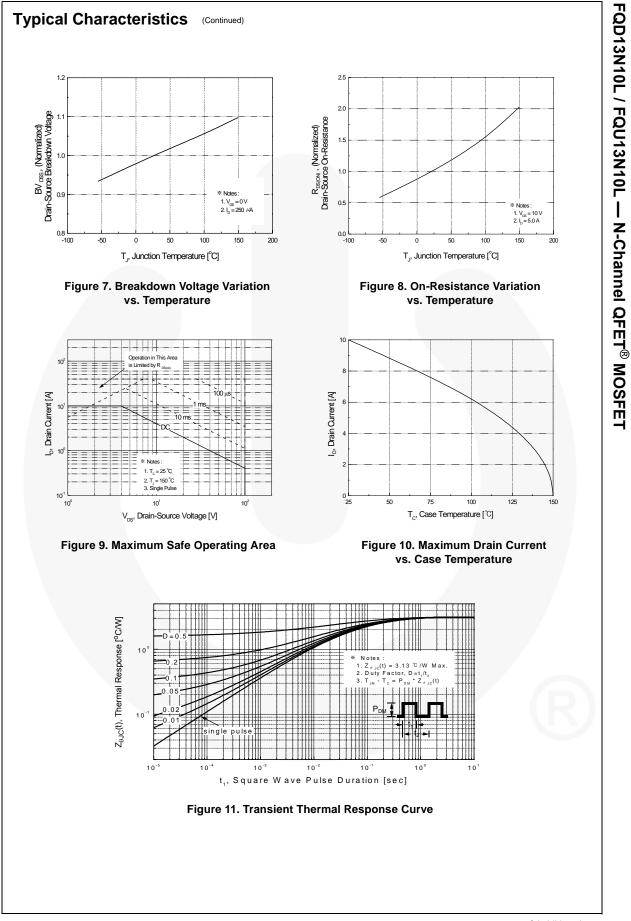
Symbol	Parameter	FQD13N10LTM / FQU13N10LTU	Unit	
$R_{\theta JC}$	Thermal Resistance, Junction to Case, Max.	3.13		
P	Thermal Resistance, Junction to Ambient (Minimum Pad of 2-oz Copper), Max.	110	°C/W	
$R_{ hetaJA}$	Thermal Resistance, Junction to Ambient (*1 in ² Pad of 2-oz Copper), Max.	50		

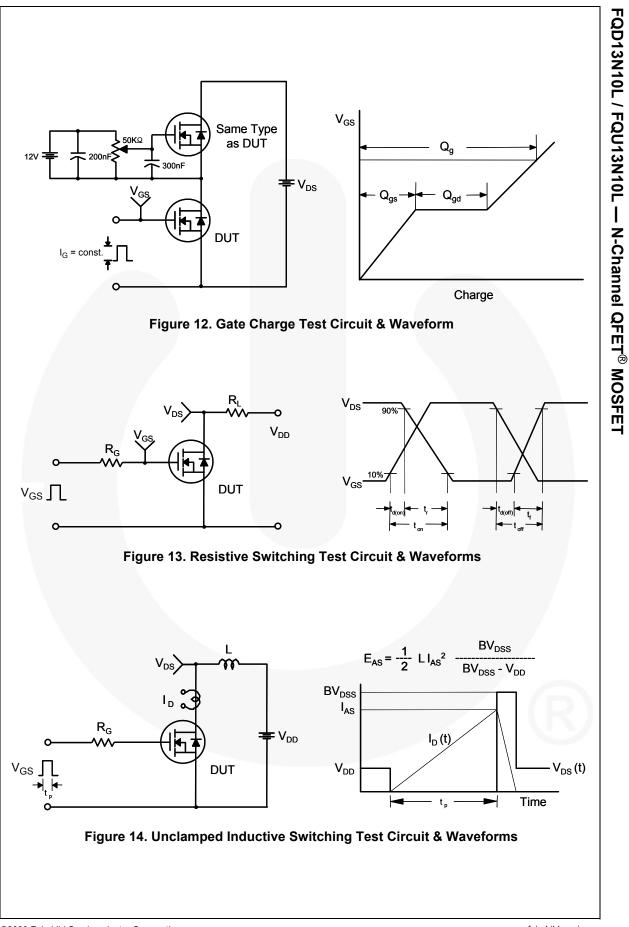
January 2014

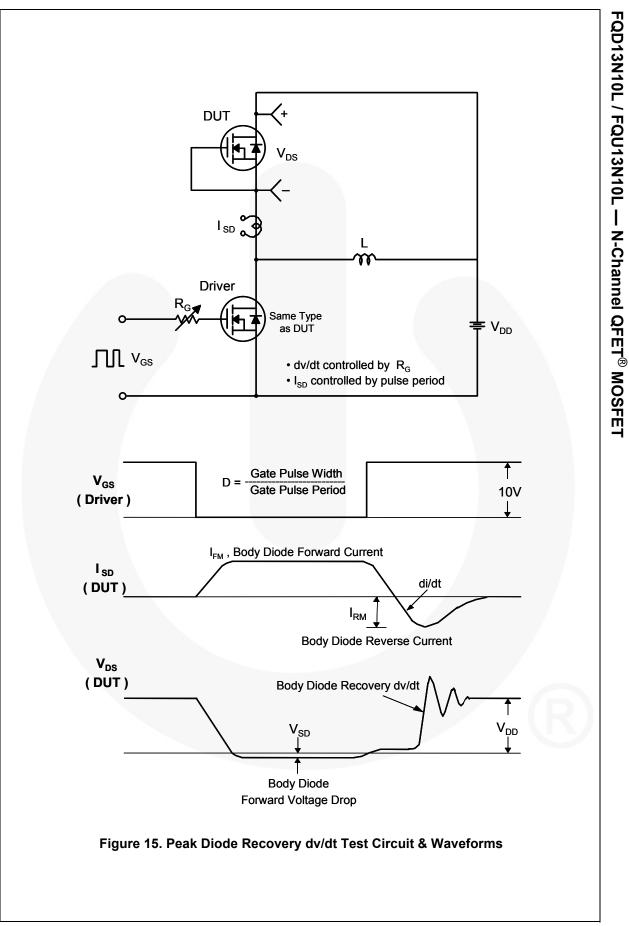
Part Number		Top Mark	Pack	kage	Packing Meth	nod Ree	Size	Tape W	idth	Quantity	
FQD13	3N10LTM	FQD13N10L	D-P	AK	Tape and Re	el 330	mm	16 mr	n	2500 units	
FQU13N10LTU FQU13N10L I-P.		AK Tube N/		/A	N/A		70 units				
lectri	cal Chai	racteristics	T _C = 25°0	C unless oth	nerwise noted.						
Symbol		Parameter			Test Condition	ns	Min.	Тур.	Max	. Unit	
)ff Cha	racteristi	ics									
V _{DSS}	Drain-Source Breakdown Voltage		V _{GS} = 0 V, I _D = 250 μA			100			V		
BV _{DSS}	Breakdown Voltage Temperature		$I_D = 250 \ \mu\text{A}$, Referenced to 25°C				0.09		V/°C		
ΔT_{J}	Coefficient		$V_{DS} = 100 \text{ V}, V_{GS} = 0 \text{ V}$			0.00					
SS	Zero Gate Voltage Drain Current Gate-Body Leakage Current, Forward		-	$100 \text{ V}, \text{ V}_{GS} = 0 \text{ V}$ 80 V, T _C = 125°C				1 10	μA μA		
SSSF			$V_{GS} = 20 \text{ V}, V_{DS} = 0 \text{ V}$				100	nA			
SSR		Leakage Current,			-20 V, V _{DS} = 0 V				-100		
				00							
	racteristi		_								
GS(th)		shold Voltage			$V_{GS}, I_{D} = 250 \mu A$	۱ <u>ــــــــــــــــــــــــــــــــــــ</u>	1.0		2.0	V	
DS(on)	Static Drai On-Resista			00	10 V, I _D = 5.0 A 5 V, I _D = 5.0 A			0.142 0.158	0.18 0.2	Ω	
FS		ransconductance	_		30 V, I _D = 5.0 A			8.7		S	
				- 03				0.1			
-	ic Charac							400	500	-	
iss	Input Capa		_		$25 \text{ V}, \text{ V}_{\text{GS}} = 0 \text{ V},$			400	520	pF	
oss	Output Ca			f = 1.0	MHz			95	125	pF	
rss	Reverse I	ransfer Capacitance	3					20	25	pF	
witchi	ng Chara	cteristics									
l(on)	Turn-On D	elay Time		V	50 V, I _D = 12.8 A			7.5	25	ns	
	Turn-On R	ise Time		$R_G = 2$	-	,		220	450	ns	
(off)	Turn-Off D	elay Time		NG = 2	0 12			22	55	ns	
	Turn-Off F	all Time				(Note 4)		72	150	ns	
g	Total Gate	Charge		V _{DS} =	80 V, I _D = 12.8 A			8.7	12	nC	
gs	Gate-Sour	ce Charge		V _{GS} =		,		2.0		nC	
gd	Gate-Drair	h Charge		00		(Note 4)	5.3		nC	
		ode Characteri				gs		1			
3		Continuous Drain-S							10	A	
SM		Pulsed Drain-Sourc							40	A	
SD		rce Diode Forward	Voltage		0 V, I _S = 10 A				1.5	V	
r		ecovery Time			0 V, I _S = 12.8 A,			75		ns	
) ^{rr}	Dovoroo D	ecovery Charge		I dl_/ dt	= 100 A/µs			0.17		μC	

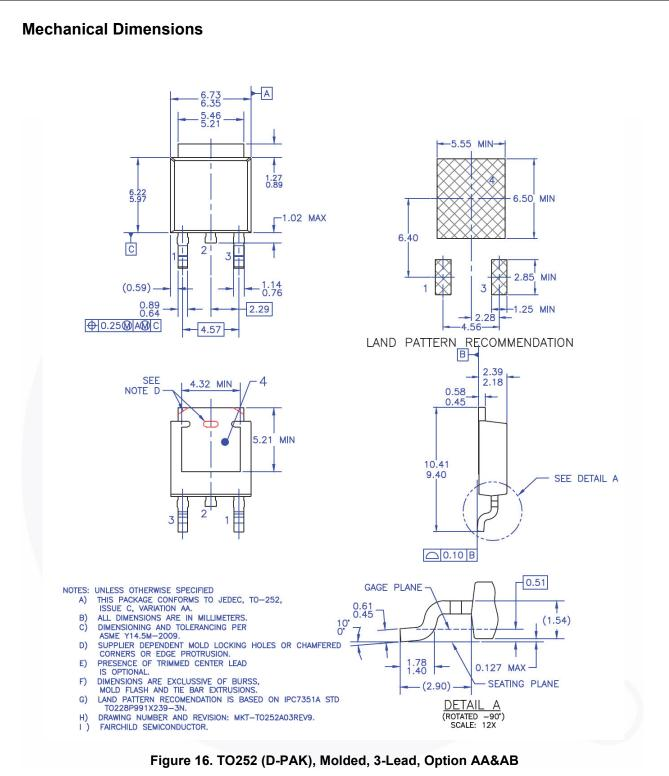
FQD13N10L / FQU13N10L — N-Channel QFET[®] MOSFET









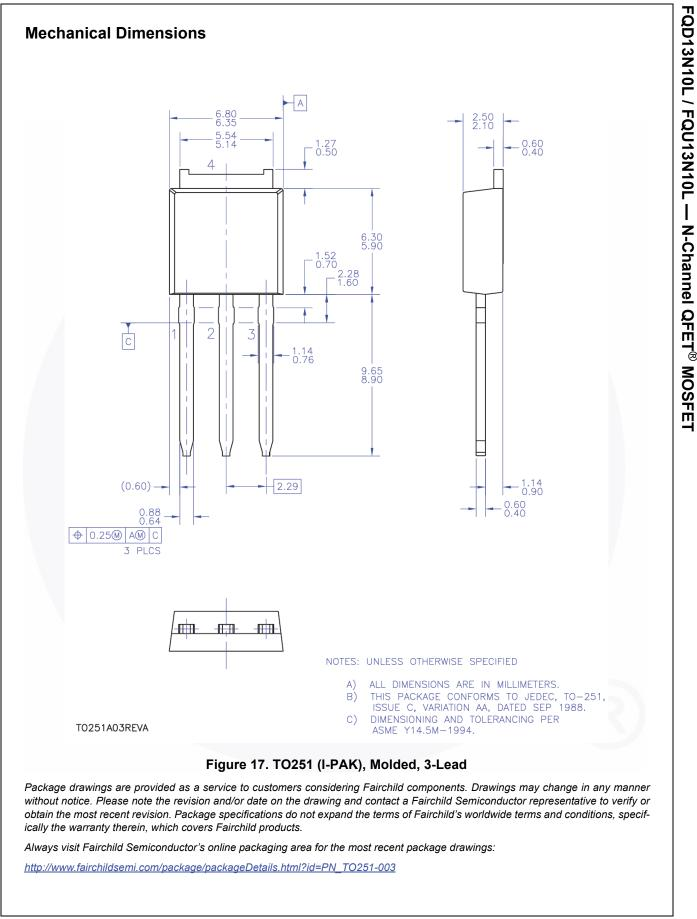


Package drawings are provided as a service to customers considering Fairchild components. Drawings may change in any manner without notice. Please note the revision and/or date on the drawing and contact a Fairchild Semiconductor representative to verify or obtain the most recent revision. Package specifications do not expand the terms of Fairchild's worldwide terms and conditions, specifically the warranty therein, which covers Fairchild products.

Always visit Fairchild Semiconductor's online packaging area for the most recent package drawings:

http://www.fairchildsemi.com/package/packageDetails.html?id=PN_TT252-003

FQD13N10L / FQU13N10L — N-Channel QFET[®] MOSFET





No Identification Needed

Obsolete

Full Production

Not In Production

Datasheet contains final specifications. Fairchild Semiconductor reserves the right to make changes at any time without notice to improve the design.

Datasheet contains specifications on a product that is discontinued by Fairchild

Semiconductor. The datasheet is for reference information only.

Rev. 166

ON Semiconductor and are trademarks of Semiconductor Components Industries, LLC dba ON Semiconductor or its subsidiaries in the United States and/or other countries. ON Semiconductor owns the rights to a number of patents, trademarks, copyrights, trade secrets, and other intellectual property. A listing of ON Semiconductor's product/patent coverage may be accessed at <u>www.onsemi.com/site/pdf/Patent-Marking.pdf</u>. ON Semiconductor reserves the right to make changes without further notice to any products herein. ON Semiconductor makes no warranty, representation or guarantee regarding the suitability of its products for any particular purpose, nor does ON Semiconductor assume any liability arising out of the application or use of any product or circuit, and specifically disclaims any and all liability, including without limitation special, consequential or incidental damages. Buyer is responsible for its products and applications using ON Semiconductor products, including compliance with all laws, regulations and safety requirements or standards, regardless of any support or applications information provided by ON Semiconductor. "Typical" parameters which may be provided in ON Semiconductor data sheets and/or specifications can and do vary in different applications and actual performance may vary over time. All operating parameters, including "Typicals" must be validated for each customer application by customer's technical experts. ON Semiconductor does not convey any license under its patent rights of others. ON Semiconductor products are not designed, intended, or authorized for use as a critical component in life support systems or any FDA Class 3 medical devices or medical devices with a same or similar classification in a foreign jurisdiction or any devices intended for implantation in the human body. Should Buyer purchase or use ON Semiconductor haves against all claims, costs, damages, and expenses, and reasonable attorney fees arising out of, directly ori indirectly, any claim of personal injury or death

PUBLICATION ORDERING INFORMATION

LITERATURE FULFILLMENT:

Literature Distribution Center for ON Semiconductor 19521 E. 32nd Pkwy, Aurora, Colorado 80011 USA Phone: 303-675-2175 or 800-344-3860 Toll Free USA/Canada Fax: 303-675-2176 or 800-344-3867 Toll Free USA/Canada Email: orderlit@onsemi.com N. American Technical Support: 800–282–9855 Toll Free USA/Canada Europe, Middle East and Africa Technical Support: Phone: 421 33 790 2910

Japan Customer Focus Center Phone: 81-3-5817-1050 ON Semiconductor Website: www.onsemi.com

Order Literature: http://www.onsemi.com/orderlit

For additional information, please contact your local Sales Representative

© Semiconductor Components Industries, LLC

Mouser Electronics

Authorized Distributor

Click to View Pricing, Inventory, Delivery & Lifecycle Information:

ON Semiconductor: <u>FQD13N10LTM</u>