

Fair-Rite Products Corp. PO Box J,One Commercial Row, Wallkill, NY 12589-0288 Phone: (888) 324-7748 www.fair-rite.com

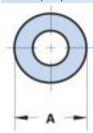
Fair-Rite Product's Catalog Part Data Sheet, 2643012702 Printed: 2010-11-09

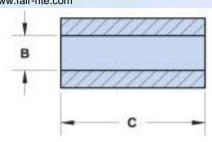














Part Number: 2643012702

Frequency Range: Broadband Frequencies 25-300 MHz (43 material)

Description: 43 SHIELD BEAD

Application: Suppression Components

Where Used: Board Component

Part Type: EMI Suppression Beads

**Mechanical Specifications** 

Weight: 1.300 (g)

### Part Type Information

Fair-Rite offers a broad selection of ferrite EMI suppression beads with guaranteed minimum impedance specifications.

- -Beads with a '1' as the last digit of the part number are not burnished. Parts that are burnished to break the sharp edges have a '2' as the last digit.
- -Upon request beads can be supplied with a Parylene coating. The last digit of the Parylene coated part is a '4'. The minimum coating thickness beads is 0.005 mm (.0002").
- -The column 'H (Oe)' gives for each bead the calculated dc bias field in oersted for 1 turn and 1 ampere direct current. The actual dc H field in the application is this value of 'H' times the actual NI (ampere-turn) product. For the effect of the dc bias on the impedance of the bead material, see figures 18-23 in the application note www.fair-rite.com/newfair/pdf/CUP%20Paper.pdf document for 'How to choose Ferrite Components for EMI Suppression.
- -Suppression beads are controlled for impedances only. The impedances listed are typical values. Minimum impedance values are specified for the + marked frequencies. The minimum guaranteed impedance is the listed typical impedance less 20%.
- -Single turn impedance tests for 73 and 43 material beads are performed on the 4193A Vector Impedance Analyzer. The 61 material beads are tested on the 4191A RF Impedance Analyzer. Beads are tested with the shortest practical wire length.
- -Preferred beads are the suggested choice for new designs. Samples are readily available and orders have typically shorter lead times than other beads. For any EMI suppression bead requirement not listed here, feel free to contact our customer service for availability and pricing.
- -The 'C' dimension, the bead length, can be modified to suit specific applications.
- -Our 'Shield Bead Kit' (part number 0199000019) contains a selection of these beads.
- -Explanation of Part Numbers: Digits 1&2 = product class, 3&4 = material grade and last digit 1= not burnished, 2 = burnished and 4 = Parylene coated.



Fair-Rite Products Corp. PO Box J,One Commercial Row, Wallkill, NY 12589-0288 Phone: (888) 324-7748 www.fair-rite.com

Fair-Rite Product's Catalog Part Data Sheet, 2643012702 Printed: 2010-11-09









## **Mechanical Specifications**

Dim	mm	mm	nominal	inch
		tol	inch	misc.
Α	9.65	±0.25	0.380	
В	6.35	±0.15	0.250	-
С	7.35	±0.25	0.290	-
D	-	-	-	-
Е	ı	ı	-	-
F	ı	ı	-	-
G	ı	ı	-	-
Н			-	-
J			-	-
K	-	-	-	-

## **Electrical Specifications**

Typical Impedance (Ω)		
10 MHz	15	
25 MHz+	24	
100 MHz+	38	
250 MHz	55	

Electrical Properties		
H(Oe)	.51	

### **Land Patterns**

V	W	Χ	Υ	Z
-	-			

### Winding Information

Turns	Wire	1st Wire	2nd Wire
Tested	Size	Length	Length
-	-	-	-

### **Reel Information**

Tape Width	Pitch	Parts 7 "	Parts 13 "	Parts 14 "
mm	mm	Reel	Reel	Reel
-	-	-	-	-

## Package Size

Pkg Size
-
(-)

### Connector Plate

# Holes	# Rows
-	-

#### Legend

+ Test frequency

Preferred parts, the suggested choice for new designs, have shorter lead times and are more readily available.

The column H(Oe) gives for each bead the calculated dc bias field in oersted for 1 turn and 1 ampere direct current. The actual dc H field in the application is this value of H times the actual NI (ampere-turn) product. For the effect of the dc bias on the impedance of the bead material, see figures 18-23 in the application note How to choose Ferrite Components for EMI Suppression.

A ½ turn is defined as a single pass through a hole.

∠I/A - Core Constant

A<sub>e</sub>: Effective Cross-Sectional Area

 $A_{I}$  - Inductance Factor  $\left(\frac{L}{N^{2}}\right)$ 

I  $_{\rm e}$ : Effective Path Length

Ve: Effective Core Volume

NI - Value of dc Ampere-turns

N/AWG - Number of Turns/Wire Size for Test Coil



Fair-Rite Product's Catalog Part Data Sheet, 2643012702 Printed: 2010-11-09









# **Ferrite Material Constants**

0.25 cal/g/°C Specific Heat ..... Thermal Conductivity ..... 10x10<sup>-3</sup> cal/sec/cm/°C Coefficient of Linear Expansion ..... 8 - 10x10-6/°C Tensile Strength ..... 4.9 kgf/mm<sup>2</sup> Compressive Strength ..... 42 kgf/mm<sup>2</sup> 15x103 kgf/mm2 Young's Modulus ..... Hardness (Knoop)..... 650 Specific Gravity .....  $\approx 4.7 \text{ g/cm}^3$ The above quoted properties are typical for Fair-Rite MnZn and NiZn ferrites.

See next page for further material specifications.



Fair-Rite Products Corp. PO Box J,One Commercial Row, Wallkill, NY 12589-0288 Phone: (888) 324-7748 www.fair-rite.com

This NiZn is our most popular ferrite for suppression of conducted EMI from 20 MHz to 250 MHz. This material is also used for inductive applications such as high frequency common-mode chokes.

EMI suppression beads, beads on leads, SM beads, multi-aperture cores, round cable EMI suppression cores, round cable snap-its, flat cable EMI suppression cores, flat cable snap-its, miscellaneous suppression cores, bobbins, and toroids are all available in 43 material.

Fair-Rite Product's Catalog Part Data Sheet, 2643012702

Printed: 2010-11-09





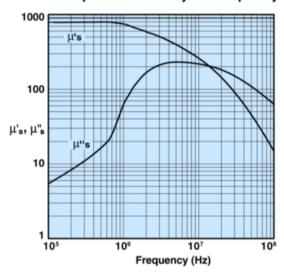




#### 43 Material Characteristics:

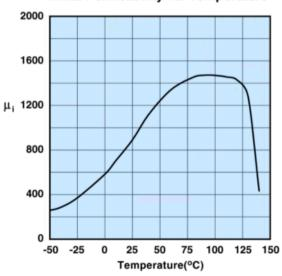
Property	Unit	Symbol	Value
Initial Permeability  ® B < 10 gauss		$\mu_{i}$	800
Flux Density	gauss	В	2900
@ Field Strength	oersted	н	10
Residual Flux Density	gauss	B <sub>r</sub>	1300
Coercive Force	oersted	H <sub>e</sub>	0.45
Loss Factor	10-6	tan δ/μ;	250
@ Frequency	MHz		1.0
Temperature Coefficient of Initial Permeability (20 -70°C)	%/°C		1.25
Curie Temperature	°C	T <sub>c</sub>	>130
Resistivity	Ωcm	ρ	1x10 <sup>5</sup>

#### Complex Permeability vs. Frequency



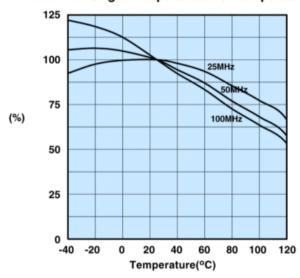
Measured on a 17/10/6mm toroid using the HP 4284A and the HP 4291A.

#### Initial Permeability vs. Temperature



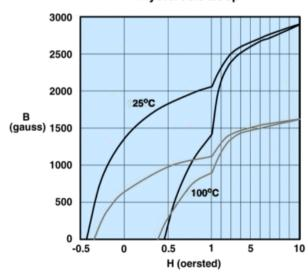
Measured on a 17/10/6mm toroid at 100kHz.

#### Percent of Original Impedance vs. Temperature



Measured on a 2643000301 using the HP4291A.

#### Hysteresis Loop



Measured on a 17/10/6mm toroid at 10kHz.



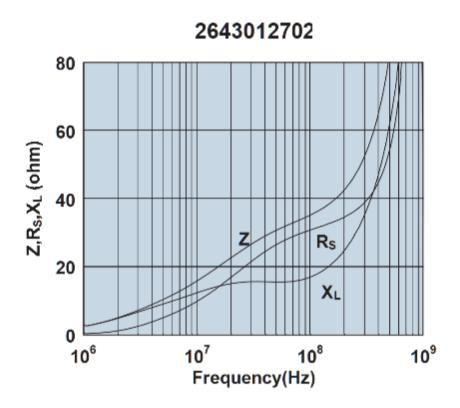
Fair-Rite Product's Catalog Part Data Sheet, 2643012702 Printed: 2010-11-09











Impedance, reactance, and resistance vs. frequency.